NOTICE OF PUBLIC MEETING



LAFOURCHE PARISH COMMUNICATIONS DISTRICT

Date: November 4, 2021 Time: 1:00 p.m. Location: L.P.C.D. PSAP / Conference Room 111 Dunkleman Dr. Raceland, LA 70394

BOARD MEETING AGENDA

- 1.) Meeting called to order by Chairman Boudreaux
- 2.) Pledge of Allegiance to the Flag
- 3.) Roll call by Valerie Adams
- 4.) Comments from the Public
- 5.) Minutes January 7, 2021 Board Meeting
- 6.) Secretary/Treasurer Report
 - a.) September-November Financial Reports
 - b.) Proposed 2021 Amended Budget
 - c.) Proposed 2022 Budget
- 7.) Building Report
- 8.) New Business
- 9.) Old Business
- 10.) Chairman's Report
- 11.) Administrator's Report
 - a.) Intrado upgrade
 - b.) January-October 2021 PSAP Reports
 - c.) Street Resolution 2021-11-01
- 12.) Comments from Board Members
- 13.) Adjourn



Lafourche Parish Communications District

P.O. Box 1157, Raceland, LA 70394 Phone (985) 537-3580 Fax (985) 537-6906

Lafourche Parish Communications District 2021 Meeting Dates <u>Meeting Time: 1:00 PM</u> Location: Lafourche Parish Communications District 111 Dunkleman Drive Raceland, LA 70394

Thursday, January 7, 2021 Canceled Thursday, April 1, 2021 Rescheduled June 3, 2021 Canceled, Thursday, July 1, 2021 Canceled, Thursday, October 7, 2021 Rescheduled November 4, 2021 Thursday, December 2, 2021

LAFOURCHE PARISH COMMUNICATIONS DISTRICT

4 year term

7 - Member Board RS 33:9103 created Act 1029 / 1999 Legislative Session Ordinances: 1484,1519,1523,1541,1880,1896, and 1904

BOARD MEMBERS	DATE APPOINTED	TERM EXPIRES
Sec./ Treas. Deborah G. Gautreaux South Lafourche 129 West 33 rd St.	10/26/04	10/26/08
Larose, LA 70373	re-appt 10/14/08 t 11/13/2012 11/12/2	10/13/2012
637-1664 or 291-1664 cell	re-appt 1/10/2017	1/9/2021
e-mail: <u>lad1@viscom.net</u> Administrator Lafourche Ambulance Distri	re-appt: 2/9/2021	2/2/2025
Chairman Christopher "Chris" Boudreaux	1/13/05 (replacement)	1/13/09
743 Highway 20 Thibodaux, LA 70301	re-appt 9/23/08	Lafourche Parish Council 9/23/2012
633-2147 hm 537-7603, 532-8174 wk, 63	7-5195 cell	0/22/2016
e-mail: <u>chrisb@lafourchegov.org</u> Lafourche Parish Council EOC Director	re-appt 9/24/2012 re-appt 9/26/2017	9/23/2016 9/27/2021
	Re-appt 8/24/2021	8/23/2021
George Ledet Jr 406 West Third St, Suite 103, Thibodaux	7/13/2021	7/12/2025
985-209-4234 Email:george@georgeledetlaw.com		North Lafourche
Jacques Thibodaux 310 West 2 nd St	9/22/2020	9/22/2024 City of Thibodaux
Thibodaux, LA 70301		City of Thiobaddax
504-915-3120 cell 985-532-5576 Wk e-mail: jacquest@ci.thibodaux.la.us		
Vice Chairman Reggie Pitre	9/11/2012	9/10/2016
125 Legion Lane Golden Meadow, LA 70357	re-appt 12/13/2016 re appt: 2/9/2021	12/12/2020 2/8/2021
985-688-5740 cell	10 uppt. 2/7/2021	Town of Golden Meadow
e-mail: townmarshalgm1@gmail.com Town of Golden Meadow		
Eric Benoit		
310 Seventh Street	April 24, 2012	April 23, 2016
Lockport, LA 70374 wk 532-8174 cell 985-709-1900	re-appt April 12, 2016 re-appt May 12, 2020	April 11, 2020 May, 11, 2024
e-mail: <u>ericb@lafourchegov.org</u> Employed Lafourche Parish Council		Central Lafourche
Zina Sampey	9/12/17	9/11/2021
720 Seventh St		Town of Lockport
Lockport, LA 70374 Wk: 985-53-5576 cell 985-855-8519		
e-mail: <u>zina@larisinsurance.com</u>		

11:36 AM

11/02/21

Cash Basis

Lafourche Parish Communications District Profit & Loss Budget vs. Actual January through December 2021

	Jan - Dec 21	Budget	\$ Over Budget	% of Budget
Income				
Interest Earnings	98.18	1,300.00	-1,201.82	7.6%
Miscellaneous Income	67,756.22	0.00	67,756.22	100.0%
Service Charge - Wireless	878,239.55	910,000.00	-31,760.45	96.5%
Service Charge - Wireline	365,409.41	445,000.00	-79,590.59	82.1%
Service Charge Prepaid Wireless	241,141.25	230,000.00	11,141.25	104.8%
Service Charse - Wireline	21.00	0.00	21.00	100.0%
Total Income	1,552,665.61	1,586,300.00	-33,634.39	97.9%
Expense				
Accounting/Auditing Fees	11,100.00	13,000.00	-1,900.00	85.4%
Advertising	209.34	1,000.00	-790.66	20.9%
Bond Debt Interest	19,770.00	20,095.00	-325.00	98.4%
Bond Debt Principal	225,000.00	215,000.00	10,000.00	104.7%
Building expenditures	58,241.00	120,000.00	-61,759.00	48.5%
Building expense/Rental	541.00	0.00	541.00	100.0%
Capital expenditures	48,393.57	182,345.50	-133,951.93	26.5%
Employee Uniforms	0.00	1,000.00	-1,000.00	0.0%
Equipment maintenance	104,545.83	40,000.00	64,545.83	261.4%
Gas/Mile/Auto Maintenance	0.00	2,500.00	-2,500.00	0.0%
Health insurance	120.720.24	155,000.00	-34,279.76	77.9%
Legal	0.00	500.00	-500.00	0.0%
Liability Insurance	39,273.90	73,000.00	-33,726.10	53.8%
Maintenance Contracts	108,965,21	80,000.00	28,965.21	136.2%
Mapping	14.568.96	20.000.00	-5.431.04	72.8%
Medical Expense	0.00	1.000.00	-1,000.00	0.0%
Memberships/dues/subscriptions	0.00	3.000.00	-3.000.00	0.0%
Miscellaneous	1.471.30	500.00	971.30	294.3%
Oper/Clean supply	11,872.26	11,500.00	372.26	103.2%
Payroll Expenses	529,989,55	690,000.00	-160,010.45	76.8%
Postage and Freight	467.00	500.00	-33.00	93,4%
Professional Fees	3.173.62	4.000.00	-826.38	79.3%
Public Education	294.72	1,000.00	-705.28	29.5%
Reconciliation Discrepancies	0.65	0.00	0.65	100.0%
Rental Equipment	1.484.90	2,000.00	-515.10	74.2%
Telephone Service Charge	362,802.14	233,500.00	129,302.14	155.4%
Travel and training	16,114.77	15,000.00	1,114.77	107.4%
Wireless Phase I	20,458.35	30,000.00	-9,541.65	68.2%
Total Expense	1,699,458.31	1,915,440.50	-215,982.19	88.7%
	-146,792.70	-329,140.50	182,347.80	44.6%

11/02/21

Lafourche Parish Communications District Deposit Detail June through October 2020

Туре	Num	Date	Name	Account	Amount
Deposit		06/15/2020		Capital One Invest	4,542.87
			Eatel Advanced Tel	Service Charge - Wi	-4,511.69
			Interface Security S	Service Charge - Wi	-24.25
			TEC of Jackson	Service Charge - Wi	-6.93
FOTAL					-4,542.87
General Journal	AJE 9	06/15/2020	Just Do It	Operating Capital	640.00
				Building expenditures	-640.00
TOTAL				_	-640.00
Deposit		06/23/2020		Capital One Invest	14,179.13
			Bell South	Service Charge - Wi	-8,812.38
			Affiliate Technology	Service Charge - Wi	-3.50
			Altaworx LLC	Service Charge - Wi	-187.11
			AT&T	Service Charge - Wi	-1,701.31
			bandwidth.com Inc	Service Charge - Wi	-395.01
			Comcast Phone of L	Service Charge - Wi	-754.63
			Dialpad, Inc	Service Charge - Wi	-38.12
			Gage Telephone	Service Charge - Wi	-437.50
			Google Voice Inc	Service Charge - Wi	-28.00
			Hunt Telecommunic	Service Charge - Wi	-406.00
			In-Telecom Consulti	Service Charge - Wi	-311.85
			jive Communications	Service Charge - Wi	-13.75
			Level 3 Communicat	Service Charge - Wi	-304.50
			MCImetro Accesss	Service Charge - Wi	-41.58
			Mitel Cloud Service	Service Charge - Wi	-10.39
			NEC Cloud Commu	Service Charge - Wi	-409.50
			Nextiva, Inc	Service Charge - Wi	-248.50
			ooma	Service Charge - Wi	-75.50

TOTAL

-14,179.13

11/02/21

Туре	Num	Date	Name	Account	Amount
Deposit		06/23/2020		Capital One Invest	9,753.07
			SIP. US LLC	Service Charge - Wi	-3.46
			Spectrum Advanced	Service Charge - Wi	-9.446.58
			spectrotel	Service Charge - Wi	-6.93
			Sprint Communicati	Service Charge - Wi	-30.94
			wholesale Carrier S	Service Charge - Wi	-8.75
			8x8, Inc	Service Charge - Wi	-256.41
TOTAL					-9,753.07
Deposit		06/23/2020		Capital One Invest	67,794.70
			Acadiana Cellular G	Service Charge - Wi	-470.25
			Best Buy Health Ince	Service Charge - Wi	-208.75
			Cause Based Com	Service Charge - Wi	-6.25
			Celico Partnership	Service Charge - Wi	-20.751.64
			Comcast Phone of L	Service Charge - Wi	-111.37
			Houma Thibodaux C	Service Charge - Wi	-41,596,05
			Hughes Network Sy	Service Charge - Wi	-18.32
			. ,		-10.32 -2.48
			italk Mobile	Service Charge - Wi	
			Lafayette MSA LP (Service Charge - Wi	-247.50
			Locus Telecommuni	Service Charge - Wi	-21.25
			Louisiana RSA No 7	Service Charge - Wi	-157.16
			Louisiana RSA No 8	Service Charge - Wi	-249.97
			TING Inc	Service Charge - Wi	-8.75
			New Cingular Wirele	Service Charge - Wi	-2,932.69
			spectrum Mobile	Service Charge - Wi	-1,012.27
TOTAL					-67,794.70
Deposit		06/30/2020		Capital One Bond	0.98
				Interest Earnings	-0.98
TOTAL				_	-0.98
Deposit		06/30/2020		Capital One Invest	5.26
				Internet Formines	F 00
				Interest Earnings	-5.26

11/02/21

Туре	Num	Date	Name	Account	Amount
Deposit		06/30/2020		Cash-Payroll xxxx1	0.50
				Interest Earnings	-0.50
TOTAL				· -	-0.50
Deposit		06/30/2020		Operating Capital	2.76
				Interest Earnings	-2.76
TOTAL				-	-2.76
Deposit		06/30/2020		Iberia Bank Debt S	23.94
				Interest Earnings	-23.94
TOTAL				· .	-23.94
Deposit		07/10/2020		Capital One Invest	59,746.04
			Louisiana Dept. of R	Service Charge Pre	-59,746.04
TOTAL				-	-59,746.04
Deposit		07/10/2020		Capital One Invest	5,630.00
			Eatel Advanced Tel, Interface Security S Reserve Telecomm Globalstar USA LLC italk Mobile republic wireless	Service Charge - Wi Service Charge - Wi	-4,674.54 -17.32 -17.57 -8.66 -2.44 -11.25
TOTAL					-5,630.00
Deposit		07/16/2020		Capital One Invest	657.9
			Gabb Wireless NEC Cloud Commu Altaworx LLC In-Telecom Consulti	Service Charge - Wi Service Charge - Wi Service Charge - Wi Service Charge - Wi	-6.24 -31.5(-187.1 -318.7(

11/02/21

Туре	Num	Date	Name	Account	Amount
			MetTel of Louisiana SIP. US LLC	Service Charge - Wi Service Charge - Wi	-110.88 -3.46
TOTAL					-657.97
Deposit		07/20/2020		Capital One Invest	45,067.61
			Bell South	Service Charge - Wi	-8,637.10
			Comcast Phone of L	Service Charge - Wi	-115.09
			Lafavette MSA LP (Service Charge - Wi	-243.79
			Louisiana RSA No 7	Service Charge - Wi	-189.34
			Louisiana RSA No 8	Service Charge - Wi	-309.37
			New Cingular Wirele	Service Charge - Wi	-3,378.37
			spectrum Mobile	Service Charge - Wi	-1,004.85
			Sprint Communicati	Service Charge - Wi	-15,638,29
			Sprint Spectrum dba	Service Charge - Wi	-1,236.26
			T-Mobile Central LLC	Service Charge - Wi	-2,366.10
			T Mobile West Corp	Service Charge - Wi	-143.55
			bandwidth.com Inc	Service Charge - Wi	-356.89
			Comcast Phone of L	Service Charge - Wi	-748.69
			Cox Communications	Service Charge - Wi	-120.04
			Granite Telecommu	Service Charge - Wi	-977.13
			MCImetro Accesss	Service Charge - Wi	-38.11
			Spectrum Advanced	Service Charge - Wi	-9,564.64
				-	
TOTAL					-45,067.61
TOTAL Deposit		07/20/2020		Capital One Invest	-45,067.61 23,110.17
		07/20/2020	NENA	Capital One Invest Miscellaneous	23,110.17
		07/20/2020	NENA Best Buy Health Ince		23,110.17 -549.00 -283.75
		07/20/2020		Miscellaneous Service Charge - Wi Service Charge - Wi	23,110.17 -549.00 -283.75
		07/20/2020	Best Buy Health Ince	Miscellaneous Service Charge - Wi	23,110.17 -549.00 -283.75 -20,822.17
		07/20/2020	Best Buy Health Ince Cellco Partnership	Miscellaneous Service Charge - Wi Service Charge - Wi	23,110.17 -549.00 -283.75 -20,822.17 -2.50
		07/20/2020	Best Buy Health Ince Cellco Partnership Cause Based Com	Miscellaneous Service Charge - Wi Service Charge - Wi Service Charge - Wi	23,110.17 -549.00 -283.75 -20,822.17 -2.50 -14.00
		07/20/2020	Best Buy Health Ince Cellco Partnership Cause Based Com Hughes Network Sy	Miscellaneous Service Charge - Wi Service Charge - Wi Service Charge - Wi Service Charge - Wi	23,110.17 -549.00 -283.75 -20,822.17 -2.50 -14.00 -21.25
		07/20/2020	Best Buy Health Ince Cellco Partnership Cause Based Com Hughes Network Sy Locus Telecommuni	Miscellaneous Service Charge - Wi Service Charge - Wi Service Charge - Wi Service Charge - Wi Service Charge - Wi	23,110.17 -549.00 -283.75 -20,822.17 -2.50 -14.00 -21.25 -11.25
		07/20/2020	Best Buy Health Ince Cellco Partnership Cause Based Com Hughes Network Sy Locus Telecommuni republic wireless	Miscellaneous Service Charge - Wi Service Charge - Wi Service Charge - Wi Service Charge - Wi Service Charge - Wi	
		07/20/2020	Best Buy Health Ince Cellco Partnership Cause Based Com Hughes Network Sy Locus Telecommuni republic wireless TING Inc	Miscellaneous Service Charge - Wi Service Charge - Wi	23,110.17 -549.00 -283.75 -20,822.17 -2.50 -14.00 -21.25 -11.25 -8.75 -7.00
		07/20/2020	Best Buy Health Ince Cellco Partnership Cause Based Com Hughes Network Sy Locus Telecommuni republic wireless TING Inc Affiliate Technology	Miscellaneous Service Charge - Wi Service Charge - Wi	23,110.17 -549.00 -283.75 -20,822.17 -2.50 -14.00 -21.25 -11.25 -8.75 -7.00
		07/20/2020	Best Buy Health Ince Celico Partnership Cause Based Com Hughes Network Sy Locus Telecommuni republic wireless TING Inc Affiliate Technology Google Voice Inc Hunt Telecommunic	Miscellaneous Service Charge - Wi Service Charge - Wi	23,110.17 -549.00 -283.75 -20,822.17 -2.50 -14.00 -21.25 -11.25 -8.75 -7.00 -45.50
		07/20/2020	Best Buy Health Ince Cellco Partnership Cause Based Com Hughes Network Sy Locus Telecommuni republic wireless TING Inc Affiliate Technology Google Voice Inc Hunt Telecommunic Gage Telephone	Miscellaneous Service Charge - Wi Service Charge - Wi	23,110.17 -549.00 -283.75 -20,822.17 -2.50 -14.00 -21.25 -11.25 -8.75 -7.00 -45.50 -388.50 -437.50
		07/20/2020	Best Buy Health Ince Cellco Partnership Cause Based Com Hughes Network Sy Locus Telecommuni republic wireless TING Inc Affiliate Technology Google Voice Inc Hunt Telecommunic Gage Telephone icommerce services	Miscellaneous Service Charge - Wi Service Charge - Wi	23,110.17 -549.00 -283.75 -20,822.17 -2.50 -14.00 -21.25 -11.25 -8.75 -7.00 -45.50 -388.50 -437.50 -3.50
		07/20/2020	Best Buy Health Ince Cellco Partnership Cause Based Com Hughes Network Sy Locus Telecommuni republic wireless TING Inc Affiliate Technology Google Voice Inc Hunt Telecommunic Gage Telephone	Miscellaneous Service Charge - Wi Service Charge - Wi	23,110.17 -549.00 -283.75 -20,822.17 -2.50 -14.00 -21.25 -11.25 -8.75 -7.00 -45.50 -388.50

11/02/21

Туре	Num	Date	Name	Account	Amount
			Nextiva, Inc Telecom Evolutions	Service Charge - Wi Service Charge - Wi	-301.00 -3.75
TOTAL					-23,110.17
Deposit		07/20/2020		Capital One Invest	57,686.96
			Houma Thibodaux C	Service Charge - Wi	-53,322.64
			Level 3 Communicat	Service Charge - Wi	-304.50
			AT&T	Service Charge - Wi	-1,812.19
			fusion Cloud Services	Service Charge - Wi	-790.02
			Mitel Cloud Service	Service Charge - Wi	-10.39
			Sprint Communicati	Service Charge - Wi	-30.94
			wholesale Carrier S	Service Charge - Wi	-12.50
			8x8, Inc	Service Charge - Wi	-183.64
			Vonage America	Service Charge - Wi	-714.00
			Acadiana Cellular G	Service Charge - Wi	-506.14
TOTAL					-57,686.96
General Journal	AJE 9	07/22/2020	Computer Sales &	Operating Capital	255.25
				Equipment maintena	-255.25
TOTAL					-255.25
Deposit		07/31/2020		Capital One Bond	1.02
				Interest Earnings	-1.02
TOTAL					-1.02
Deposit		07/31/2020		Capital One Invest	4.88
				Interest Earnings	-4.88
TOTAL					-4.88
Deposit		07/31/2020		Cash-Payroll xxxx1	0.64
				Interest Earnings	-0.64

11/02/21

Туре	Num	Date	Name	Account	Amount
Deposit		07/31/2020		Operating Capital	1.55
				Interest Earnings	-1.55
TOTAL				-	-1.55
Deposit		07/31/2020		Capital One Invest	1,589.17
			NENA	Miscellaneous Income	-549.00
			Gabb Wireless	Service Charge - Wi	-1.24
			Dialpad, Inc	Service Charge - Wi	-249.48
			MCImetro Accesss	Service Charge - Wi	-150.97
			ooma	Service Charge - Wi	-71.75
			spectrotel	Service Charge - Wi	-6.93
			Vonage America	Service Charge - Wi	-502.42 -45.00
			ymax Communicatio Gabb Wireless	Service Charge - Wi Service Charge - Wi	-45.00 -1.24
			Globalstar USA LLC	Service Charge - Wi	-1.24 -11.14
			Gibbalstar USA LLC	Service Charge - Wi	-11.14
TOTAL					-1,589.17
Deposit		07/31/2020		lberia Bank Debt S	24.31
				Interest Earnings	-24.31
TOTAL					-24.31
Deposit		07/31/2020		Capital One Invest	4,809.67
			Eatel Advanced Tel	Service Charge - Wi	-4,792.35
			Dialpad, Inc	Service Charge - Wi	-4,792.35 -17.32
			Dialpad, Inc	Service Charge - Wi	-17.52
TOTAL					-4,809.67
General Journal	AJE 9	07/31/2020		Capital One Invest	0.60
				Reconciliation Discr	-0.60
TOTAL				-	-0.60

11/02/21

Туре	Num Da	te Name	Account	Amount
Deposit	08/20/2	020	Capital One Invest	1,958.6
		Altaworx LLC	Service Charge - Wi	-187.1
		Hughes Network Sy	Service Charge - Wi	-13.3
		Hunt Telecommunic	Service Charge - Wi	-388.5
		italk Mobile	Service Charge - Wi	-2.4
		In-Telecom Consulti	Service Charge - Wi	-315.3
		Gage Telephone	Service Charge - Wi	-437.5
		Google Voice Inc	Service Charge - Wi	-52.5
		jive Communications	Service Charge - Wi	-13.7
		NEC Cloud Commu	Service Charge - Wi	-31.5
		Nextiva, Inc	Service Charge - Wi	-297.5
		SIP. US LLC	Service Charge - Wi	-3.4
		spectrotel	Service Charge - Wi	-6.9
		wholesale Carrier S	Service Charge - Wi	-20.0
		Cause Based Com	Service Charge - Wi	-3.7
		Best Buy Health Ince	Service Charge - Wi	-173.7
		republic wireless	Service Charge - Wi	-11.2
TOTAL				-1,958.6
Deposit	08/25/2	020	Capital One Invest	21,823.3
		Bell South	Service Charge - Wi	-8,858.8
		AT&T	Service Charge - Wi	-1,701.3
		Affiliate Technology	Service Charge - Wi	-3.5
		bandwidth.com Inc	Service Charge - Wi	-391.5
		Comcast Phone of L	Service Charge - Wi	-750.1
		icommerce services	Service Charge - Wi	-3.6
		Level 3 Communicat	Service Charge - Wi	-311.8
		Mitel Cloud Service	Service Charge - Wi	-10.3
		Spectrum Advanced	Service Charge - Wi	-9,550.2
		Sprint Communicati	Service Charge - Wi	-30.9
		8x8, Inc	Service Charge - Wi	-211.3
TOTAL				-21,823.3
_	08/25/	020	Capital One Invest	54,028.0
Deposit				
Deposit		Acadiana Cellular G	Service Charge - Wi	
Deposit		Acadiana Cellular G Comcast Phone of L	Service Charge - Wi Service Charge - Wi	
Deposit				-120.0 -21.2
Deposit		Comcast Phone of L	Service Charge - Wi	-120.0 -21.2
Deposit		Comcast Phone of L Locus Telecommuni	Service Charge - Wi Service Charge - Wi Service Charge - Wi Service Charge - Wi	-120.0 -21.2 -6.1 -48,276.5
Deposit		Comcast Phone of L Locus Telecommuni Gabb Wireless	Service Charge - Wi Service Charge - Wi Service Charge - Wi	-501.1 -120.0 -21.2 -6.1 -48,276.5 -251.2 -185.6

11/02/21

Lafourche Parish Communications District Deposit Detail June through October 2020

1

Туре	Num Date	Name	Account	Amount
		Louisiana RSA No 8	Service Charge - Wi	-299.4
		New Cingular Wirele	Service Charge - Wi	-3,269.9
		spectrum Mobile	Service Charge - Wi	-1,086.5
		TING Inc	Service Charge - Wi	-10.0
TOTAL				-54,028.00
Deposit	08/25/202	0	Capital One Invest	21,058.5
		Cellco Partnership	Service Charge - Wi	-20,948.4
		MCImetro Accesss	Service Charge - Wi	-34.6
		ooma	Service Charge - Wi	-75.5
TOTAL				-21,058.5
Deposit	08/27/202	0	Capital One Invest	28,539.5
		Lateico	Service Charge - Wi	-28,528.4
		Globalstar USA LLC	Service Charge - Wi	-11.1
TOTAL				-28,539.5
Deposit	08/31/202	0	Capital One Bond	1.9
			Interest Earnings	-1.9
TOTAL			-	-1.9
Deposit	08/31/202	0	Capital One Invest	4.8
			Interest Earnings	-4.8
TOTAL			-	-4.8
Deposit	08/31/202	0	Cash-Payroll xxxx1	0.4
			Interest Earnings	-0.4

11/02/21

Туре	Num Date	Name	Account	Amount
Deposit	08/31/2020		Operating Capital	2.20
			Interest Earnings	-2.20
TOTAL				-2.20
Deposit	08/31/2020		lberia Bank Debt S	16.15
			Interest Earnings	-16.15
TOTAL			-	-16.15
Deposit	09/01/2020		Capital One Invest	13,629.82
		Bell South	Service Charge - Wi	-8,853.32
		Affiliate Technology	Service Charge - Wi	-7.00
		Altaworx LLC	Service Charge - Wi	-187.11
		AT&T	Service Charge - Wi	-1,812.19
		bandwidth.com Inc	Service Charge - Wi	-419.26
		Comcast Phone of L	Service Charge - Wi	-746.71
		Dialpad, Inc	Service Charge - Wi	-10.40
		Gage Telephone	Service Charge - Wi	-437.50
		Google Voice Inc	Service Charge - Wi	-52.50
		Hunt Telecommunic	Service Charge - Wi	-380.75
		icommerce services	Service Charge - Wi	-3.50
		italk Mobile	Service Charge - Wi	-2.48
		jive Communications	Service Charge - Wi	-13.75
		Level 3 Communicat Mitel Cloud Service	Service Charge - Wi Service Charge - Wi	-311.50 -10.39
		Nextiva, Inc	Service Charge - Wi	-10.39 -378.00
		SIP. US LLC	Service Charge - Wi	-378.00
TOTAL				-13,629.82
Deposit	09/02/2020		Operating Capital	5,016.33
		Valerie Adams	Miscellaneous Income	-5,016.33
TOTAL			-	-5,016.33

11/02/21

Туре	Num	Date	Name	Account	Amount
Deposit		09/10/2020		Capital One Invest	5,808.02
			Windstream Corpor	Service Charge - Wi	-686.50
			NTS Communications	Service Charge - Wi	-3.46
			Eatel Advanced Tel	Service Charge - Wi	-5,100.74
			Interface Security S	Service Charge - Wi	-17.32
TOTAL					-5,808.02
Deposit		09/17/2020		Capital One Invest	346.82
			NEC Cloud Commu	Service Charge - Wi	-31.50
			In-Telecom Consulti	Service Charge - Wi	-315.32
TOTAL					-346.82
Deposit		0 9 /22/2020		Capital One Invest	32,131.62
			spectrotel	Service Charge - Wi	-6.93
			Spectrum Advanced	Service Charge - Wi	-9,302.29
			Sprint Communicati	Service Charge - Wi	-30.94
			wholesale Carrier S	Service Charge - Wi	-13.75
			8x8, Inc	Service Charge - Wi	-103.95
			Best Buy Health Ince	Service Charge - Wi	-231.25
			Cause Based Com	Service Charge - Wi	-5.00
			Cellco Partnership	Service Charge - Wi	-21,020.17
			Comcast Phone of L	Service Charge - Wi	-133.65
			Gabb Wireless	Service Charge - Wi	-7.42
			Locus Telecommuni	Service Charge - Wi	-20.00
			republic wireless	Service Charge - Wi	-13.75
			spectrum Mobile TING Inc	Service Charge - Wi Service Charge - Wi	-1,235.02 -7.50
TOTAL					-32,131.62
Deposit		09/23/2020		Capital One Invest	44,843.25
			MCImetro Accesss	Service Charge - Wi	-34.65
			ooma	Service Charge - Wi	-71.75
			Acadiana Cellular G	Service Charge - Wi	-472.72
			Houma Thibodaux C	Service Charge - Wi	-40.757.06
			Lafayette MSA LP (Service Charge - Wi	-231.41
			Louisiana RSA No 7	Service Charge - Wi	-149.74

11/02/21

Lafourche Parish Communications District

Deposit Detail	
June through October 2020	

Туре	Num	Date	Name	Account	Amount
			Louisiana RSA No 8 New Cingular Wirele	Service Charge - Wi Service Charge - Wi	-264.82 -2,861.10
TOTAL					-44,843.25
Deposit		09/30/2020		Iberia Bank Debt S	11.20
				Interest Earnings	-11.20
OTAL				-	-11.20
)eposit		09/30/2020		Capital One Invest	1.63
				Interest Earnings	-1.63
TOTAL				_	-1.63
eposit		09/30/2020		Capital One Bond	1.28
				Interest Earnings	-1.28
TOTAL					-1.28
Deposit		09/30/2020		Cash-Payroll xxxx1	0.54
				Interest Earnings	-0.54
TOTAL					-0.54
Deposit		09/30/2020		Operating Capital	1.12
				Interest Earnings	-1.12
TOTAL				-	-1.12
Deposit		10/05/2020		Capital One Invest	1,875.98
			Windstream Corpor	Service Charge - Wi	-1,839.26
			NTS Communications	Service Charge - Wi	-3.46
			Globalstar USA LLC	Service Charge - Wi	-8.66
			Hughes Network Sy Voiance	Service Charge - Wi Miscellaneous Income	-14.60 -10.00

11/02/21

Lafourche Parish Communications District Deposit Detail June through October 2020

Eatel Advanced Tel, Service Charge - Wi -5,2 optAL -5,2 -5,2 aposit 10/13/2020 Capital One Invest 60,3 DTAL -60,3 -60,3 optAL Service Charge - Wi -60,3 optAL -60,3 Service Charge - Wi -60,3 optAL Service Charge - Wi -60,3 -60,3 optAL Service Charge - Wi -70 -70 optAL Service Charge - Wi -70 -70 optAL Service Charge - Wi -70 -70 MetTel of Louisiana Interface Security S Service Charge - Wi -70 Service Charge - Wi -70 -70 -70 Cox Communications Google Voice Inco Service Charge - Wi Service Charge - Wi -70 Service Charge - Wi -70 -70 -70 Opt	218.55 218.55 218.55 394.11 394.11 394.11 394.11 -4.95
DTAL -5,2 apposit 10/13/2020 Capital One Invest 60,3 DTAL Louisiana Dept. of R Service Charge Pre -60,3 DTAL -60,3 -60,3 -60,3 DTAL -60,3 -60,3 -60,3 DTAL -60,3 -60,3 -60,3 apposit 10/19/2020 Capital One Invest 2,6 Gabb Wireless Service Charge - Wi - Attaworx LLC Service Charge - Wi - Hughes Network Sy Service Charge - Wi - In-Telecom Consulti Service Charge - Wi - MetTel of Louisiana Service Charge - Wi - Affiliate Technology Service Charge - Wi - Corncast Phone Inc Service Charge - Wi - Cox Communications Service Charge - Wi - Gogle Voice Inc Service Charge - Wi - Jive Communications Service Charge - Wi - Matrix Telecom, Inc Service Charge - Wi - Ingo Telecom of the Service Charge - Wi	218.55 3 94.11 394.11 394.11 394.11
apposit 10/13/2020 Capital One Invest 60,3 Louisiana Dept. of R Service Charge Pre -60,3 DTAL -60,3 -60,3 apposit 10/19/2020 Capital One Invest 2,6 Gabb Wireless Altaworx LLC Service Charge - Wi -10 In-Telecom Consulti Service Charge - Wi -11 In-Telecom Consulti Service Charge - Wi -11 MetTel of Louisiana Service Charge - Wi -11 MetTel of Louisiana Service Charge - Wi -11 MetTel of Louisiana Service Charge - Wi -11 Mattar Telecom Consulti Service Charge - Wi -11 Service Charge - Wi -11 -11 Cox Communications Service Charge - Wi -11 Google Volce Inc Service Charge - Wi -11 Bartin Telecom, Inc Service Charge - Wi -11 Iingo Telecom of Ihe Service Charge - Wi -11 Nextiva, Inc Service Charge - Wi -11 Wholesale Carrier S Service Charge - Wi -11	394.11 394.11 394.11 394.11
DTAL Louisiana Dept. of R Service Charge Pre -60,3 opticities 10/19/2020 Capital One Invest 2,6 Gabb Wireless Service Charge - Wi -1 Altaworx LLC Service Charge - Wi -1 Hughes Network Sy Service Charge - Wi -1 In-Telecom Consulti Service Charge - Wi -2 Affiliate Technology Service Charge - Wi -2 Affiliate Technology Service Charge - Wi -2 Comcast Phone of L Service Charge - Wi -2 Cox Communications Service Charge - Wi -2 Matrix Telecom, Inc Service Charge - Wi -2 Ingo Telecom of the Service Charge - Wi -2 Nextiva, Inc wholesale Carrier S Service Charge - Wi -2 OTAL -2 -2 -2 -2 OTAL 10/19/2020 Capital One Invest 3	394.11 394.11 5 01.13
DTAL -60,3 apposit 10/19/2020 Capital One Invest 2,6 Gabb Wireless Service Charge - Wi -1 Altaworx LLC Service Charge - Wi -1 Hughes Network Sy Service Charge - Wi -1 In-Telecom Consulti Service Charge - Wi -2 MetTel of Louisiana Service Charge - Wi -3 Interface Security S Service Charge - Wi -3 Affiliate Technology Service Charge - Wi -4 Affiliate Technology Service Charge - Wi -4 Comcast Phone of L Service Charge - Wi -4 Cox Communications Service Charge - Wi -4 Google Voice Inc Service Charge - Wi -4 jive Communications Service Charge - Wi -4 Matrix Telecom, Inc Service Charge - Wi -4 Ingo Telecom of the Service Charge - Wi -4 Nextiva, Inc Service Charge - Wi -4 Notesale Carrier S Service Charge - Wi -4 Stata Inc Service Charge - Wi -4 Nextiva, Inc Service Charge - Wi -4 OTAL -2 -2	394.11 5 01.13
DTAL -60,3 apposit 10/19/2020 Capital One Invest 2,6 Gabb Wireless Service Charge - Wi -1 Altaworx LLC Service Charge - Wi -1 Hughes Network Sy Service Charge - Wi -1 In-Telecom Consulti Service Charge - Wi -2 MetTel of Louisiana Service Charge - Wi -3 Interface Security S Service Charge - Wi -3 Affiliate Technology Service Charge - Wi -4 Affiliate Technology Service Charge - Wi -4 Comcast Phone of L Service Charge - Wi -4 Cox Communications Service Charge - Wi -4 Google Voice Inc Service Charge - Wi -4 jive Communications Service Charge - Wi -4 Matrix Telecom, Inc Service Charge - Wi -4 Ingo Telecom of the Service Charge - Wi -4 Nextiva, Inc Service Charge - Wi -4 Notesale Carrier S Service Charge - Wi -4 Stata Inc Service Charge - Wi -4 Nextiva, Inc Service Charge - Wi -4 OTAL -2 -2	501.13
Gabb Wireless Service Charge - Wi -1 Altaworx LLC Service Charge - Wi -1 Hughes Network Sy Service Charge - Wi -1 In-Telecom Consulti Service Charge - Wi -2 MetTel of Louisiana Service Charge - Wi -3 Interface Security S Service Charge - Wi -3 Affiliate Technology Service Charge - Wi -4 bandwidth.com Inc Service Charge - Wi -5 Comcast Phone of L Service Charge - Wi -7 Cox Communications Service Charge - Wi -7 Cox Communications Service Charge - Wi -7 Google Voice Inc Service Charge - Wi -7 Matrix Telecom, Inc Service Charge - Wi -7 Matrix Telecom of the Service Charge - Wi -7 Nextiva, Inc Service Charge - Wi	
Altaworx LLC Service Charge - Wi -1 Hughes Network Sy In-Telecom Consulti Service Charge - Wi -3 In-Telecom Consulti MetTel of Louisiana Service Charge - Wi -3 Interface Security S Service Charge - Wi -3 Affiliate Technology Service Charge - Wi -4 Affiliate Technology Service Charge - Wi -4 bandwidth.com Inc Service Charge - Wi -4 Comcast Phone of L Service Charge - Wi -4 Cox Communications Service Charge - Wi -7 Google Voice Inc Service Charge - Wi -7 jive Communications Service Charge - Wi -7 Matrix Telecom, Inc Service Charge - Wi -7 Nextiva, Inc Service Charge - Wi -7 <	-4.95
Altaworx LLC Service Charge - Wi -1 Hughes Network Sy In-Telecom Consulti Service Charge - Wi -3 In-Telecom Consulti MetTel of Louisiana Service Charge - Wi -3 Interface Security S Service Charge - Wi -3 Affiliate Technology Service Charge - Wi -4 Affiliate Technology Service Charge - Wi -4 bandwidth.com Inc Service Charge - Wi -4 Comcast Phone of L Service Charge - Wi -4 Cox Communications Service Charge - Wi -7 Google Voice Inc Service Charge - Wi -7 jive Communications Service Charge - Wi -7 Matrix Telecom, Inc Service Charge - Wi -7 Nextiva, Inc Service Charge - Wi -7 <	
Hughes Network Sy Service Charge - Wi In-Telecom Consulti Service Charge - Wi MetTel of Louisiana Service Charge - Wi Interface Security S Service Charge - Wi Affiliate Technology Service Charge - Wi bandwidth.com Inc Service Charge - Wi Comcast Phone of L Service Charge - Wi Cox Communications Service Charge - Wi Google Voice Inc Service Charge - Wi jive Communications Service Charge - Wi Matrix Telecom, Inc Service Charge - Wi Nextiva, Inc Service Charge - Wi Nextiva Inc Service Charge - Wi State Charge - Wi -2 <t< td=""><td>187.11</td></t<>	187.11
In-Telecom Consulti Service Charge - Wi	-12.13
MetTel of Louisiana Service Charge - Wi Interface Security S Service Charge - Wi Affiliate Technology Service Charge - Wi bandwidth.com Inc Service Charge - Wi Comcast Phone of L Service Charge - Wi Cox Communications Service Charge - Wi Google Voice Inc Service Charge - Wi jive Communications Service Charge - Wi Matrix Telecom, Inc Service Charge - Wi lingo Telecom of the Service Charge - Wi Nextiva, Inc Service Charge - Wi wholesale Carrier S Service Charge - Wi 8x8, Inc Service Charge - Wi OTAL -2,6	-12.13 315.32
Interface Security S Service Charge - Wi Affiliate Technology Service Charge - Wi bandwidth.com Inc Service Charge - Wi Comcast Phone of L Service Charge - Wi Cox Communications Service Charge - Wi Google Voice Inc Service Charge - Wi jive Communications Service Charge - Wi Matrix Telecom, Inc Service Charge - Wi Nextiva, Inc Service Charge - Wi Statist Inc Service Charge - Wi Statist Inc Service Charge - Wi OTAL -2.6	-83.16
Affiliate Technology Service Charge - Wi bandwidth.com Inc Service Charge - Wi Comcast Phone of L Service Charge - Wi Cox Communications Service Charge - Wi Google Voice Inc Service Charge - Wi jive Communications Service Charge - Wi jive Communications Service Charge - Wi Matrix Telecom, Inc Service Charge - Wi Nextiva, Inc Service Charge - Wi Service Charge - Wi -2 OTAL	-13.86
bandwidth.com Inc Comcast Phone of L Cox Communications Google Voice Inc jive Communications Matrix Telecom, Inc Nextiva, Inc Nextiva, Inc Service Charge - Wi Nextiva, Inc Service Charge - Wi Nextiva, Inc Service Charge - Wi Service Charge - Wi Service Charge - Wi -2 Nextiva, Inc Service Charge - Wi	-7.00
Comcast Phone of L Service Charge - Wi -7 Cox Communications Service Charge - Wi -7 Google Voice Inc Service Charge - Wi -7 jive Communications Service Charge - Wi -7 Matrix Telecom, Inc Service Charge - Wi -7 Ingo Telecom of the Service Charge - Wi -7 Nextiva, Inc Service Charge - Wi -7 Notesale Carrier S Service Charge - Wi -7 8x8, Inc Service Charge - Wi -7 OTAL -2 -2 eposit 10/19/2020 Capital One Invest 3,2	-7.00 363.82
Cox Communications Service Charge - Wi Google Voice Inc Service Charge - Wi jive Communications Service Charge - Wi Matrix Telecom, Inc Service Charge - Wi Ingo Telecom of the Service Charge - Wi Nextiva, Inc Service Charge - Wi Nextiva, Inc Service Charge - Wi Nextiva, Inc Service Charge - Wi 8x8, Inc Service Charge - Wi OTAL -2,6	505.02 726.16
Google Voice Inc Service Charse - Wi jive Communications Service Charge - Wi Matrix Telecom, Inc Service Charge - Wi Lingo Telecom of the Service Charge - Wi Nextiva, Inc Service Charge - Wi 8x8, Inc Service Charge - Wi OTAL -2,6	-99.25
jive Čormunications Service Charge - Wi Matrix Telecom, Inc Service Charge - Wi lingo Telecom of the Service Charge - Wi Nextiva, Inc Service Charge - Wi Nextiva, Inc Service Charge - Wi 8x8, Inc Service Charge - Wi 8x8, Inc Service Charge - Wi -2,6 DTAL -2,6	-99.25 -52.50
Matrix Telecom, Inc Service Charge - Wi lingo Telecom of the Service Charge - Wi Nextiva, Inc Service Charge - Wi Nextiva, Inc Service Charge - Wi wholesale Carrier S Service Charge - Wi 8x8, Inc Service Charge - Wi OTAL -2,6 eposit 10/19/2020 Capital One Invest 3,2	-52.50 -10.00
lingo Telecom of the Service Charge - Wi	
Nextiva, Inc Service Charse - Wi	-15.00 160.50
wholesale Carrier S Service Charge - Wi 8x8, Inc Service Charge - Wi2 DTAL -2,0 eposit 10/19/2020 Capital One Invest 3,2	
8x8, Inc Service Charge - Wi -2 DTAL -2,6 eposit 10/19/2020 Capital One Invest 3,2	301.00 -13.75
eposit 10/19/2020 Capital One Invest 3,2	-13.75 235.62
•	601.13
	260.66
Best Buy Health Ince Service Charge - Wi	
	281 25
	131.17
	281.25 131.17 -22.50 -11 25
	131.17 -22.50 -11.25
	131.17 -22.50 -11.25 622.26
italk Mobile Service Charge - Wi	131.17 -22.50 -11.25

Page 12

11/02/21

Lafayette MSA LP (Service Charge - Wi Louisiana RSA No 7 Service Charge - Wi Louisiana RSA No 8 Service Charge - Wi New Cingular Wirele Service Charge - Wi Sprint Communicati Service Charge - Wi Sprint Spectrum dba Service Charge - Wi TOTAL 10/22/2020 Capital One Invest	-31.50
Deposit10/21/2020Capital One InvestAcadiana Cellular G Cause Based Com Houma Thibodaux C Lafayette MSA LP (Louisiana RSA No 7 Louisiana RSA No 8 Service Charge - Wi Service Charge - WiTOTAL10/22/2020Capital One Invest	-3.46
Acadiana Cellular G Service Charge - Wi Cause Based Com Service Charge - Wi Houma Thibodaux C Service Charge - Wi Lafayette MSA LP (Service Charge - Wi Louisiana RSA No 7 Service Charge - Wi Louisiana RSA No 7 Service Charge - Wi New Cingular Wirele Service Charge - Wi Sprint Communicati Service Charge - Wi Sprint Spectrum dba Service Charge - Wi TOTAL 10/22/2020	-3,260.66
Cause Based Com Service Charge - Wi Houma Thibodaux C Service Charge - Wi Lafayette MSA LP (Service Charge - Wi Louisiana RSA No 7 Service Charge - Wi Louisiana RSA No 8 Service Charge - Wi New Cingular Wirele Service Charge - Wi Sprint Communicati Service Charge - Wi Sprint Spectrum dba Service Charge - Wi TOTAL 10/22/2020	69,203.64
Cause Based Com Service Charge - Wi Houma Thibodaux C Service Charge - Wi Lafayette MSA LP (Service Charge - Wi Louisiana RSA No 7 Service Charge - Wi Louisiana RSA No 8 Service Charge - Wi Sprint Communicati Service Charge - Wi Sprint Spectrum dba Service Charge - Wi TOTAL 10/22/2020	-503.66
Houma Thibodaux C Service Charge - Wi Lafayette MSA LP (Service Charge - Wi Louisiana RSA No 7 Service Charge - Wi Louisiana RSA No 8 Service Charge - Wi New Cingular Wirele Service Charge - Wi Sprint Communicati Service Charge - Wi Sprint Spectrum dba Service Charge - Wi TOTAL 10/22/2020	-5.00
Lafayette MSA LP (Service Charge - Wi Louislana RSA No 7 Service Charge - Wi Louislana RSA No 8 Service Charge - Wi New Cingular Wirele Service Charge - Wi Sprint Communicati Service Charge - Wi Sprint Spectrum dba Service Charge - Wi TOTAL 10/22/2020	-47,935.93
Louislana RSA No 7 Service Charge - Wi Louislana RSA No 8 Service Charge - Wi New Cingular Wirele Service Charge - Wi Sprint Communicati Service Charge - Wi Sprint Spectrum dba Service Charge - Wi TOTAL Service Charge - Wi Deposit 10/22/2020	-246.26
Louisiana RSA No 8 Service Charge - Wi New Cingular Wirele Service Charge - Wi Sprint Communicati Service Charge - Wi Sprint Spectrum dba Service Charge - Wi TOTAL Deposit 10/22/2020 Capital One Invest	-176.96
New Cingular Wirele Service Charge - Wi Sprint Communicati Service Charge - Wi Sprint Spectrum dba Service Charge - Wi TOTAL Service Charge - Wi Deposit 10/22/2020	-309.37
Sprint Communicati Service Charge - Wi Sprint Spectrum dba Service Charge - Wi TOTAL	-3,213.79
Sprint Spectrum dba Service Charge - Wi TOTAL Deposit 10/22/2020 Capital One Invest	
TOTAL Deposit 10/22/2020 Capital One Invest	-15,567.75
Deposit 10/22/2020 Capital One Invest	-1,244.92
·	-69,203.64
	13,189.99
AT&T Service Charge - Wi	-1,839.91
fusion Cloud Services Service Charge - Wi	-689.53
Gage Telephone Service Charge - Wi	-458.50
icommerce services Service Charge - Wi	-3.50
	-363.25
Level 3 Communicat Service Charge - Wi	-311.50
Mitel Cloud Service Service Charge - Wi	-10.39
Spectrum Advanced Service Charge - Wi Sprint Communicati Service Charge - Wi	-9,482.47 -30,94
	-13,189.99
Deposit 10/23/2020 Capital One Invest	32,780.91
	0.464.65
Bell South Service Charge - Wi	-9,164.68
Granite Telecommu Service Charge - Wi	-987.52
MCImetro Accesss Service Charge - Wi	-140.58
MCImetro Accesss Service Charge - Wi	-38.11
ooma Service Charge - Wi	-74.00
Spectotel Inc Service Charge - Wi	-6.93
Telecom Evolutions Service Charge - Wi	-3.75
	-21,032.55
spectrum Mobile Service Charge - Wi	-1,332.79
TOTAL	

11/02/21

Туре	Num	Date	Name	Account	Amount
Deposit		10/26/2020		Capital One Invest	9,159.00
			VFIS VFIS	Miscellaneous Income Miscellaneous Income	-5,025.00 -4,134.00
TOTAL					-9,159.00
Deposit		10/26/2020		Capital One Invest	1,383.08
			Globalstar USA LLC Vonage America Vonage America ymax Communicatio	Service Charge - Wi Service Charge - Wi Service Charge - Wi Service Charge - Wi	-32.17 -478.91 -812.00 -60.00
TOTAL					-1,383.08
Deposit		10/30/2020		Capital One Invest	849.00
			VFIS	Miscellaneous Income	-849.00
TOTAL					-849.00
Deposit		10/30/2020		Capital One Invest	1,189.49
			Reserve Telecomm	Service Charge - Wi	-1,189.49
TOTAL					-1,189.49
Deposit		10/31/2020		Capital One Bond	0.49
				Interest Earnings	-0.49
TOTAL					-0.49
Deposit		10/31/2020		Capital One invest	2.51
				Interest Earnings	-2.51
TOTAL					-2.51

11/02/21

Туре	Num	Date	Name	Account	Amount
Deposit	10	0/31/2020		Cash-Payroll xxxx1	0.47
				Interest Earnings	-0.47
TOTAL					-0.47
Deposit	10	0/31/2020		Operating Capital	0.81
				Interest Earnings	-0.81
TOTAL					-0.81
Deposit	10	0/31/2020		lberia Bank Debt S	8.89
				Interest Earnings	-8.89
TOTAL				-	-8.89

11:38 AM

11/02/21

Cash Basis

Lafourche Parish Communications District Balance Sheet As of October 31, 2021

	Oct 31, 21
ASSETS	
Current Assets	
Checking/Savings	
Capital One Bond Sink xxxxx1285	7,599.20
Capital One Invest xxxxx4753	89,854.55
Cash-Payroll xxxx1372	15,274.37
Iberia Bank Debt Service Reser	8,867.56
Operating Capital One xxxx8794	17,218.39
Total Checking/Savings	138,814.07
Accounts Receivable	
Accrued Receivable	127,882.03
Total Accounts Receivable	127,882.03
Other Current Assets	
Accounts Receivable- Auidit JE	91,310.33
Prepaid Maintenance	39,437.98
Total Other Current Assets	130,748.31
Total Current Assets	397,444.41
Fixed Assets	
Accumulated Depreciation	-1,717,284.78
Building	3,329,120.27
Construction In Progress	171,751.50
Equipment	1.179.751.27
Office Furniture and equipment	145,725,71
Office Furniture and equipment Other Assets	203,224.00
Total Fixed Assets	3.312.287.97
Total Fixed Assocs	0,012,201.07
Other Assets Deferred Bond Issuance Costs	0.03
Total Other Assets	0.03
TOTAL ASSETS	3,709,732.41
LIABILITIES & EQUITY	
Liabilities	
Current Liabilities	
Accounts Payable	
Accounts Payable	351.89
Accrued Interest Payable	20,570.00
AUTION INCIDE I NYANIO	
Total Accounts Payable	20,921.89

11:38 AM

11/02/21

Cash Basis

Lafourche Parish Communications District Balance Sheet As of October 31, 2021

	Oct 31, 21
Other Current Liabilities	
Accounts Payable Audit JE	19,831.64
Accrued Interest Payable Audit	-13,871.52
Accrued Payroll and Payroll Tax	-3,891.00
Bond Payable - Currebt	225,000.00
Payroll Liabilities	16,611.87
Saleries & Wages	3,891.00
Total Other Current Liabilities	247,571.99
Total Current Liabilities	268,493.88
Long Term Liabilities	
Accrued Vacation and sick leave	30,863.00
Bond Payable	330,000.00
Total Long Term Liabilities	360,863.00
Total Liabilities	629,356.88
Equity	
Invested In Capital Assets	3,114,471.02
Opening Bal Equity	822,699.72
Retained Earnings	-732,791.18
Net Income	-124,004.03
Total Equity	3,080,375.53
TOTAL LIABILITIES & EQUITY	3,709,732.41

Lafourche Parish Communications District 2021 Proposed Amended Budget Message

Members of the Board of Commissioners:

I have submitted to you the proposed Amended Budget for the calendar year 2021. The budget is fiscally conservative and expenditures are budgeted within anticipated revenues. The budget document attached includes anticipated revenues and expenditures, on a modified accrual basis. There are certain significant aspects of the budget, which are detailed below.

Revenues

Revenues are received from money assessed telephone wireline and wireless subscribers in Lafourche Parish and pre-paid wireless submitted to the Louisiana Department of Revenue and disbursed to the parishes quarterly based on population. In April 2016 the board approved the increase on landline service charge to 5% on residential which is \$ 1.25 and 3.7% on business lines which is \$3.50. In the 2016 Regular Session HB 805 Act 665 and HB 678 Act 590 were approved to increase post paid wireless to \$1.25 and prepaid wireless from 2 % to 4%.

Expenditures

Expected expenditures are mainly made up of telephone service charges, payroll and building maintenance This is the twenty seventh year we experience a payroll and it's expenses. Normal administrative and operations cost make up the remainder of the expenses.

Summary

The budget is presented in a manner designed to assist in formulating a financial plan for the coming year. The ending fund balance consists of individual funds set aside for equipment upgrades.

I Rengue

Katle Zeringue Administrator

Lafourche Parish Communications District Proposed Amended 2021 Budget Adopted : December 2, 2021

Revenue				
Telephone Service Charge		\$	1,650,366.22	
(wireline, wireless, interest)				
Total Revenue				\$ 1,650,366.22
Administrative & Operating Expense				
Accounting/Auditing Fees		\$	11,100.00	
Advertising		\$	400.00	
Building Expense / Maintenance		s	65,000.00	
Employee Uniforms		\$		
Equipment Maintenance		\$	100,000.00	
Gas/mileage		\$	500.00	
Health Insurance		\$	125,000.00	
Legal		\$	-	
Liability Insurance		\$	73,000.00	
Maintenance Contracts		\$	80,000.00	
Mapping / Imagery		\$	15,000.00	
Medical Expense		\$	-	
Member/dues/subscriptions		\$	3,000.00	
Miscellaneous/Professional Fees		\$	5,500.00	
Oper/Clean Supply		\$	13,000.00	
Payroll Expense		\$	650,000.00	
Postage/Freight		\$	500.00	
Public Education		\$	300.00	
Rental Equipment		\$	1,500.00	
Telephone Service Charge		\$	150,000.00	
Travel / Training		\$	17,000.00	
Wireless Phase I		\$	30,000.00	
West Smart 911 / A911		\$	94,500.00	
West Txt 2 911		\$	29,000.00	
Total Operating Expenses		\$	1,464,300.00	\$ 1,464,300.00
	NET INCOME 2021			\$ 186,066.22
2021 BEGINNING UNRESTRICTED NET	ASSETS			\$ 450,977.00
	2021 Operating Funds Available			\$ 637,043.22
	Total	Funds Avail	able	\$ 637,043.22
Less:	Bond Principle 2010 Series	\$	155,000.00	\$ 155,000.00
Less:	Interest Bond 2010 Series	\$	7,095.00	\$ 7,095.00
Less:	Capital Expenditures:	\$	-	\$ -
Less:	Bond Principle 2016 Series	\$	60,000.00	\$ 60,000.00
Less:	Interest Bond 2016 Series	\$	13,000.00	\$ 13,000.00
		\$	-	

\$ 401,948.22

		Amended		Projected		Amended		Projected		Projected		Projected		Projected
·		2020 Budget		2021 Budget		2021 Budget		2022 Budget		2023 Budget		2024 Budget		2025 Budget
Income									-		•		•	
Interest Earnings	\$	•	\$	1,300.00	\$	110.00	\$	100.00	\$	100.00	\$	100.00	\$	100.00
Miscellaneous Income	\$	17,132.91	•		\$	67,756.22			•		•			
Service Charge- Post Wireless	\$	960,000.00	\$	910,000.00	\$	915,000.00	\$	910,000.00	\$	910,000.00	\$	905,000.00	\$	910,000.00
Service Charge- Pre Wireless	\$	232,550.00	\$	230,000.00	\$	241,500.00	\$	230,000.00	\$	230,000.00	\$ \$	220,000.00 425,000.00	\$ \$	230,000.00 445,000.00
Service Charge-Wireline	\$	445,000.00	\$	445,000.00	\$	426,000.00	\$	445,000.00	\$	445,000.00	Ф	425,000.00	Þ	445,000.00
Total Income	\$	1,655,682.91	\$	1,586,300.00	\$	1,650,366.22	\$	1,585,100.00	\$	1,585,100.00	\$	1,550,100.00	\$	1,585,100.00
Expense														
Accounting/Auditing Fees	\$	13,000.00	\$	13,000.00	\$	11,100.00	\$	12,000.00	\$	12,000.00	\$	12,000.00	\$	12,000.00
Advertising	\$	500.00	\$	1,000.00	\$	400.00	\$	500.00	\$	500.00	\$	500.00	\$	500.00
Building Expense & Maintenance	\$	60,000.00	\$	120,000.00	\$	65,000.00	\$	50,000.00	\$	50,000.00	\$	50,000.00	\$	50,000.00
Capital Expenditures	\$	-	\$	107,345.50	\$	•	\$	229,000.00	\$	-	\$	-	\$	-
Employee Uniforms	\$	-	\$	1,000.00	\$	-	\$	500.00	\$	1,000.00	\$	-	\$	500.00
Equipment Maintenance	\$	75,000.00	\$	40,000.00	\$	100,000.00	\$	40,000.00	\$	40,000.00	\$	80,000.00	\$	40,000.00
Gas/Mile/Auto Maintenance	\$	100.00	\$	2,500.00	\$	500.00	\$	1,000.00	\$	1,000.00	\$	1,000.00	\$	1,000.00
Health Insurance	\$	155,000.00	\$	155,000.00	\$	125,000.00	\$	126,000.00	\$	126,000.00	\$	126,000.00	\$	126,000.00
Legal	\$	-	\$	500.00	\$	-	\$	-	\$	-	\$	-	\$	-
Liability Insurance	\$	73,000.00	\$	73,000.00	\$	73,000.00	\$	73,000.00	\$	73,000.00	\$	73,000.00	\$	73,000.00
Long Term Liabilities Bond	\$	243,762.50	\$	235,095.00	\$	235,095.00	\$	73,937.50	\$	76,825.50	\$	74,550.00	\$	72,275.00
Maintenance Contracts	\$	80,000.00	\$	80,000.00	\$	80,000.00	\$	80,000.00	\$	80,000.00	\$	80,000.00	\$	80,000.00
Mapping / Imagery	\$	16,000.00	\$	20,000.00	\$	15,000.00	\$	15,000.00	\$	20,000.00	\$	15,000.00	\$	15,000.00
Medical Expenses	\$	100.00	\$	1,000.00	\$	-	\$	500.00	\$	500.00	\$	500.00	\$	500.00
Memberships/dues/subscriptions	\$	3,000.00	\$	3,000.00	\$	3,000.00	\$	3,000.00	\$	3,000.00	\$	3,000.00	\$	3,000.00
Miscellaneous	\$	500.00	\$	500.00	\$	1,500.00	\$	500.00	\$	500.00	\$	500.00	\$	500.00
Oper/Clean supplies	\$	20,500.00	\$	11,500.00	\$	13,000.00	\$	11,500.00	\$	11,500.00	\$	11,500.00	\$	11,500.00
Payroll Expenses	\$	690,000.00	\$	690,000.00	\$	650,000.00	\$	680,000.00	\$	680,000.00	\$	680,000.00	\$	680,000.00
Postage and Freight	\$	400.00	\$	500.00	\$	500.00	\$	500.00	\$	500.00	\$	500.00	\$	500.00
Professional Fees	\$	3,500.00	\$	4,000.00	\$	4,000.00	\$	4,000.00	\$	4,000.00	\$	4,000.00	\$	4,000.00
Public Education	\$	250.00	\$	1,000.00	\$	300.00	\$	500.00	\$	500.00	\$	500.00	\$	500.00
Rental Equipment	\$	1,600.00	\$	2,000.00	\$	1,500.00	\$	1,500.00	\$	1,500.00	\$	1,500.00	\$	1,500.00
Telephone Network Service Charge	\$	251,500.00	\$	110,000.00	\$	150,000.00	\$	110,000.00	\$	110,000.00	\$	110,000.00	\$	110,000.00
Travel and Training	\$	10,000.00	\$	15,000.00	\$	17,000.00	\$	15,000.00	\$	15,000.00	\$	15,000.00	\$	15,000.00
Wireless Phase I	\$	30,000.00	\$	30,000.00	\$	30,000.00	\$	30,000.00	\$	30,000.00	\$	30,000.00	\$	30,000.00
Intrado/ West Smart 911 & A911	\$	94,500.00	\$	94,500.00	\$	94,500.00	\$	94,500.00	\$	94,500.00	\$	94,500.00	\$	94,500.00
Intrado / West Txt 2 911	\$	29,000.00	\$	29,000.00	\$	29,000.00	\$	29,000.00	\$	29,000.00	\$	29,000.00	\$	29,000.00
Total Expenses	\$	1,851,212.50	\$	1,840,440.50	\$	1,699,395.00	\$	1,681,437.50	\$	1,460,825.50	\$	1,492,550.00	\$	1,450,775.00
Net Income	\$	(195,529.59)	\$	(254,140.50)	\$	(49,028.78)	\$	(96,337.50)	\$	124,274.50	\$	57,550.00	\$	134,325.00
Unrestricted Beginning Net Assets	\$	605,075.00	\$	409,545.41	\$	450,977.00	\$	401,948.22	\$	305,610.72	\$	429,885.22	\$	487,435.22
Ending Net Assets	\$	409,545.41	\$	155,404.91	\$	401,948.22	\$	305,610.72	\$	429,885.22	\$	487,435.22	\$	621,760.22
		2020		2021				2022		2023		2024		2025
Long Term Liabilities														
Bond Debt Interest 2010	\$	13,975.00	\$	7,095.00	\$	7,095.00	\$	-					\$	-
Bond Debt Principal 2010	\$	160,000.00	\$	155,000.00	-	155,000.00	\$	-					\$	-
Bond Debt Interest 2016	\$	14,787.50	\$	13,000.00	\$	13,000.00	\$	8,937.50	\$	6,825.50	\$	4,550.00	\$	2,275.00
Bond Debt Principal 2016	\$	55,000.00	\$	60,000.00	\$	60,000.00	\$	65,000.00	\$	70,000.00	\$	70,000.00	\$	70,000.00
Total Long Term Liabilities	\$	243,762.50	\$	235,095.00	\$	235,095.00	\$	73,937.50	\$	76,825.50	\$	74,550.00	\$	72,275.00
Demilat Outles-		2020		2021				2022						
Sapital Outlay			•		^		-							
111 CPE Equipment & Upgrades	\$		\$	-	\$	-	\$	229,000.00						
luilding Improvements	\$	-					\$	•						
amera System							~						•	
Iffice Computers network tv							\$	-					\$	-
ffice Furniture AD /	•		•	407 940 00	•						¢			
AD / otal Capital Expenses	\$ \$		\$ \$	107,345.50 107,345.50		-	\$	229,000.00	¢		\$ \$	-	\$	
Jul Jupiul Lapendes	Φ	-	Ψ	107,340.30	÷	-	Φ	229,000.00	Φ	-	φ	-	Ð	•

At the scheduled meeting of the Lafourche Parish Communications District on <u>December 2, 2021</u> on a Motion by ______ seconded by ______ and on a unanimous vote, the proposed amened budget for 2021 as adopted giving the Treasurer and the Administrator authority to adjust amounts within the line items without changing the total expenditures.

The Board of Commissioners may make any changes they deem necessary. If any of these changes increase the proposed spending by an amount greater than five percent (5%), an amended budget must be adopted and forwarded to the proper agencies. These agencies are Lafourche Parish Council, and the State of Louisiana Legislative Auditor.

12/2/2021Katie Zeringue, AdministratorDateLafourche Parish Communications DistrictPost Office Box 1157Raceland, LA 70394(985)435-2105

Lafourche Parish Communications District NOTICE OF COMPLETION 2021 Amended Budget

On motion l	by	the f	following budget for the	he period Jar	uary 1, 2021 to December 31, 202
	d on December 2, 2021		• •		
following is	a summary of the adopted budget for	January 1	1, 2021 to December	31, 2021	
Revenue					
Felephone :	Service Charge	\$	1,650,366.22		
wireline, wi	ireless, interest)				
Total Reve	nue			\$	1,650,366.22
Administra	tive & Operating Expense				
Accounting	/Auditing Fees	\$	11,100.00		
Advertising		\$	400.00		
Building Ex	pense / Maintenance	\$	65,000.00		
Employee l	Jniforms	\$	-		
Equipment	Maintenance	\$	100,000.00		
Gas / milea	ge	\$	500.00		
Health Insu	rance	\$	125,000.00		
Legal		\$	-		
Liability Ins	urance	\$	73,000.00		
Maintenanc	ce Contracts	\$	80,000.00		
Mapping / I	magery	\$	15,000.00		
Medical Ex	pense	\$	-		
	es/subscriptions	\$	3,000.00		
Miscellaned	ous/Professional Fees	\$	5,500.00		
Oper/Clean	Supply	\$	13,000.00		
Payroll Exp		\$	650,000.00		
Postage/Fr		\$	500.00		
Public Edu		\$	300.00		
Rental Equ	ipment	\$	1,500.00		
	Service Charge	\$	150,000.00		
Travel / Tra	•	\$	17,000.00		
Wireless P		\$	30,000.00		
	rt 911 / A911	\$	94,500.00		
West Txt 2		<u>\$</u>	29,000.00		
Total Oper	rating Expenses	\$	1,464,300.00	\$	1,464,300.00
	NET INCOME 2021			\$	186,066.22
2021 BEGI	INNING UNRESTRICTED NET ASSET	S		\$	450,977.00
	2021 Operating Funds Available			\$	637,043.22
	Total 2020 Funds Available			\$	637,043.22
Less:	Bond Principle 2010 Series	\$	155,000.00	\$	155,000.00
Less:	Interest 2010 Series Bond	\$	7,095.00	\$	7,095.00
Less:	Capital Expenditures:	\$	-	\$	-
Less:	Bond Principle 2016 Series	\$	60,000.00	\$	60,000.00
Less:	Interest Bond 2016 Series	\$	13,000.00	\$	13,000.00

Lafourche Parish Communications District 2022 Proposed Budget Message

Members of the Board of Commissioners:

I have submitted to you the proposed Amended Budget for the calendar year 2022. The budget is fiscally conservative and expenditures are budgeted within anticipated revenues. The budget document attached includes anticipated revenues and expenditures, on a modified accrual basis. There are certain significant aspects of the budget, which are detailed below.

Revenues

Revenues are received from money assessed telephone wireline and wireless subscribers in Lafourche Parish and pre-paid wireless submitted to the Louisiana Department of Revenue and disbursed to the parishes quarterly based on population. In April 2016 the board approved the increase on landline service charge to 5% on residential which is \$ 1.25 and 3.7% on business lines which is \$3.50. In the 2016 Regular Session HB 805 Act 665 and HB 678 Act 590 were approved to increase post paid wireless to \$1.25 and prepaid wireless from 2 % to 4%.

Expenditures

Expected expenditures are mainly made up of telephone service charges, payroll and building maintenance This is the twenty eight year we experience a payroll and it's expenses. Normal administrative and operations cost make up the remainder of the expenses.

Summary

The budget is presented in a manner designed to assist in formulating a financial plan for the coming year. The ending fund balance consists of individual funds set aside for equipment upgrades.

Irensue

Katie Zeringue Administrator

Lafourche Parish Communications District Proposed 2022 Budget Adopted : December 2, 2021

Revenue					
Telephone Service Charge		\$	1,585,100.00		
(wireline, wireless, interest)					
Total Revenue				\$	1,585,100.00
Administrative & Operating Expense					
Accounting/Auditing Fees		\$	12,000.00		
Advertising		\$	500.00		
Building Expense / Maintenance		\$	50,000.00		
Employee Uniforms		\$	500.00		
Equipment Maintenance		\$	40,000.00		
Gas/mileage		\$	1,000.00		
Health Insurance		\$	126,000.00		
Legal		\$	-		
Liability Insurance		\$	73,000.00		
Maintenance Contracts		\$	80,000.00		
Mapping / Imagery		\$	15,000.00		
Medical Expense		\$	500.00		
Member/dues/subscriptions		\$	3,000.00		
Miscellaneous/Professional Fees		\$	4,500.00		
Oper/Clean Supply		\$	11,500.00		
Payroll Expense		\$	680,000.00		
Postage/Freight		\$	500.00		
Public Education		\$	500.00		
Rental Equipment		\$	1,500.00		
Telephone Service Charge		\$	110,000.00		
Travel / Training		\$	15,000.00		
Wireless Phase I		\$	30,000.00		
West Smart 911 / A911		\$	94,500.00		
West Txt 2 911		\$	29,000.00		
Total Operating Expenses		\$	1,378,500.00	\$	1,378,500.00
	NET INCOME 2022			\$	206,600.00
2022 BEGINNING UNRESTRICTED NET	ASSETS			\$	401,948.22
	2022 Operating Funds Available			\$	608,548.22
	Total Fun	ıds Avail	able	\$	608,548.22
Less:	Capital Expanditures	e	220 000 00	¢	220 000 00
Less:	Capital Expenditures: Bond Principle 2016 Series	\$ \$	229,000.00 65,000.00	\$ \$	229,000.00 65,000.00
Less: Less:	Interest Bond 2016 Series	э \$	8,937.50	⊅ \$	8,937.50
2733.		э \$	0,307.00	4	0,337.30
		<u> </u>			

\$ 305,610.72

		Amended		Projected		Amended		Projected		Projected		Projected		Projected
	:	2020 Budget		2021 Budget		2021 Budget	2	2022 Budget		2023 Budget		2024 Budget		2025 Budget
Income	•		•	4 000 00	•	440.00		400.00	æ	100.00	e	100.00	\$	100.00
Interest Earnings	\$	1,000.00	\$	1,300.00		110.00	\$	100.00	\$	100.00	Φ	100.00	Φ	100.00
Miscellaneous Income	\$	17,132.91	æ	910,000.00	\$ \$	67,756.22 915,000.00	¢	910,000.00	\$	910,000.00	\$	905,000.00	\$	910,000.00
Service Charge- Post Wireless	\$	960,000.00	\$	•	⊅ Տ	241,500.00		230,000.00	Ф \$	230,000.00	\$ \$	220,000.00	\$	230,000.00
Service Charge- Pre Wireless	\$	232,550.00	\$	230,000.00	ֆ Տ		\$	445,000.00	Ф \$	445,000.00	ф \$	425,000.00	\$	445,000.00
Service Charge-Wireline	\$	445,000.00	\$	445,000.00	Э	426,000.00	Ð	445,000.00	Φ	445,000.00	φ	425,000.00	Ψ	443,000.00
Total Income	\$	1,655,682.91	\$	1,586,300.00	\$	1,650,366.22	\$	1,585,100.00	\$	1,585,100.00	\$	1,550,100.00	\$	1,585,100.00
Expense														
Accounting/Auditing Fees	\$	13,000.00	\$	13,000.00	\$	11,100.00	\$	12,000.00	\$	12,000.00	\$	12,000.00	\$	12,000.00
Advertising	\$	500.00	\$	1,000.00	\$	400.00	\$	500.00	\$	500.00	\$	500.00	\$	500.00
Building Expense & Maintenance	\$	60,000.00	\$	120,000.00	\$	65,000.00	\$	50,000.00	\$	50,000.00	\$	50,000.00	\$	50,000.00
Capital Expenditures	\$	-	\$	107,345.50	\$	-	\$	229,000.00	\$	-	\$	-	\$	-
Employee Uniforms	\$	-	\$	1,000.00	\$	-	\$	500.00	\$	1,000.00	\$	•	\$	500.00
Equipment Maintenance	\$	75,000.00	\$	40,000.00	\$	100,000.00	\$	40,000.00	\$	40,000.00	\$	80,000.00	\$	40,000.00
Gas/Mile/Auto Maintenance	\$	100.00	\$	2,500.00	\$	500.00	\$	1,000.00	\$	1,000.00	\$	1,000.00	\$	1,000.00
Health Insurance	\$	155,000.00	\$	155,000.00	\$	125,000.00	\$	126,000.00	\$	126,000.00	\$	126,000.00	\$	126,000.00
Legal	\$	-	\$	500.00	\$	-	\$	-	\$		\$	•	\$	-
Liability Insurance	\$	73,000.00	\$	73,000.00	\$	73,000.00	\$	73,000.00	\$	73,000.00	\$	73,000.00	\$	73,000.00
Long Term Liabilities Bond	\$	243,762.50	\$	235,095.00	\$	235,095.00	\$	73,937.50	\$	76,825.50	\$		\$	72,275.00
Maintenance Contracts	\$	80,000.00	\$	80,000.00	\$	80,000.00	\$	80,000.00	\$	80,000.00	\$	80,000.00	\$	80,000.00
Mapping / Imagery	\$	16,000.00	\$	20,000.00	\$	15,000.00	\$	15,000.00	\$	20,000.00	\$	15,000.00	\$	15,000.00
Medical Expenses	\$	100.00	\$	1,000.00	\$	•	\$	500.00	\$	500.00	\$		\$	500.00
Memberships/dues/subscriptions	\$	3,000.00	\$	3,000.00	\$	3,000.00	\$	3,000.00	\$	3,000.00	\$	3,000.00	\$	3,000.00
Miscellaneous	\$	500.00	\$	500.00	\$	1,500.00	\$	500.00	\$	500.00	\$		\$	500.00
Oper/Clean supplies	\$	20,500.00	\$	11,500.00	\$	13,000.00	\$	11,500.00	\$	11,500.00	\$		\$	11,500.00
Payroll Expenses	\$	690,000.00	\$	690,000.00	\$	650,000.00	\$	680,000.00	\$	680,000.00	\$	680,000.00	\$	680,000.00
Postage and Freight	\$	400.00	\$	500.00	\$	500.00	\$	500.00	\$	500.00	\$	500.00	\$	500.00
Professional Fees	\$	3,500.00	\$	4,000.00	\$	4,000.00	\$	4,000.00	\$	4,000.00	\$		\$	4,000.00
Public Education	\$	250.00	\$	1,000.00	\$	300.00	\$	500.00	\$	500.00	\$	500.00	\$	500.00
Rental Equipment	\$	1,600.00	\$	2,000.00	\$	1,500.00	\$	1,500.00	\$	1,500.00	\$	1,500.00	\$	1,500.00
Telephone Network Service Charge	\$	251,500.00	\$	110,000.00	\$	150,000.00	\$	110,000.00	\$	110,000.00	\$	110,000.00	\$	110,000.00
Travel and Training	\$	10,000.00	\$	15,000.00	\$	17,000.00	\$	15,000.00	\$	15,000.00	\$	15,000.00	\$	15,000.00
Wireless Phase I	\$	30,000.00	\$	30,000.00	\$	30,000.00	\$	30,000.00	\$	30,000.00	\$	30,000.00	\$	30,000.00
Intrado/ West Smart 911 & A911	\$	94,500.00	\$	94,500.00	\$	94,500.00	\$	94,500.00	\$	94,500.00	\$	94,500.00	\$	94,500.00
Intrado / West Txt 2 911	\$	29,000.00	\$	29,000.00	\$	29,000.00	\$	29,000.00	\$	29,000.00	\$	29,000.00	\$	29,000.00
Total Expenses	\$	1,851,212.50	\$	1,840,440.50	\$	1,699,395.00	\$	1,681,437.50	\$	1,460,825.50	\$	1,492,550.00	\$	1,450,775.00
Net Income	\$	(195,529.59)	\$	(254,140.50)	\$	(49,028.78)	\$	(96,337.50)	\$	124,274.50	\$	57,550.00	\$	134,325.00
Unrestricted Beginning Net Assets	\$	605,075.00	\$	409,545.41	\$	450,977.00	\$	401,948.22	\$	305,610.72	\$	429,885.22	\$	487,435.22
Ending Net Assets	\$	409,545.41	\$	155,404.91	\$	401,948.22	\$	305,610.72	\$	429,885.22	\$	487,435.22	\$	621,760.22
		2020		2021				2022		2023		2024		2025
Long Term Liabilities														
Bond Debt Interest 2010	\$	13,975.00	\$	7,095.00	\$	7,095.00		-					\$	-
Bond Debt Principal 2010	\$	160,000.00	\$	155,000.00		155,000.00		-					\$	-
Bond Debt Interest 2016	\$	14,787.50		13,000.00	-	13,000.00				6,825.50		4,550.00		2,275.00
Bond Debt Principal 2016	\$	55,000.00		60,000.00		60,000.00	-	65,000.00		70,000.00		70,000.00		70,000.00
Total Long Term Liabilities	\$	243,762.50	\$	235,095.00	\$	235,095.00	\$	73,937.50	\$	76,825.50	\$	74,550.00	\$	72,275.00
Capital Outlay		2020		2021				2022						
911 CPE Equipment & Upgrades	e		\$		\$		s	229,000.00						
Building Improvements	\$ \$	-	φ	-	Ф	•	¢ ¢	223,000.00						
Camera System	Φ	•					Ψ	•						
Office Computers network tv							\$	-					\$	-
Office Furniture							¥	-					Ψ	-
CAD /	\$	-	\$	107,345.50	\$	-					\$	-		
Total Capital Expenses	\$	-	\$	107,345.50		-	\$	229,000.00	\$	-	\$	-	\$	-

Lafourche Parish Communications District 2022 Budget Adoption Instrument

At the scheduled meeting of the Lafourche Parish Communications District on <u>December 2, 2021</u> on a Motion by ______ seconded by ______ and on a unanimous vote, the proposed amened budget for 2022 as adopted giving the Treasurer and the Administrator authority to adjust amounts within the line items without changing the total expenditures.

The Board of Commissioners may make any changes they deem necessary. If any of these changes increase the proposed spending by an amount greater than five percent (5%), an amended budget must be adopted and forwarded to the proper agencies. These agencies are Lafourche Parish Council, and the State of Louisiana Legislative Auditor.

_____ 12/2/2021 Katie Zeringue, Administrator Date Lafourche Parish Communications District Post Office Box 1157 Raceland, LA 70394 (985)435-2105

Lafourche Parish Communications District NOTICE OF COMPLETION 2022 Budget

The adopted budget for Fiscal Period January 1, 2022 to December 31, 2022 of the Lafourche Parish Communications District has been prepared in conformance with provisions of Louisiana Local Government Budget Act. On motion by ______ the following budget for the period January 1, 2022 to December 31, 2022 was adopted on December 2, 2021 Following is a summary of the adopted budget for January 1, 2022 to December 31, 2022

Revenue					
Telephone Se	ervice Charge	\$	1,585,100.00		
(wireline, wire	eless, interest)				
Total Reven	16			\$	1,585,100.00
Administrati	ve & Operating Expense				
Accounting/A	uditing Fees	\$	12,000.00		
Advertising		\$	500.00		
Building Expe	ense / Maintenance	\$	50,000.00		
Employee Un	iforms	\$	500.00		
Equipment M	aintenance	\$	40,000.00		
Gas / mileage		\$	1,000.00		
Health Insura	nce	\$	126,000.00		
Legal		\$	-		
Liability Insur	ance	\$	73,000.00		
Maintenance	Contracts	\$	80,000.00		
Mapping / Ima	agery	\$	15,000.00		
Medical Expe	nse	\$	500.00		
Member/dues	s/subscriptions	\$	3,000.00		
Miscellaneou	s/Professional Fees	\$	4,500.00		
Oper/Clean S	supply	\$	11,500.00		
Payroll Exper	ise	\$	680,000.00		
Postage/Freig	ght	\$	500.00		
Public Educa	tion	\$	500.00		
Rental Equip	ment	\$	1,500.00		
Telephone Se	ervice Charge	\$	110,000.00		
Travel / Train	ing	\$	15,000.00		
Wireless Pha	se l	\$	30,000.00		
West Smart 9	911 / A911	\$	94,500.00		
West Txt 2 9 ⁴	11	\$	29,000.00		
Total Operat	ing Expenses	\$	1,378,500.00	\$	1,378,500.00
•	NET INCOME 2022	<u> </u>		\$	206,600.00
				•	• •
2022 BEGINI	NING UNRESTRICTED NET ASSETS			\$	401,948.22
	2022 Operating Funds Available			\$	608,548.22
	Total 2022 Funds Available			\$	608,548.22
Less:	Capital Expenditures:	\$	229,000.00	\$	229,000.00
Less:	Bond Principle 2016 Series	\$	65,000.00	\$	65,000.00
Less:	Interest Bond 2016 Series	\$	8,937.50	\$	8,937.50
		\$		\$	-

2022 ENDING NET ASSETS

\$ 305,610.72

IT WAS MOVED BY _____SECONDED BY _____THAT THE FOLLOWING RESOLUTION BE ADOPTED:

RESOLUTION NO. 2021-11-1

A RESOLUTION TO NAME AND ACCEPT NEW STREET NAMES AND STREET NAME CHANGES FOR THE PURPOSE OF 911 EMERGENCY SERVICE.

SECTION I.

BE IT RESOLVED, that in accordance with Ordinance No. 2179 of the Lafourche Parish Council, the following street names be added and/or changed, effective <u>November 4, 2021</u> in order to more clearly identify certain streets within Lafourche Parish to accommodate the implementation of the Enhanced 911 Telephone System:

FROM

TO

Proposed Public Street Origin: Thibodaux Ward 1 ESN 020 Requesting party: City Of Thibodaux Address range 200-313 Tolendano Dr

Proposed Public Street Origin: South side of Percy Brown Road from Rue Marguerite Thibodaux Ward 8 ESN 020 Requesting party: Jaron Land Company Address range 100-199	Rue Armant
Proposed Public Street Origin: 2001 Parish Rd Thibodaux Ward 1 ESN 036 Requesting party: Cane Ridge Subdivision Address range 100-175	Headland Dr
Proposed Public Street Origin: 334 Tregre Ln Thibodaux Ward 1 ESN 036 Requesting party: Cane Ridge Subdivision Address range 100-118	Lola Dr
Proposed Public Street Origin: 108 Lola Dr Thibodaux Ward 1 ESN 036 Requesting party: Cane Ridge Subdivision Address range 200-333	Jacey Dr
Proposed Public Street Origin: 2000 Parish Rd Thibodaux Ward 1 ESN 036 Requesting party: Cane Ridge Subdivision Address range 400-440	Corin Dr
Proposed Public Street Origin: 1820 Parish Road Thibodaux Ward 1 ESN 036 Requesting party: Cane Ridge Subdivision Address range 100-118	Rebecca Dr
Proposed Public Street Origin: 109 Rebecca Dr Thibodaux Ward 1 ESN 036 Requesting party: Cane Ridge Subdivision Address range 400-413	June Dr

BE IT RESOLVED that a copy of the Resolution be sent to the Lafourche Parish Planning Department for review and issuance of a Letter of No Objection. Upon issuance, the Letter of No Objection will be forwarded to the Lafourche Parish Communications District at P. O. Box 1157, Raceland, LA 70394, Attn: Katie Zeringue, 911 Administrator.

SECTION III

BE IT FURTHER RESOLVED, That the Parish Administration be directed to purchase and install the proper street signs on the appropriate streets.

SECTION IV

If any word, clause, phrase, section or other portions of this Resolution shall be declared null, void, invalid, illegal, or unconstitutional, the remaining words, clauses, phrases, sections and other portions of this Resolution shall remain in full force and effect, the provisions of this Resolution hereby being declared to be severable.

SECTION V

This Resolution shall be published in the Official Journal of the Lafourche Parish Council in the manner provided by law.

SECTION VI

This Resolution, having been submitted in writing, was then submitted to an official vote as follows:

NAYS: 0 ABSENT: 2

YEAS: 5


VACANT: 0

and the Resolution was declared adopted on this 3rd day of June 2021.

I, Deborah Gautreaux, Secretary do hereby certify that the above and foregoing is a true and correct copy of a Resolution adopted by the Lafourche Parish Communications District at a meeting held on the **3rd day of June 2021** at which meeting a quorum was present and voted and that said Resolution is now in full force and effect.

WITNESS MY HAND AND SIGNATURE, this 3rd day of June 2021.

Deborah Gautreaux, Secretary / Treasurer





Month	Number of Calls	Percentage (%)	Cumulative (%)
2021 - January	5,307	100.00	100.00
	5,307	100.00	

*

Lafourche Parish Communications District E-9911 Separations Separa


VOIP

Class of Service:

Call Volume per Month

To: 01/31/2021 23:59:59

Number of Calls : 39



2021 - January

Month	Number of Calls	Percentage (%)	Cumulative (%)
2021 - January	39	100.00	100.00
	39	100.00	

*

Lafourche Parish Communications District E-911 Sevential Strict E-911 Sevential Strict Seve


WPH1

Class of Service:

Call Volume per Month

To: 01/31/2021 23:59:59

Number of Calls : 448



2021 - January

<u>Month</u>	Number of Calls	Percentage (%)	Cumulative (%)
2021 - January	448	100.00	100.00
	448	100.00	


*

Lafourche Parish Communications District From: 01/01/2021 00:00:00 To: PSAP: PowerLocate, Undefined Line Group/Pool: LG - 9-1-1 WPH2 Class of Service:

Call Volume per Month

01/31/2021 23:59:59

Number of Calls : 2,073



2021 - January

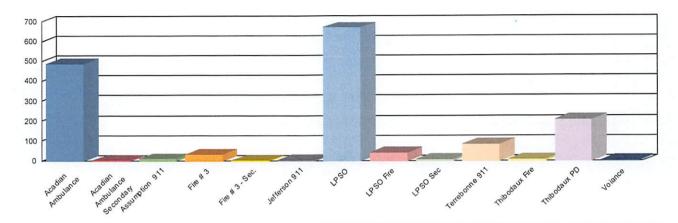
Month	Number of Calls	Percentage (%)	Cumulative (%)
2021 - January	2,073	100.00	100.00
	2,073	100.00	



Call Transfer Volume per Agency

From:	01/01/2021 00:00:00	To:	01/31/2021 23:59:59
PSAP:	PowerLocate, Undefined	i	
Agency:	Sec., Grand Isle, Jeffers Commission - Harbor, S	on 911, Lar O Fire, St C	lance Secondary, Assumption 911, Fire # 3, Fire # 3 - iguage Line, LPSO, LPSO Fire, LPSO Sec, Port charles 911, St James - C, Terrebonne 911, Thibodaux Fire, p, Thibodaux PD SEC, Troop C temp, Voiance

Number of Transfers : 1,545




Agency	Number of Calls	Transferred	Percentage (%)
Acadian Ambulance	474	484	31.33
Acadian Ambulance Secondary	1	1	0.06
Assumption 911	11	11	0.71
Fire # 3	30	30	1.94
Fire # 3 - Sec.	1	1	0.06
Jefferson 911	3	3	0.19
LPSO	663	668	43.24
LPSO Fire	43	43	2.78
LPSO Sec	7	7	0.45
Terrebonne 911	82	82	5.31
Thibodaux Fire	7	7	0.45
Thibodaux PD	206	206	13.33
Voiance	2	2	0.13
		1,545	

Lafourche Parish Communications District From: 02/01/2021 00:00:00 To: 02/28/2021 23:59:59 PSAP: PowerLocate, Undefined

Call Volume per Month

Number of Calls : 5,024



Month	Number of Calls	Percentage (%)	Cumulative (%)
2021 - February	5,024	100.00	100.00
	5,024	100.00	



LG - 9-1-1

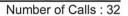
VOIP


Line Group/Pool:

Class of Service:

Call Volume per Month

To: 02/28/2021 23:59:59





 Month
 Number of Calls
 Percentage (%)
 Cumulative (%)

 2021 - February
 32
 100.00
 100.00

 32
 100.00
 100.00
 100.00

*

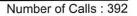



WPH1

Class of Service:

Call Volume per Month

To: 02/28/2021 23:59:59





2021 - February

Month	Number of Calls	Percentage (%)	Cumulative (%)
2021 - February	392	100.00	100.00
	392	100.00	




WPH2

Class of Service:

Call Volume per Month

To: 02/28/2021 23:59:59





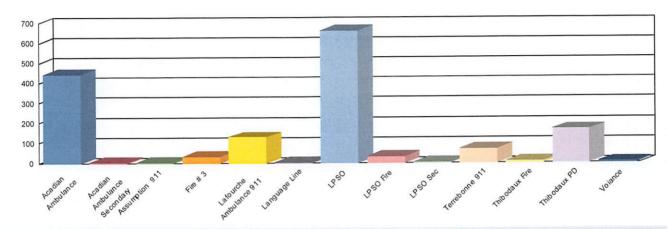
Month	Number of Calls	Percentage (%)	Cumulative (%)
2021 - February	1,957	100.00	100.00
	1,957	100.00	



Call Transfer Volume per Agency


From:	02/01/2021 00:00:00	То:	02/28/2021 23:59:59
PSAP:	PowerLocate, Undefined		
Agency:	Sec., Grand Isle, Lafourc Fire, LPSO Sec, LSP I, F	che Amb Sec., Lafourche Ami Port Commission - Harbor, S	Assumption 911, Fire # 3, Fire # 3 - bulance 911, Language Line, LPSO, LPSO O Fire, St Charles 911, Terrebonne 911, Thibodaux PD SEC, Troop C temp,

Number of Transfers : 1,560




Agency	Number of Calls	Transferred	Percentage (%)
Acadian Ambulance	439	443	28.40
Acadian Ambulance Secondary	4	4	0.26
Assumption 911	4	4	0.26
Fire # 3	33	33	2.12
Lafourche Ambulance 911	129	129	8.27
Language Line	2	2	0.13
LPSO	651	659	42.24
LPSO Fire	31	31	1.99
LPSO Sec	3	3	0.19
Terrebonne 911	69	69	4.42
Thibodaux Fire	10	10	0.64
Thibodaux PD	166	167	10.71
Voiance	4	6	0.38
		1,560	

Lafourche Parish Communications District Call Volume per Month E-9911 Call Volume per Month Sepender Sepender 02/01/2021 00:00:00 PowerLocate, Undefined To: 02/28/2021 23:59:59 Number of Calls : 5,024





Month	Number of Calls	Percentage (%)	Cumulative (%)
2021 - February	5,024	100.00	100.00
	5,024	100.00	



Month	Number of Calls	Percentage (%)	Cumulative (%)
2021 - January	5,307	100.00	100.00
	5,307	100.00	

2021 - January





Month	Number of Calls	Percentage (%)	Cumulative (%)
2021 - March	5,599	100.00	100.00
	5,599	100.00	

Lafourche Parish Communications District E-9911 Separation Separat


VOIP

Class of Service:

Call Volume per Month

To: 03/31/2021 23:59:59

Number of Calls : 41




Month	Number of Calls	Percentage (%)	Cumulative (%)
2021 - March	41	100.00	100.00
	41	100.00	

Lafourche Parish Communications District 03/31/2021 23:59:59 From: 03/01/2021 00:00:00 To: PSAP: PowerLocate, Undefined Line Group/Pool: LG - 9-1-1 Class of Service: WPH1


Call Volume per Month

Number of Calls : 474



Month	Number of Calls	Percentage (%)	Cumulative (%)
2021 - March	474	100.00	100.00
	474	100.00	

Lafourche Parish Communications District **Call Volume per Month** 03/31/2021 23:59:59 03/01/2021 00:00:00 To: From: PSAP: PowerLocate, Undefined Line Group/Pool: LG - 9-1-1 Class of Service: WPH2 Number of Calls : 2,328



2021 -	March
--------	-------

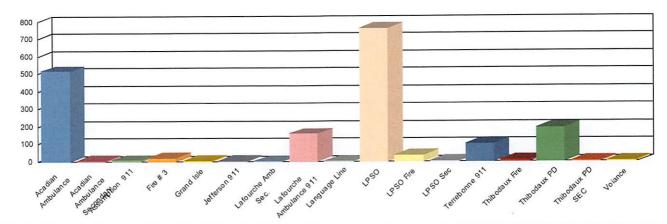
Month	Number of Calls	Percentage (%)	Cumulative (%)
2021 - March	2,328	100.00	100.00
	2,328	100.00	



Call Transfer Volume per Agency

From:	03/01/2021 00:00:00	То:	03/31/2021 23:59:59
PSAP:	PowerLocate, Undefined		
Agency:	Sec., Grand Isle, Jefferso LPSO, LPSO Fire, LPSO	on 911, Lafourche Amb Sec., 9 Sec, Port Commission - Har	Assumption 911, Fire # 3, Fire # 3 - Lafourche Ambulance 911, Language Line, bor, SO Fire, St Charles 911, St James - EC, Thibodaux PD, Thibodaux PD SEC,

Number of Transfers : 1,819




Agency	Number of Calls	Transferred	Percentage (%)
Acadian Ambulance	512	515	28.31
Acadian Ambulance Secondary	2	2	0.11
Assumption 911	7	7	0.38
Fire # 3	22	22	1.21
Grand Isle	3	3	0.16
Jefferson 911	5	5	0.27
Lafourche Amb Sec.	1	1	0.05
Lafourche Ambulance 911	154	158	8.69
Language Line	1	1	0.05
LPSO	757	759	41.73
LPSO Fire	35	35	1.92
LPSO Sec	3	3	0.16
Terrebonne 911	100	102	5.61
Thibodaux Fire	9	9	0.49
Thibodaux PD	190	191	10.50
Thibodaux PD SEC	4	4	0.22
Voiance	2	2	0.11
		1,819	



Call Volume per Month

To: 03/31/2021 23:59:59


Number of Calls : 3,118



Month	Number of Calls	Percentage (%)	Cumulative (%)
2021 - March	3,118	100.00	100.00
	3,118	100.00	

_

Lafourche Parish Communications District E-911 SEP From: PSAP: D4/01/2021 00:000 PowerLocate, Undefined Call Volume per Month




Month	Number of Calls	Percentage (%)	Cumulative (%)
2021 - April	5,753	100.00	100.00
	5,753	100.00	

Lafourche Parish Communications District From: O4/01/2021 00:00:00 To PSAP: PowerLocate, Undefined Line Group/Pool: LG - 9-1-1 Class of Service: VOIP VOIP VOIP

Call Volume per Month

To: 04/30/2021 23:59:59

Number of Calls : 40



<u>Month</u>	Number of Calls	Percentage (%)	Cumulative (%)
2021 - April	40	100.00	100.00
	40	100.00	

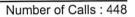



WPH1

Class of Service:

Call Volume per Month

To: 04/30/2021 23:59:59





2021 - April

Month	Number of Calls	Percentage (%)	Cumulative (%)
2021 - April	448	100.00	100.00
	448	100.00	

*


Lafourche Parish Communications District 04/01/2021 00:00:00 From: PSAP: PowerLocate, Undefined Line Group/Pool: LG - 9-1-1 WPH2

Class of Service:

Call Volume per Month

04/30/2021 23:59:59 To:

Number of Calls : 2,323



2021 - April

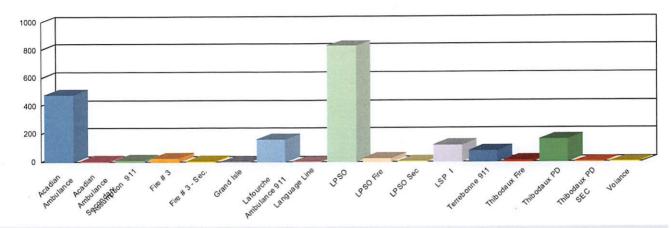
Month	Number of Calls	Percentage (%)	Cumulative (%)
2021 - April	2,323	100.00	100.00
	2,323	100.00	



Call Transfer Volume per Agency

From:	04/01/2021 00:00:00	To:	04/30/2021 23:59:59
PSAP:	PowerLocate, Undefined		
Agency:	Sec., Grand Isle, Lafourc	he Amb Se	lance Secondary, Assumption 911, Fire # 3, Fire # 3 - c., Lafourche Ambulance 911, Language Line, LPSO, LPSO ission - Harbor, SO Fire, St Charles 911, Terrebonne 911,
			C, Thibodaux PD, Thibodaux PD SEC, Voiance

Number of Transfers : 1,913



Agency	Number of Calls	Transferred	Percentage (%)
Acadian Ambulance	472	480	25.09
Acadian Ambulance Secondary	3	3	0.16
Assumption 911	14	14	0.73
Fire # 3	23	23	1.20
Fire # 3 - Sec.	3	3	0.16
Grand Isle	2	2	0.10
Lafourche Ambulance 911	159	160	8.36
Language Line	1	1	0.05
LPSO	823	826	43.18
LPSO Fire	24	24	1.25
LPSO Sec	5	5	0.26
LSP I	119	121	6.33
Terrebonne 911	79	80	4.18
Thibodaux Fire	11	11	0.58
Thibodaux PD	158	158	8.26
Thibodaux PD SEC	1	1	0.05
Voiance	1	1	0.05
		1,913	

Lafourche Parish Communications District E-911 SEGEO SYSTEM

PowerLocate, Undefined

LG - 9-1-1


PSAP:

Line Group/Pool:

Call Volume per Month

To: 04/30/2021 23:59:59






2021 - April

<u>Month</u>	Number of Calls	Percentage (%)	Cumulative (%)
2021 - April	3,098	100.00	100.00
	3,098	100.00	

Lafourche Parish Communications District 05/01/2021 00:00:00 05/31/2021 23:59:59 From: To: PSAP: PowerLocate, Undefined

Call Volume per Month

Number of Calls : 6,395



Month	Number of Calls	Percentage (%)	Cumulative (%)
2021 - May	6,395	100.00	100.00
	6,395	100.00	




VOIP

Class of Service:

Call Volume per Month

To: 05/31/2021 23:59:59



2021 - May

<u>Month</u>	Number of Calls	Percentage (%)	Cumulative (%)
2021 - May	32	100.00	100.00
	32	100.00	




WPH1

Class of Service:

Call Volume per Month

To: 05/31/2021 23:59:59





2021 - May

Month	Number of Calls	Percentage (%)	Cumulative (%)
2021 - May	490	100.00	100.00
	490	100.00	

Lafourche Parish Communications District E-911 Separation Separati

LG - 9-1-1

WPH2


Line Group/Pool:

Class of Service:

Call Volume per Month

To: 05/31/2021 23:59:59

Number of Calls : 2,669



2021 - May

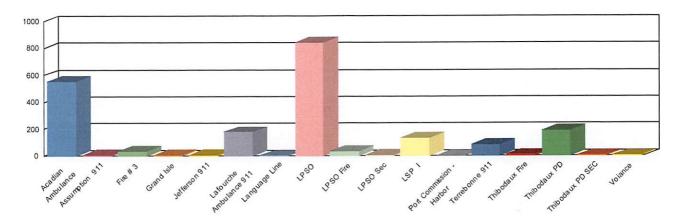
Month	Number of Calls	Percentage (%)	Cumulative (%)
2021 - May	2,669	100.00	100.00
	2,669	100.00	



Call Transfer Volume per Agency

From:	05/01/2021 00:00:00	То:	05/31/2021 23:59:59
PSAP:	PowerLocate, Undefined		
Agency:	Sec., Grand Isle, Jefferso LPSO, LPSO Fire, LPSO	on 911, Lafourche Amb Sec., Sec, LSP I, Port Commissio	Assumption 911, Fire # 3, Fire # 3 - Lafourche Ambulance 911, Language Line, on - Harbor, SO Fire, St Charles 911, , Thibodaux PD, Thibodaux PD SEC,

Number of Transfers : 2,077




Agency	Number of Calls	Transferred	Percentage (%)
Acadian Ambulance	550	553	26.62
Assumption 911	7	7	0.34
Fire # 3	33	33	1.59
Grand Isle	4	4	0.19
Jefferson 911	5	6	0.29
Lafourche Ambulance 911	177	177	8.52
Language Line	2	2	0.10
LPSO	843	844	40.64
LPSO Fire	31	31	1.49
LPSO Sec	6	6	0.29
LSP I	130	131	6.31
Port Commission - Harbor	1	1	0.05
Terrebonne 911	82	82	3.95
Thibodaux Fire	9	9	0.43
Thibodaux PD	187	187	9.00
Thibodaux PD SEC	2	2	0.10
Voiance	2	2	0.10
		2,077	



Call Volume per Month

To: 05/31/2021 23:59:59






2021 - May

<u>Month</u>	Number of Calls	Percentage (%)	Cumulative (%)
2021 - May	3,517	100.00	100.00
	3,517	100.00	

Lafourche Parish Communications District Call Volume per Month E-9911 Call Volume per Month Sevente S



Month	Number of Calls	Percentage (%)	Cumulative (%)
2021 - June	6,044	100.00	100.00
	6,044	100.00	

Lafourche Parish Communications District E-911 September 2015 Sept

LG - 9-1-1

VOIP


Line Group/Pool:

Class of Service:

Call Volume per Month

To: 06/30/2021 23:59:59

Number of Calls : 44



 Month
 Number of Calls
 Percentage (%)
 Cumulative (%)

 2021 - June
 44
 100.00
 100.00

 44
 100.00
 100.00
 100.00




WPH1

Class of Service:

Call Volume per Month

To: 06/30/2021 23:59:59



2021 - June

Month	Number of Calls	Percentage (%)	Cumulative (%)
2021 - June	468	100.00	100.00
	468	100.00	

Lafourche Parish Communications District E9911 Separate Second Se


WPH2

Class of Service:

Call Volume per Month

To: 06/30/2021 23:59:59

Number of Calls : 2,469



2021 - June

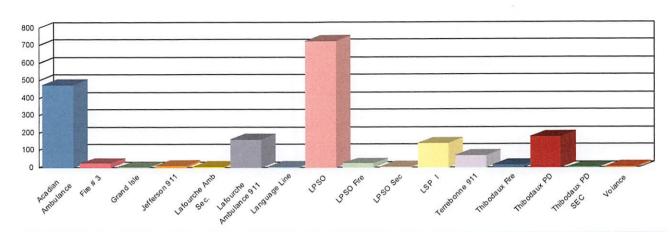
Month	Number of Calls	Percentage (%)	Cumulative (%)
2021 - June	2,469	100.00	100.00
	2,469	100.00	



Call Transfer Volume per Agency

From:	06/01/2021 00:00:00	То:	06/30/2021 23:59:59
PSAP:	PowerLocate, Undefined		
Agency:	Acadian Ambulance, Acadian Ambulance Secondary, Fire # 3, Fire # 3 - Sec., Grand Isle, Jefferson 911, Lafourche Amb Sec., Lafourche Ambulance 911, Language Line, LPSO, LPSO Fire, LPSO Sec, LSP I, Port Commission - Harbor, SO Fire, St Charles 911, Terrebonne 911, Thibodaux Fire, Thibodaux Fire SEC, Thibodaux PD, Thibodaux PD SEC, Voiance		

Number of Transfers : 1,821




Agency	Number of Calls	Transferred	Percentage (%)
Acadian Ambulance	472	473	25.97
Fire # 3	23	23	1.26
Grand Isle	1	1	0.05
Jefferson 911	8	8	0.44
Lafourche Amb Sec.	2	2	0.11
Lafourche Ambulance 911	160	162	8.90
Language Line	3	3	0.16
LPSO	719	722	39.65
LPSO Fire	23	23	1.26
LPSO Sec	2	2	0.11
LSP I	139	141	7.74
Terrebonne 911	67	67	3.68
Thibodaux Fire	13	13	0.71
Thibodaux PD	177	177	9.72
Thibodaux PD SEC	1	1	0.05
Voiance	3	3	0.16
		1,821	



Call Volume per Month


To: 06/30/2021 23:59:59





2021 - June

Month	Number of Calls	Percentage (%)	Cumulative (%)
2021 - June	3,237	100.00	100.00
	3,237	100.00	



Month	Number of Calls	Percentage (%)	Cumulative (%)
2021 - July	6,453	100.00	100.00
	6,453	100.00	




VOIP

Class of Service:

Call Volume per Month

To: 07/31/2021 23:59:59





2021 - July

Month	Number of Calls	Percentage (%)	Cumulative (%)
2021 - July	39	100.00	100.00
	39	100.00	

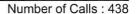
*




Class of Service:

Call Volume per Month

To: 07/31/2021 23:59:59





Month	Number of Calls	Percentage (%)	Cumulative (%)
2021 - July	438	100.00	100.00
	438	100.00	

Lafourche Parish Communications District E 9911 September 2015 Sep


WPH2

Class of Service:

Call Volume per Month

To: 07/31/2021 23:59:59

Number of Calls : 2,701



2021 - July

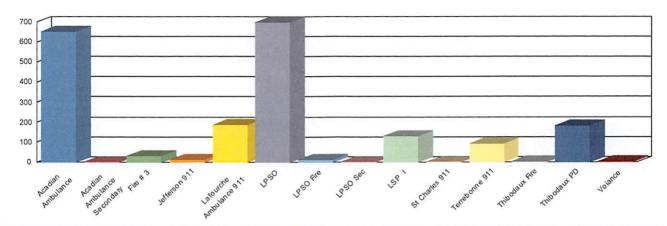
<u>Month</u>	Number of Calls	Percentage (%)	Cumulative (%)	
2021 - July	2,701	100.00	100.00	
	2,701	100.00		



Call Transfer Volume per Agency

Line Group/Pool:	LG - 9-1-1		
			, Thibodaux PD, Thibodaux PD SEC, Voiance
	service and served a service of a service se		ssion - Harbor, SO Fire, St Charles 911, Terrebonne 911,
Agency.	A CONTRACTOR OF A CONTRACT		Lafourche Ambulance 911, Language Line, LPSO, LPSO
Agency:	Acadian Ambulance Ac	adian Ambul	ance Secondary, Fire # 3, Fire # 3 - Sec., Grand Isle,
PSAP:	PowerLocate, Undefined	F	
From:	07/01/2021 00:00:00	To:	07/31/2021 23:59:59

Number of Transfers : 2,010




Agency	Number of Calls	Transferred	Percentage (%)
Acadian Ambulance	640	652	32.44
Acadian Ambulance Secondary	1	1	0.05
Fire # 3	30	30	1.49
Jefferson 911	12	12	0.60
Lafourche Ambulance 911	186	186	9.25
LPSO	697	699	34.78
LPSO Fire	14	14	0.70
LPSO Sec	1	1	0.05
LSP I	130	131	6.52
St Charles 911	1	1	0.05
Terrebonne 911	92	92	4.58
Thibodaux Fire	5	5	0.25
Thibodaux PD	183	183	9.10
Voiance	3	3	0.15
		2,010	

Lafourche Parish Communications District E-911 Sevent and the sevent state of the seve

Call Volume per Month

To: 07/31/2021 23:59:59



<u>Month</u>	Number of Calls	Percentage (%)	Cumulative (%)
2021 - July	3,504	100.00	100.00
	3,504	100.00	


*

Lafourche Parish Communications District E-911 September 2015 Sept

Call Volume per Month

To: 08/31/2021 23:59:59

Number of Calls : 5,992



Month	Number of Calls	Percentage (%)	Cumulative (%)	
2021 - August	5,992	100.00	100.00	
	5,992	100.00		

Lafourche Parish Communications District E9911 Separate Sector Sector Sector Babel District Sector S


VOIP

Class of Service:

Call Volume per Month

To: 08/31/2021 23:59:59

Number of Calls : 24



2021 - August

Month	Number of Calls	Percentage (%)	Cumulative (%)
2021 - August	24	100.00	100.00
	24	100.00	

08/01/2021 00:00:00

LG - 9-1-1

WPH1

PowerLocate, Undefined

From:

PSAP:


Line Group/Pool:

Class of Service:

Call Volume per Month

To: 08/31/2021 23:59:59

Number of Calls : 383



2021 - August

Month	Number of Calls	Percentage (%)	Cumulative (%)
2021 - August	383	100.00	100.00
	383	100.00	

Power MIS® Call Volume per [Period] - [Month]

Lafourche Parish Communications District E-911 SEPSP: 08/01/2021 00:00:00 PowerLocate, Undefined

LG - 9-1-1

WPH2


Line Group/Pool:

Class of Service:

Call Volume per Month

To: 08/31/2021 23:59:59

Number of Calls : 2,582



2021 - August

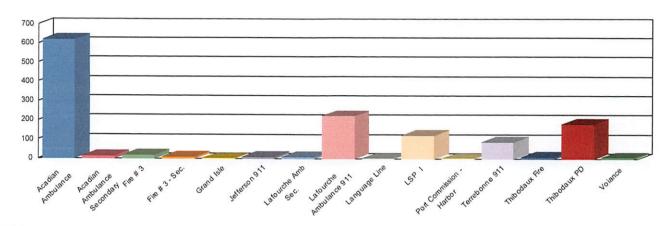
<u>Month</u>	Number of Calls	Percentage (%)	Cumulative (%)
2021 - August	2,582	100.00	100.00
	2,582	100.00	



Call Transfer Volume per Agency

From:	08/01/2021 00:00:00	To:	08/31/2021 23:59:59
PSAP:	PowerLocate, Undefined		
Line Group/Pool:	LG - 9-1-1		
Agency:	Jefferson 911, Lafourche	Amb Sec. O Fire, St (ulance Secondary, Fire # 3, Fire # 3 - Sec., Grand Isle, , Lafourche Ambulance 911, Language Line, LSP I, Port Charles 911, Terrebonne 911, Thibodaux Fire, Thibodaux Fire) SEC, Voiance

Number of Transfers : 1,314




Agency	Number of Calls	Transferred	Percentage (%)
Acadian Ambulance	617	621	47.26
Acadian Ambulance Secondary	15	15	1.14
Fire # 3	19	19	1.45
Fire # 3 - Sec.	7	9	0.68
Grand Isle	1	1	0.08
Jefferson 911	8	9	0.68
Lafourche Amb Sec.	9	9	0.68
Lafourche Ambulance 911	222	223	16.97
Language Line	1	1	0.08
LSP I	120	121	9.21
Port Commission - Harbor	1	1	0.08
Terrebonne 911	87	87	6.62
Thibodaux Fire	9	9	0.68
Thibodaux PD	182	183	13.93
Voiance	5	6	0.46
		1,314	




Call Volume per Month

To: 08/31/2021 23:59:59

Number of Calls : 3,264



<u>Month</u>	Number of Calls	Percentage (%)	Cumulative (%)
2021 - August	3,264	100.00	100.00
	3,264	100.00	



2021 - September

Number of Calls

9,078

9,078

Percentage (%)

100.00

100.00

0


Month

2021 - September

Cumulative (%)

100.00

Lafourche Parish
communications DistrictCall Volume per MonthE-9919Call Volume per MonthE-9919Call Volume per MonthE-9919Call Volume per MonthForm:
PSAP:
Line Group/Pool:
Line Group/Po



2021 - September

Month	Number of Calls	Percentage (%)	Cumulative (%)
2021 - September	31	100.00	100.00
	31	100.00	

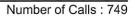



WPH1

Class of Service:

Call Volume per Month

To: 09/30/2021 23:59:59





2021 - September

Month	Number of Calls	Percentage (%)	Cumulative (%)
2021 - September	749	100.00	100.00
	749	100.00	

Lafourche Parish Communications District E-911 September 2010 September 2010 District 2010 September 2010 District 2010 District

LG - 9-1-1

WPH2


Line Group/Pool:

Class of Service:

Call Volume per Month

To: 09/30/2021 23:59:59

Number of Calls : 3,811



2021 - September

Month	Number of Calls	Percentage (%)	Cumulative (%)
2021 - September	3,811	100.00	100.00
	3,811	100.00	

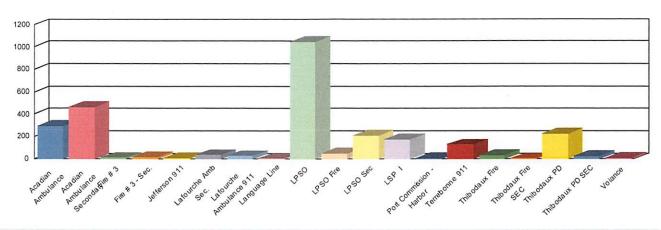
.



Call Transfer Volume per Agency

From:	09/01/2021 00:00:00	То:	09/30/2021 23:59:59
PSAP:	PowerLocate, Undefined	I	
Agency:	Jefferson 911, Lafourche Fire, LPSO Sec, LSP I,	e Amb Sec. Port Comm	Ilance Secondary, Fire # 3, Fire # 3 - Sec., Grand Isle, , Lafourche Ambulance 911, Language Line, LPSO, LPSO nission - Harbor, SO Fire, St Charles 911, Terrebonne 911, C, Thibodaux PD, Thibodaux PD SEC, Voiance
Line Group/Pool:	LG - 9-1-1		

Number of Transfers : 2,747




Agency	Number of Calls	Transferred	Percentage (%)
Acadian Ambulance	292	294	10.70
Acadian Ambulance Secondary	462	463	16.85
Fire # 3	10	10	0.36
Fire # 3 - Sec.	17	17	0.62
Jefferson 911	3	3	0.11
Lafourche Amb Sec.	36	36	1.31
Lafourche Ambulance 911	27	28	1.02
Language Line	2	2	0.07
LPSO	1,036	1,044	38.01
LPSO Fire	51	51	1.86
LPSO Sec	182	208	7.57
LSP I	174	177	6.44
Port Commission - Harbor	3	3	0.11
Terrebonne 911	127	129	4.70
Thibodaux Fire	30	30	1.09
Thibodaux Fire SEC	2	2	0.07
Thibodaux PD	218	223	8.12
Thibodaux PD SEC	18	22	0.80
Voiance	5	5	0.18
		2,747	

Lafourche Parish Communications District E9911 Separations Separat

Call Volume per Month

To: 09/30/2021 23:59:59

Number of Calls : 4,930



<u>Month</u>	Number of Calls	Percentage (%)	Cumulative (%)
2021 - September	4,930	100.00	100.00
	4,930	100.00	



2021 - October

Number of Calls

7,137 **7,137** Percentage (%)

100.00

100.00

5000

0

Month

2021 - October

Cumulative (%)

100.00

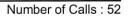



VOIP

Class of Service:

Call Volume per Month

10/31/2021 23:59:59 To:





2021 - October

Month	Number of Calls	Percentage (%)	Cumulative (%)
2021 - October	52	100.00	100.00
	52	100.00	

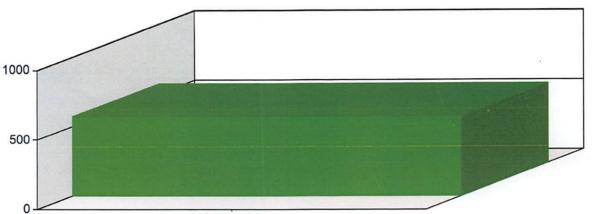
*

Lafourche Parish Communications District Egggin Babar Babar

Call Volume per Month

To: 10/31/2021 23:59:59

Number of Calls : 573



2021 - October


Month	Number of Calls	Percentage (%)	Cumulative (%)
2021 - October	573	100.00	100.00
	573	100.00	

Lafourche Parish Communications District Egggggg Babar Babar System From: 10/01/2021 00:00:00 To: PSAP: DowerLocate, Undefined Lie Group/Pool: LG - 9-1-1 Class of Service: WPH2 WH2 Mage: Communication of the service

Call Volume per Month

To: 10/31/2021 23:59:59

Number of Calls : 2,820



2021 - October

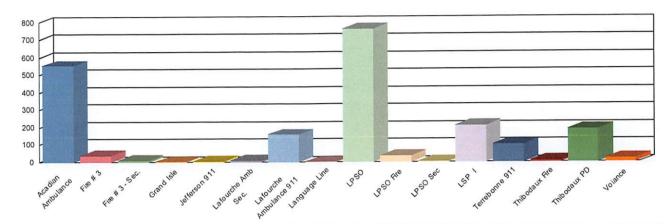
<u>Month</u>	Number of Calls	Percentage (%)	Cumulative (%)
2021 - October	2,820	100.00	100.00
	2,820	100.00	



Call Transfer Volume per Agency

From:	10/01/2021 00:00:00	To:	10/31/2021 23:59:59
PSAP:	PowerLocate, Undefined	Î.	
Line Group/Pool:	LG - 9-1-1		
Agency:	Jefferson 911, Lafourche Fire, LPSO Sec, LSP I,	Amb Sec., Port Comm	lance Secondary, Fire # 3, Fire # 3 - Sec., Grand Isle, Lafourche Ambulance 911, Language Line, LPSO, LPSO ission - Harbor, SO Fire, St Charles 911, Terrebonne 911, C, Thibodaux PD, Thibodaux PD SEC, Voiance

Number of Transfers : 2,097




Agency	Number of Calls	Transferred	Percentage (%)
Acadian Ambulance	552	552	26.32
Fire # 3	37	37	1.76
Fire # 3 - Sec.	8	8	0.38
Grand Isle	1	1	0.05
Jefferson 911	6	6	0.29
Lafourche Amb Sec.	11	11	0.52
Lafourche Ambulance 911	158	158	7.53
Language Line	1	1	0.05
LPSO	753	760	36.24
LPSO Fire	35	35	1.67
LPSO Sec	3	3	0.14
LSP I	207	208	9.92
Terrebonne 911	101	101	4.82
Thibodaux Fire	10	10	0.48
Thibodaux PD	188	188	8.97
Voiance	17	18	0.86
		2,097	



Call Volume per Month

To: 10/31/2021 23:59:59





Month	Number of Calls	Percentage (%)	Cumulative (%)
2021 - October	3,784	100.00	100.00
	3,784	100.00	