NOTICE OF PUBLIC MEETING



LAFOURCHE PARISH COMMUNICATIONS DISTRICT

Date:December 6, 2018Time:1:00 p.m.Location:L.P.C.D. PSAP / Conference Room111 Dunkleman Dr.
Raceland, LA 70394

Public Hearing 2019 Proposed Budget

Board meeting will be called to order immediately following the public hearing.

BOARD MEETING AGENDA

- 1.) Meeting called to order
- 2.) Pledge of Allegiance to the Flag
- 3.) Roll call by Valerie Adams
- 4.) Comments from the Public
- 5.) Minutes November 1, 2018 Board Meeting
- 6.) Secretary/Treasurer Report
 - a.) October & November 2018 Financial Reports
 - b.) Proposed 2018 Amended Budget
 - c.) Proposed 2019 Budget
 - d.) Louisiana Legislative Auditor Statewide Agreed-Upon Procedures
- 7.) Building Report
- 8.) New Business
- 9.) Old Business
- 10.) Chairman's Report
- 11.) Administrator's Report
 - a.) October and November PSAP Reports 2018 PSAP Reports
 - b.) 2019 Meeting Dates
- 12.) Comments from Board Members
- 13.) Adjourn

LAFOURCHE PARISH COMMUNICATIONS DISTRICT

4 year term

7 - Member Board RS 33:9103 created Act 1029 / 1999 Legislative Session Ordinances: 1484,1519,1523,1541,1880,1896, and 1904

e-mail: <u>z.sampey@yahoo.com</u>

| BOARD MEMBERS | DATE APPOINTED | TERM EXPIRES |
|---------------------------------------------------------------------------------------------------------------------------------------------------------------------------------------------|-------------------------------------------------------------|-------------------------------------------------------|
| Sec./ Treas. Deborah G. Gautreaux P.O. Box 489 129 West 33 rd St. | 10/26/04 | 10/26/08 South Lafourche |
| Cut Off, LA 70345 798-7259 hm, 632-7192 wk 637-1664 or 291-1664 cell e-mail: <u>lad1@viscom.net</u> | re-appt 10/14/08 re-appt 11/13/2012 re-appt 1/10/2017 | 10/13/2012 11/12/2016 1/9/2021 |
| Administrator Lafourche Ambulance Distrie Vice Chairman Christopher "Chris" Boudre 743 Highway 20 | | 1/13/09 Lafourche Parish Council |
| Thibodaux, LA 70301 633-2147 hm 537-7603, 532-8174 wk, 63 | re-appt 9/23/08 7-5195 cell | 9/23/2012 |
| e-mail: <u>chrisb@lafourchegov.org</u> Lafourche Parish Council EOC Manager | re-appt 9/24/2012 re-appt 9/26/2017 | 9/23/2016 9/27/2021 |
| Mark Fontenot 113 Alma St | 11/6/04 | 11/6/08 North Lafourche |
| Thibodaux, LA 70301 447-8732 hm, 448-0618 wk, 448-0619 fax e-mail: <u>stjohn410@hotmail.com</u> | re-appt 3/10/09 re-appt 3/26/2013 re-appt 3/14/2017 | 3/9/2013 3/25/2017 3/13/2021* |
| Tom Simons 210 Davis Drive Thibodaux, LA 70301 448-5865 wk, 287-1745 cell e-mail: t.simons@ci.thibodaux.la.us City of Thibodaux/Emergency Preparednes | 9/22/2015 s/Risk Manager | 9/22/2019 City of Thibodaux |
| Chairman Reggie Pitre 2124 S Alex Plaisance Blvd Golden Meadow, LA 70357 475-5213 or 379-6433 cell e-mail: <u>chief@townofgoldenmeadow.com</u> Chief - Town of Golden Meadow | 9/11/2012 re-appt 12/13/2016 | 9/10/2016 12/12/2020 Town of Golden Meadow |
| Eric Benoit 338 Myrtle Drive Lockport, LA 70374 wk 532-8174 cell 985-709-1900 e-mail: <u>ericb@lafourchegov.org</u> Employed Lafourche Parish Council | April 24, 2012 re-appt April 12, 2016 | April 23, 2016 April 11, 2020 Central Lafourche |
| Zina Sampey 720 Seventh St Lockport, LA 70374 | 9/12/17 | 9/11/2021 Town of Lockport |



Lafourche Parish Communications District

P.O. Box 1157, Raceland, LA 70394 Phone (985) 537-3580 Fax (985) 537-6906

Lafourche Parish Communications District 2018 Meeting Dates <u>Meeting Time: 1:00 PM</u> Location: Lafourche Parish Communications District 111 Dunkleman Drive Raceland, LA 70394

Thursday, January 4, 2018 Rescheduled January 9, 2018 Thursday, April 5, 2018 Thursday, July 5, 2018 Rescheduled to June 28, 2018 Rescheduled to August 16, 2018 Thursday, October 4, 2018 Rescheduled to October 25, 2018 Rescheduled to November 1, 2018 Thursday, December 6, 2018

Lafourche Parish Communications District Board 2018 Meeting Attendance

| Board Member | Jan. | April | July | Oct | Dec |
|----------------------------------------------|-----------------|-----------------|------------------|-------------------------------------------------------------|------------------|
| Date of Meeting | <u>1/9/2017</u> | <u>4/5/2018</u> | <u>8/16/2018</u> | <mark>10/4/2018</mark> Res. 10/24/2018 Res. 11/1/2018 | <u>12/6/2018</u> |
| Debbie Gautreaux South Lafourche | Р | Α | Р | Р | |
| Chris Boudreaux Lafourche Parish Council | Р | Α | Р | Р | |
| Mark Fontenot North Lafourche | Р | Р | Α | Р | |
| Eric Benoit Central Lafourche | Р | Р | Р | Р | |
| Reggie Pitre Town of Golden Meadow | Р | Р | Р | Р | |
| Tom Simons City of Thibodaux | Р | Р | Р | Р | |
| Zina Sampey Town of Lockport | A | Р | Р | Р | |

P / Present

A / Absent



Lafourche Parish Communications District

P.O. Box 1157, Raceland, LA 70394 Phone (985) 435-2105 Fax (985) 537-6906

November 1, 2018 Board Meeting Minutes

Chairman Reggie Pitre called the meeting of the Lafourche Parish Communications District to order at 1:00 PM.

Chairman Pitre led the Pledge of Allegiance.

Chairman Pitre called for Roll Call by Valerie Adams.

Board Members recorded as present:

Chris Boudreaux Mark Fontenot Eric Benoit Reggie Pitre Deborah Gautreaux Tom Simons Zina Sampey

Also Present: Valerie Adams

Chairman Pitre called for Comments from the Public.

No public comments presented.

Chairman Pitre called for Approval of the August 16, 2018 Board Meeting Minutes.

Vice Chairman Chris Boudreaux moved for a motion <u>to accept the August 16, 2018 minutes as written.</u> The motion was seconded by **Mr. Tom Simmons.** No discussion. Motion carried with no dissenting votes.

Chairman Pitre called for the Secretary/Treasurer's Report.

Ms. Deborah Gautreaux presented the July, August and September 2018 financial reports.

Vice Chairman Boudreaux moved for a motion <u>approving the July, August, & September 2018 financial</u> <u>reports as presented</u>. The motion was seconded by **Mr. Mark Fontenot.** No discussion. Motion carried with no dissenting votes.

Ms. Valerie Adams presented the **proposed 2018 Amended Budget and Proposed 2019 Budget. Ms. Adams** asked if any board members had suggestions and stated it will be approved at the December 5, 2018 meeting. A public hearing will be held prior to the meeting for the Proposed 2019 Budget.

Chairman Pitre called for Building Report.

Ms. Adams stated that the drapes were installed in Comm Center.

Chairman Pitre called for New Business.

None.

Chairman Pitre called for New Business.

None.

Chairman Pitre called for Old Business.

None.

Chairman Pitre called for Chairman's Report.

Chairman Pitre asked that everyone stay safe with the upcoming travels for holidays.

Chairman Pitre called for Administrator's Report.

Ms. Adams presented the July, August, & September 2018 PSAP Reports.

Ms. Adams presented the EBS Annual Maintenance Agreement. Discussion.

Mr. Eric Benoit moved for a motion <u>approving the EBS Annual Maintenance Agreement</u>. The motion was seconded by **Vice Chairman Boudreaux**. Motion carried with no dissenting votes.

Chairman Pitre called for Comments from Board Members.

Everyone wished fellow board members Happy Thanksgiving.

Mr. Benoit moved for a motion <u>to adjourn</u>. The motion was seconded by **Vice Chairman Boudreaux**. No discussion. *Motion carried with no dissenting votes*. (Meeting adjourned at 1:10 PM).

Reggie Pitre, - Chairman

Deborah Gautreaux, Secretary/Treasurer

Katie Zeringue, Administrator

11:25 AM 10/26/18

Lafourche Parish Communications District Deposit Detail July through September 2018

| Туре | Num Date | Name | Account | Amount |
|---------|------------|-------------------------------------------|--------------------------------------------|----------------|
| Deposit | 07/03/2018 | | Capital One Invest | 11,413.46 |
| | | Charter Advanced S | Service Charge - Wi | -10,631.36 |
| | | Mitel Cloud Service | Service Charge - Wi | -10.39 |
| | | Reserve Telecomm | Service Charge - Wi | -771.71 |
| TOTAL | | | | -11,413.46 |
| Deposit | 07/11/2018 | | Capital One Invest | 63,352.67 |
| | | Louisiana Dept. of R | Service Charge Pre | -63,352.67 |
| TOTAL | | | | -63,352.67 |
| Deposit | 07/16/2018 | | Capital One Invest | 3,602.11 |
| | | TEC of Jackson | Service Charge - Wi | -13.86 |
| | | Interface Security S | Service Charge - Wi | -83.16 |
| | | East Ascension Tele | Service Charge - Wi | -3,505.09 |
| TOTAL | | | | -3,602.11 |
| Deposit | 07/23/2018 | | Capital One Invest | 28,522.28 |
| | | Fred Pryor Seminars | Miscellaneous Income | -114.00 |
| | • | Bell South | Service Charge - Wi | -12,360.35 |
| | | Access Point | Service Charge - Wi | -22.50 |
| | | AT&T | Service Charge - Wi | -1.732.50 |
| | | ACN Communicatio | Service Charge - Wi | -3.75 |
| | | Altaworx LLC | Service Charge - Wi | -142.06 |
| | | bandwidth.com Inc | Service Charge - Wi | -86.62 |
| | | Birch Communications | Service Charge - Wi | -1,692,16 |
| | | Charter Advanced S | Service Charge - Wi | -10,571.96 |
| | | Comcast Phone of L | Service Charge - Wi | -655.38 |
| | | Cox Communications | Service Charge - Wi | -17.32 |
| | | DeltaComm | Service Charge - Wi | -73.50 |
| | | Granite Telecommu | Service Charge - Wi | -353.43 |
| | | GreenSky.io LLC | Service Charge - Wi | -35.00 |
| | | Hunt Telecommunic | Service Charge - Wi | -654.50 |
| | | jive Communications icommerce services | Service Charge - Wi Service Charge - Wi | -3.75 -3.50 |
| TOTAL | | | | -28,522.28 |
| Deposit | 07/23/2018 | | Capital One Invest | 2,983.31 |

Page 1

.

•

| 11:25 AM |
|----------|
| 10/26/18 |

Lafourche Parish Communications District Deposit Detail July through September 2018

| Туре | Num | Date | Name | Account | Amount |
|---------|-----|------------|----------------------|---------------------|------------|
| | | | Level 3 Communicat | Service Charge - Wi | -283.50 |
| | | | MetTel of Louisiana | Service Charge - Wi | -173.25 |
| | | | Mitel Cloud Service | Service Charge - Wi | -10.39 |
| | | | Momentum Busines | Service Charge - Wi | -11.14 |
| | | | Momentum Busines | Service Charge - Wi | -6.93 |
| | | | nexVortex | Service Charge - Wi | -3.75 |
| | | | Nextiva, Inc | Service Charge - Wi | -112.00 |
| | | | Reserve Telecomm | Service Charge - Wi | -772.70 |
| | | | Sprint Communicati | Service Charge - Wi | -31.18 |
| | | | universal Telcom | Service Charge - Wi | -24.50 |
| | | | Vonage America | Service Charge - Wi | -486.50 |
| | | | Vonage America | Service Charge - Wi | -783.34 |
| | | | 8x8, Inc | Service Charge - Wi | -284.13 |
| TOTAL | | | | | -2,983.31 |
| Deposit | | 07/23/2018 | | Capital One Invest | 43,984.25 |
| | | | Acadiana Cellular G | Service Charge - Wi | -440.55 |
| | | | Boomerang Wireles | Service Charge - Wi | -23.51 |
| | | | Cause Based Com | Service Charge - Wi | -2.50 |
| | | | Comcast Phone of L | Service Charge - Wi | -42.07 |
| | | | Dialpad, Inc | Service Charge - Wi | -3.46 |
| | | | GreatCall Inc | Service Charge - Wi | -185.00 |
| | | | Houma Thibodaux C | Service Charge - Wi | -40.036.86 |
| | | | Hughes Network Sy | Service Charge - Wi | -8.42 |
| | | | Lafavette MSA LP (| Service Charge - Wi | -209.14 |
| | | | Louisiana RSA No 7 | Service Charge - Wi | -147.26 |
| | | | Louisiana RSA No 8 | Service Charge - Wi | -217.80 |
| | | | New Cingular Wirele | Service Charge - Wi | -2,622.26 |
| | | | Ready Wireless, LLC | Service Charge - Wi | -3.15 |
| | | | republic wireless | Service Charge - Wi | -8.41 |
| | | | Spectotel Inc | Service Charge - Wi | -13.86 |
| TOTAL | | | | | -43,964.25 |
| Deposit | | 07/23/2018 | | Capital One Invest | 64,721.34 |
| | | | Sprint Spectrum dba | Service Charge - Wi | -1,472.62 |
| | | | Sprint Communicati | Service Charge - Wi | -6,191.21 |
| | | | TING Inc | Service Charge - Wi | -8.75 |
| | | | T Mobile West Corp | Service Charge - Wi | -110.14 |
| | | | T-Mobile Central LLC | Service Charge - Wi | -1,556.78 |
| | | | Verizon Wireless (V | Service Charge - Wi | -55,381.84 |
| TOTAL | | | | | -64,721.34 |

11:25 AM 10/26/18

Lafourche Parish Communications District Deposit Detail July through September 2018

| | Type Num | Date | Name | Account | Amount |
|-------|----------|------------|-----------------------------------------------------------------|-------------------------------------------------------------------|----------------------------|
| Depos | sit | 07/23/2018 | | Capital One Invest | 116.82 |
| | | | Globalstar USA LLC megapath Corporation ymax Communicatio | Service Charge - Wi Service Charge - Wi Service Charge - Wi | -12.62 -13.86 -90.34 |
| TOTAL | L | | | | -116.82 |
| Depos | it | 07/31/2018 | | JPMorgan Chase B | 27.83 |
| | | | | Interest Earnings | -27.83 |
| ΤΟΤΑΙ | - | | | | -27.83 |
| Depos | it | 07/31/2018 | | Capital One Bond | 12.56 |
| | | | | Interest Earnings | -12.56 |
| ΤΟΤΑΙ | - | | | | -12.56 |
| Depos | it | 07/31/2018 | | Capital One Invest | 7.97 |
| | | | | Interest Earnings | -7.97 |
| TOTAL | - | | | | -7.97 |
| Depos | it | 07/31/2018 | | lberia Bank Debt S | 328.53 |
| | | | | Interest Earnings | -328.53 |
| TOTAL | - | | | | -328.53 |
| Depos | it | 07/31/2018 | | Cash-Payroll xxxx1 | 0.92 |
| | | | | Interest Earnings | -0.92 |
| TOTAL | - | | | | -0.92 |
| Depos | it | 07/31/2018 | | Operating Capital | 3.18 |
| | | | | Interest Earnings | -3.18 |
| TOTAL | | | | | -3.18 |

11:25 AM 10/26/18

Lafourche Parish Communications District Deposit Detail July through September 2018

| Туре | Num | Date | Name | Account | Amount |
|---------|-----|------------|---------------------|--------------------------------------------|--------------------|
| Deposit | | 07/31/2018 | | Capital One Invest | 26,523.30 |
| | | | Bell South | Service Charge - Wi | -11,852.62 |
| | | | Access Point | Service Charge - Wi | -22.50 |
| | | | ACN Communicatio | Service Charge - Wi | -2.50 |
| | | | AT&T | Service Charge - Wi | -1,916.14 |
| | | | bandwidth.com Inc | Service Charge - Wi | -93,55 |
| | | | Charter Advanced S | Service Charge - Wi | -10,737,79 |
| | | | Comcast Phone of L | Service Charge - Wi | -648.20 |
| | | | DeltaComm | Service Charge - Wi | -66.50 |
| | | | GreenSky.io LLC | Service Charge - Wi | -35.00 |
| | | | Hunt Telecommunic | Service Charge - Wi | -654.50 |
| | | | iive Communications | Service Charge - Wi | -3.75 |
| | | | icommerce services | Service Charge - Wi | -3.50 |
| | | | Level 3 Communicat | Service Charge - Wi | -371.00 |
| | | | Nextiva, Inc | Service Charge - Wi | -112.00 |
| | | | nexVortex | Service Charge - Wi | -3.75 |
| TOTAL | | | | - | -26,523.30 |
| Deposit | | 07/31/2018 | | Capital One Invest | 4,993.06 |
| | | | Altaworx LLC | Service Charge - Wi | -197.50 |
| | | | East Ascension Tele | Service Charge - Wi | -3,515.49 |
| | | | MCImetro Accesss | Service Charge - Wi | -255.18 |
| | | | Boomerang Wireles | Service Charge - Wi | -22.28 |
| | | | Reserve Telecomm | Service Charge - Wi | -777,15 |
| | | | Sprint Communicati | Service Charge - Wi | -31.18 |
| | | | TEC of Jackson | Service Charge - Wi | -13.86 |
| | | | universal Telcom | Service Charge - Wi | -24.50 |
| | | | 8x8, Inc | Service Charge - Wi | -155.92 |
| TOTAL | | | | | -4,993.06 |
| Deposit | | 07/31/2018 | | Capital One Invest | 55,176.32 |
| | | | Acadiana Cellular G | Service Charge - Wi | -469.01 |
| | | | Cause Based Com | Service Charge - Wi | -3.75 |
| | | | Comcast Phone of L | Service Charge - Wi | -45.79 |
| | | | Globalstar USA LLC | Service Charge - Wi | -13.61 |
| | | | GreatCall Inc | Service Charge - Wi | -185.00 |
| | | | Houma Thibodaux C | Service Charge - Wi | -47,031.82 |
| | | | Hughes Network Sy | Service Charge - Wi | -10.89 |
| | | | | | |
| | | | Lafayette MSA LP (| Service Charge - Wi | -247.50 |
| | | | | Service Charge - Wi Service Charge - Wi | -247.50 -164.59 |

11:25 AM

10/26/18

Lafourche Parish Communications District Deposit Detail July through September 2018

| Туре | Num | Date | Name | Account | Amount |
|---------|-----|------------|----------------------|---------------------|------------|
| | | | Ready Wireless, LLC | Service Charge - Wi | -3.71 |
| | | | republic wireless | Service Charge - Wi | -13.61 |
| | | | Sprint Communicati | Service Charge - Wi | -6,728.29 |
| | | | TING Inc | Service Charge - Wi | -11.25 |
| TOTAL | | | | | -55,176.32 |
| Deposit | | 08/27/2018 | | Capital One Invest | 38,034.24 |
| | | | Lateico | Service Charge - Wi | -34,937.54 |
| | | | Dialpad, Inc | Service Charge - Wi | -3.46 |
| | | | Mitel Cloud Service | Service Charge - Wi | -10.39 |
| | | | Spectotel Inc | Service Charge - Wi | -13.86 |
| | | | Interface Security S | Service Charge - Wi | -83,16 |
| | | | New Cingular Wirele | Service Charge - Wi | -2,952.67 |
| | | | megapath Corporation | Service Charge - Wi | -13.86 |
| | | | Momentum Busines | Service Charge - Wi | -6.93 |
| | | | Momentum Busines | Service Charge - Wi | -12.37 |
| TOTAL | | | | | -38,034.24 |
| Deposit | | 08/31/2018 | | JPMorgan Chase B | 31.51 |
| | | | | Interest Earnings | -31.51 |
| TOTAL | | | | | -31.51 |
| Deposit | | 08/31/2018 | | lberia Bank Debt S | 347.06 |
| | | | | Interest Earnings | -347.06 |
| TOTAL | | | | - | -347.06 |
| Deposit | | 08/31/2018 | | Capital One Invest | 6.87 |
| | | | | Interest Earnings | -6.87 |
| TOTAL | | | | | -6.87 |
| | | | | | |
| Deposit | | 08/31/2018 | | Capital One Bond | 10.81 |
| | | | | Interest Earnings | -10.81 |
| | | | | | |

11:25 AM 10/26/18

Lafourche Parish Communications District Deposit Detail July through September 2018

| Туре | Num | Date | Name | Account | Amount |
|-----------------|-------|------------|---------------------------------------------|--------------------------------------------|-------------------|
| Deposit | | 08/31/2018 | | Operating Capital | 1.8 |
| | | | | Interest Earnings | -1.8 |
| TOTAL | | | | - | , -1.8 |
| Deposit | | 08/31/2018 | | Cash-Payroll xxxx1 | 0.8 |
| | | | | Interest Earnings | -0.8 |
| TOTAL | | | | - | -0.8 |
| General Journal | AJE 7 | 08/31/2018 | | Cash-Payroll xxxx1 | 0.0 |
| | | | | Reconciliation Discr | -0.0 |
| TOTAL | | | | - | -0.0 |
| Deposit | | 09/05/2018 | | Capital One Invest | 2,006.7 |
| | | | Windstream Corpor | Service Charge - Wi | -2,006.7 |
| TOTAL | | | | - | -2,006.7 |
| Deposit | | 09/05/2018 | | Capital One Invest | 3,906.7 |
| | | | Altaworx LLC | Service Charge - Wi | -190.5 |
| | | | East Ascension Tele Interface Security S | Service Charge - Wi Service Charge - Wi | -3,633.0 -83.1 |
| TOTAL | | | | - | -3,906.7 |
| Deposit | | 09/25/2018 | | Capital One Invest | 1,285.4 |
| | | | State of Louisiana D | Miscellaneous Income | -217.2 |
| | | | megapath Corporation | Service Charge - Wi | -13.8 |
| | | | Hunt Telecommunic | Service Charge - Wi | -654.5 |
| | | | Cause Based Com | Service Charge - Wi | -3.7 |
| | | | GreatCall Inc | Service Charge - Wi | -180.0 |
| | | | jive Communications | Service Charge - Wi | -3.7 |
| | | | TING Inc | Service Charge - Wi | -12.5 |
| | | | universal Telcom | Service Charge - Wi | -24.5 |
| | | | Access Point | Service Charge - Wi | -22.5 |
| | | | ACN Communicatio | Service Charge - Wi | -2.5 |
| | | | Boomerang Wireles | Service Charge - Wi | -24.7 |

11:25 AM

10/26/18

Lafourche Parish Communications District Deposit Detail July through September 2018

| Туре | Num Da | e Name | Account | Amount |
|---------|---------|---------------------|-----------------------|------------|
| | | DettaComm | Service Charge - Wi | -66.50 |
| | | Dialpad, Inc | Service Charge - Wi | -3.46 |
| | | Hughes Network Sy | Service Charge - Wi | -9.65 |
| | | icommerce services | Service Charge - Wi | -3.50 |
| | | Lineone, LLC | Service Charge - Wi | -35,00 |
| | | nexVortex | Service Charge - Wi | -3.75 |
| | | Ready Wireless, LLC | Service Charge - Wi | -3.71 |
| TOTAL | | | | -1,285.40 |
| Deposit | 09/25/2 | 18 | Capital One Invest | 12,800.32 |
| | | Reserve Telecomm | Service Charge - Wi | -794,47 |
| | | Charter Advanced S | | -10,765.01 |
| | | Comcast Phone of L | | -638.55 |
| | | Level 3 Communicat | | -346.50 |
| | | Nextiva, Inc | Service Charge - Wi | -112.00 |
| | | TEC of Jackson | Service Charge - Wi | -10.39 |
| | | 8x8, Inc | Service Charge - Wi | -76.23 |
| | | Comcast Phone of L | | -43,31 |
| | | Spectotel Inc | Service Charge - Wi | -13.86 |
| TOTAL | | | | -12,800.32 |
| Deposit | 09/25/2 | 18 | Capital One Invest | 75,561.18 |
| | | Bell South | Service Charge - Wi | -12.005.43 |
| | | AT&T | Service Charge - Wi | -2.099.79 |
| | | AccessLine Commu | | -6.93 |
| | | bandwidth.com Inc | Service Charge - Wi | -93.55 |
| | | Mitel Cloud Service | Service Charge - Wi | -10.39 |
| | | Momentum Busines | Service Charge - Wi | -12.37 |
| | | Momentum Busines | Service Charge - Wi | -6.93 |
| | | Sprint Communicati | Service Charge - Wi | -31.18 |
| | | Acadiana Cellular G | | -481.39 |
| | | Houma Thibodaux C | . Service Charge - Wi | -53,735.96 |
| | | Louisiana RSA No 7 | Service Charge - Wi | -179,44 |
| | | Louisiana RSA No 8 | Service Charge - Wi | -274.72 |
| | | Globalstar USA LLC | Service Charge - Wi | -19,80 |
| | | Lafayette MSA LP (| Service Charge - Wi | -268.54 |
| | | republic wireless | Service Charge - Wi | -13.61 |
| | | Sprint Communicati | Service Charge - Wi | -6,321.15 |
| TOTAL | | | | -75,561.18 |
| Deposit | 09/30/2 | | | 349.89 |

11:25 AM 10/26/18

Lafourche Parish Communications District Deposit Detail July through September 2018

| Туре | Num | Date | Name | Account | Amount |
|---------|-----|------------|------|--------------------|---------|
| | | | | Interest Earnings | -349.89 |
| TOTAL | | | | | -349.89 |
| Deposit | | 09/30/2018 | | Capital One Bond | 4.76 |
| | | | | Interest Earnings | -4.76 |
| TOTAL | | | | | -4.76 |
| Deposit | | 09/30/2018 | | Capital One Invest | 5.20 |
| | | | | Interest Earnings | -5.20 |
| TOTAL | | | | _ | -5.20 |
| Deposit | | 09/30/2018 | | Cash-Payroll xxxx1 | 0.91 |
| | | | | Interest Earnings | -0.91 |
| TOTAL | | | | | -0.91 |
| Deposit | | 09/30/2018 | | Operating Capital | 1.87 |
| | | | | Interest Earnings | -1.87 |
| TOTAL | | | | _ | -1.87 |
| Deposit | | 09/30/2018 | | JPMorgan Chase B | 30.50 |
| | | | | Interest Earnings | -30.50 |
| TOTAL | | | | | -30.50 |

| 11:24 AM | Lafourche Parish Communications District |
|------------|------------------------------------------|
| 10/26/18 | Balance Sheet |
| Cash Basis | As of September 30, 2018 |

| | Sep 30, 18 |
|------------------------------------------------------------|---------------|
| ASSETS | |
| Current Assets | |
| Checking/Savings | |
| Capital One Bond Sink xxxxx1285 | 115,771.86 |
| Capital One Invest xxxxx4753 | 165,465.20 |
| Cash-Payroll xxxx1372 | 11,609.35 |
| Iberia Bank Debt Service Reser | 202,451.94 |
| JPMorgan Chase Bank | 86,337.04 |
| Operating Capital One xxxx8794 | 11,008.93 |
| Total Checking/Savings | 592,644.32 |
| Accounts Receivable | |
| Accrued Receivable | 127,882.03 |
| Total Accounts Receivable | 127,882.03 |
| Other Current Assets | |
| Accounts Receivable- Auidit JE | 118,992.33 |
| Prepaid Maintenance | 167,191.98 |
| Total Other Current Assets | 286,184.31 |
| Total Current Assets | 1,006,710.66 |
| Fixed Assets | |
| Accumulated Depreciation | -1,242,901,78 |
| Building | 3,329,120.27 |
| Construction In Progress | 171,751.50 |
| Equipment | 1,151,578.27 |
| Office Furniture and equipment | 130,566.96 |
| Other Assets | 203,224.00 |
| Total Fixed Assets | 3,743,339.22 |
| Other Assets | |
| Deferred Bond Issuance Costs | 0.03 |
| Total Other Assets | 0.03 |
| TOTAL ASSETS | 4,750,049.91 |
| LIABILITIES & EQUITY Liabilities Current Liabilities | |
| Accounts Payable | |
| Accounts Payable | 351.89 |
| Accrued Interest Payable | 20,570.00 |
| Total Accounts Payable | 20.921.89 |
| | 20,021.00 |

.

| 11:24 AM | Lafourche Parish Communications District | |
|------------|------------------------------------------|--|
| 10/26/18 | Balance Sheet | |
| Cash Basis | As of September 30, 2018 | |
| | | |

| | Sep 30, 18 |
|---------------------------------|--------------|
| Other Current Liabilities | |
| Accounts Payable Audit JE | 64,981,64 |
| Accrued Interest Payable Audit | -5,544.52 |
| Payroll Liabilities | 252.84 |
| Total Other Current Liabilities | 59,689.96 |
| Total Current Liabilities | 80,611.85 |
| Long Term Liabilities | |
| Accrued Vacation and slck leave | 22,024.00 |
| Bond Payable | 1,175,000.00 |
| Total Long Term Liabilities | 1,197,024.00 |
| Total Liabilities | 1,277,635.85 |
| Equity | |
| Invested In Capital Assets | 3,114,471.02 |
| Opening Bai Equity | 837,273.93 |
| Retained Earnings | -320,950.04 |
| Net Income | -158,380.85 |
| Total Equity | 3,472,414.06 |
| TOTAL LIABILITIES & EQUITY | 4,750,049.91 |

11/30/18 Cash Basis

| | Nov 30, 18 |
|-------------------------------------------|---------------|
| ASSETS | |
| Current Assets | |
| Checking/Savings | |
| Capital One Bond Sink xxxxx1285 | 181,252.08 |
| Capital One Invest xxxxx4753 | 102,459.52 |
| Cash-Payroll xxxx1372 | 15,276.80 |
| Iberia Bank Debt Service Reser | 202,830.93 |
| JPMorgan Chase Bank | 86,368.57 |
| Operating Capital One xxxx8794 | 17,874.79 |
| Total Checking/Savings | 606,062.69 |
| Accounts Receivable Accrued Receivable | 127,882.03 |
| Total Accounts Receivable | 127,882.03 |
| Other Current Assets | |
| Accounts Receivable- Auidit JE | 118,992.33 |
| Prepaid Maintenance | 167,191.98 |
| Total Other Current Assets | 286,184.31 |
| Total Current Assets | 1,020,129.03 |
| Fixed Assets | |
| Accumulated Depreciation | -1,242,901.78 |
| Building | 3,329,120.27 |
| Construction In Progress | 171,751.50 |
| Equipment | 1,151,578.27 |
| Office Furniture and equipment | 130,566.96 |
| Other Assets | 203,224.00 |
| Total Fixed Assets | 3,743,339.22 |
| Other Assets | |
| Deferred Bond Issuance Costs | 0.03 |
| Total Other Assets | 0.03 |
| TOTAL ASSETS | 4,763,468.28 |
| LIABILITIES & EQUITY | |
| Liabilities | |
| Current Liabilities | |
| Accounts Payable | |
| Accounts Payable | 351.89 |
| Accrued Interest Payable | 20,570.00 |
| Total Accounts Payable | 20,921.89 |
| Other Current Liabilities | |
| Accounts Payable Audit JE | 64,981.64 |
| Accrued Interest Payable Audit | -5,544.52 |
| Payroll Liabilities | 8,529.60 |
| Total Other Current Liabilities | 67,966.72 |
| Total Current Liabilities | 88,888.61 |
| Long Term Liabilities | |
| Accrued Vacation and sick leave | 22,024.00 |
| Bond Payable | 1,175,000.00 |
| | 1,170,000.00 |
| Total Long Term Liabilities | 1,197,024.00 |
| Total Liabilities | 1,285,912.61 |
| | |

12:33 PM

11/30/18 Cash Basis

| | Nov 30, 18 |
|----------------------------|--------------|
| Equity | |
| Invested In Capital Assets | 3,114,471.02 |
| Opening Bal Equity | 837,273.93 |
| Retained Earnings | -320,950.04 |
| Net Income | -153,239.24 |
| Total Equity | 3,477,555.67 |
| TOTAL LIABILITIES & EQUITY | 4,763,468.28 |

11/30/18 Cash Basis

| ASSETS Current Assets Chocking/Savings Capital One Bond Sink xxxxx1285 Cash-Payroll xxx1372 Cash-Payroll xxx1372 Cash Xxx1372 Cas | | Nov 30, 18 |
|--------------------------------------------------------------------------------------------------------------------------------------------------------------------------------------------------------------------------------------------------------------------------------------------------------------------------------------------------------------------------------------------------------------------------------------------------------------------------------------------------------------------------------------------------------------------------------------------------------------------------------------------------------------------------------------------------------------------------------------------------------------------------------------------------------------------------------------------------------------------------------------------------------------------------------------------------------------------------------------------------------------------------------------------------------------------------------------------------------------------------------------------------------------------------------------------------------------------------------------------------------------------------------------------------------------------------------------------------------------------------------------------------------------------------------------------------------------------------------------------------------------------------------------------------------------------------------------------------------------------------------------------------------------------------------------------------------------------------------------------------------------------------------------------------------------------------------------------------------------------------------------------------------------------------------------------------------------------------------------------------------------------------------------------------------------------------------------------------------------------------------------------------------------------------------------------------------------------------------------------------------------------------------------------------------------------------------------------------------------------------------------------------------------------------------------------------------------------------------------------------------------------------------------------------------|---------------------------------------|---------------|
| Checking/Savings Capital One Bond Sink xxxx1285161.252.08 102.459.52Cash-Payroll xxx137215.2780Cash-Payroll xxx137215.2780Cash-Payroll xxx137215.2780Operating Capital One xxx873417.874.79Total Checking/Savings606.062.69Accounts Receivable127.882.03Accounts Receivable127.882.03Other Current Assets286.184.31Total Accounts Receivable167.191.98Total Checking/Savings208.184.31Total Current Assets286.184.31Accounts Receivable-167.191.98Total Other Current Assets1,020.129.03Fixed Assets1,020.129.03Fixed Assets1,020.129.03Accumulated Depreciation-1.242.901.78Building3.329.120.27Construction In Progress171.751.50Equipment130.565.56Other Assets203.224.00Total Fixed Assets0.03Total Assets0.03Total Other Assets0.03Total Accounts Payable20.570.00Total Accounts Payable20.570.00Total Accounts Payable3.51.89Accured Interest Payable Audit JE64.901.64Accured Interest Payable Audit JE64.901.64Accured Interest Payable Audit JE64.901.64 </th <th>ASSETS</th> <th></th> | ASSETS | |
| Capital One invest xxxxx4785181/2252.08Capital One invest xxxxx478315276.80Iberia Bank Dobt Service Reser202,830.93JPMorgan Chase Bank606,062.69Accounts Receivable127,882.03Accounts Receivable127,882.03Total Checking/Savings606,062.69Accounts Receivable127,882.03Total Accounts Receivable127,882.03Other Current Assets286,184.31Total Cher Current Assets286,184.31Total Other Current Assets10,20,129.03Fixed Assets1,020,129.03Fixed Assets1,020,129.03Fixed Assets2,02,24.00Construction In Progress1,71,51.50Equipment1,3,29,120.27Office Furniture and equipment1,3,29,120.27Office Furniture and equipment1,3,29,120.27Office Furniture and equipment1,3,29,120.27Office Furniture and equipment1,3,15,157Office Furniture and equipment1,03,239,22Other Assets0,03Total Other Assets0,03Total Assets0,03Total Assets0,03Other Assets0,03Other Assets0,03Other Current Liabilities3,528,66Accounts Payable20,570.00Total Accounts Payable61,528,66Accounts Payable Audit JE64,981,64Accounts Payable Audit JE64,981,64Accounts Payable Audit JE64,981,64Accounts Payable Audit JE64,981,64Accounts Payable Audi | Current Assets | |
| Capital One Invest xxxxx17531102.456.52Cash-Payroll xxxx17215.276.80Iberia Bank Debt Service Reser202.830.93JPMorgan Chase Bank86.865.7Operating Capital One xxxx879417.787.79Total Checking/Savings606.062.69Accounts Receivable127.882.03Accounts Receivable127.882.03Other Current Assets286.184.31Total Accounts Receivable-Auldit JE118.992.33Propaid Maintenance167.191.98Total Other Current Assets286.184.31Total Current Assets1.020.129.03Fixed Assets3.282.10.27Construction In Progress1.17.751.60Equipment1.161.578.27Office Furniture and equipment0.03Total Other Assets0.03Total Assets0.03Accounts Payable20.570.00Accounts Payable20.570.00Accounts Payable351.89Accounts Payable Audit JE64.981.64 <td>Checking/Savings</td> <td></td> | Checking/Savings | |
| Cash-Payroll scoret 37216 22 830 38Iberia Bank Dobt Service Reser202 830 38Jo Morgan Chase Bank80 388.57Operating Capital One score 875417.874.79Total Checking/Savings6006.062.69Accounts Receivable127.882.03Accounts Receivable127.882.03Other Current Assets286.184.31Accounts Receivable-Auldit JE118.962.33Propaid Maintenance167.191.98Total Other Current Assets286.184.31Total Current Assets286.184.31Total Current Assets1.020,129.03Fixed Assets1.020,129.03Accounts Receivable1.77.151.00Propaid Maintenance1.71.51.00Construction In Progress1.71.71.50Equipment1.3.29.120.27Office Furniture and equipment1.30.566.96Other Assets0.03Total Other Assets0.03Total Other Assets0.03Total Other Assets0.03Total Other Assets0.03Total Other Assets0.03Total Other Assets0.03Total Assets0.03Total Assets0.03Total Other Assets0.03Counts Payable20.570.00Accounts Payable20.570.00Accounts Payable20.570.00Accounts Payable20.570.00Total Assets351.89Accounts Payable64.981.64Accounts Payable64.981.64Accounts Payable64.981.64Accounts Payable8 | Capital One Bond Sink xxxxx1285 | 181,252.08 |
| Cash-Payroll xxxx137215,278.80Iberial Bank Deb Service Reser202.830,93JPMorgan Chase Bank863886.57Operating Capital One xxxx879417,874.79Total Checking/Savings668.062.69Accounts Receivable127,882.03Accounts Receivable127,882.03Other Current Assets286.184.31Total Checking/Savings118,992.33Prepaid Maintenance167,191.98Total Other Current Assets286,184.31Total Current Assets286,184.31Total Current Assets1,020,129.03Fixed Assets1,020,129.03Accountis Receivable- Audit JE1,15,078.27Office Furniture and equipment1,151,578.27Office Furniture and equipment1,3329,120.27Construction In Progress1,71,751.50Equipment1,3056.98Other Assets20,3224.00Total Other Assets0,03Total Other Current Liabilities20,570.00Accounts Payable20,570.00Total Accounts Payable20,570.00Total Accounts Payable Audit JE64,981.64Accounts Payable Audit JE64,981.64Accounts Payable Audit JE64,981.64Accounts Payable Audit JE64,981.6 | | 102,459.52 |
| Iberia Bank Dobt Service Resor202.830.93 307Morgan Chase Bank202.830.93 6386.57Operating Capital One xxxx879417,874.79Total Checking/Savings606,062.69Accounts Receivable127,882.03Accounts Receivable127,882.03Other Current Assets286,184.31Accounts Receivable-Audit JE118,992.33Propaid Maintenance167,191.98Total Current Assets286,184.31Total Other Current Assets286,184.31Total Other Current Assets1,020,129.03Fixed Assets3,282,102.27Construction In Progress1,71,751.50Equipment1,161,578.27Office Furniture and equipment130,568,96Other Assets0.03Total Other Assets0.03Total Fixed Assets0.03Total Fixed Assets0.03Total Fixed Assets0.03Total Fixed Assets0.03Total Fixed Assets0.03Total Fixed Assets0.03Total Assets0.03Total Assets0.03Total Assets0.03Total Assets0.03Total Assets0.03Total Assets0.03Accounts Payable20,570.00Accounts Payable20,570.00Accounts Payable20,570.00Accounts Payable Audit JE64,981.64Accounts Payable Audit JE64,981.64Accounts Payable Audit JE64,981.64Accounts Payable Audit JE64,981.64Accounts Payable Audit JE6 | | 15,276.80 |
| JPMorgan Chase Bank863386.57Operating Capital One xxxx879417,874.79Total Checking/Savings606,062.69Accounts Receivable127,882.03Accounts Receivable127,882.03Other Current Assets18,992.33Propaid Maintenance167,191.98Total Other Current Assets286,184.31Total Current Assets286,184.31Total Current Assets1,020,129.03Fixed Assets1,020,129.03Fixed Assets1,020,129.03Fixed Assets1,020,129.03Fixed Assets203,224.00Other Assets203,224.00Total Current Assets203,224.00Total Fixed Assets0,03Total Current Assets0,03Total Current Assets0,03Total Current Assets0,03Total Current Assets0,03Total Current Labilities0,03Total Other Assets0,03Total Other Assets0,03Total Other Assets0,03Total Other Assets0,03Total Other Assets0,03Total Other Assets0,03Total Accounts Payable20,570.00Total Accounts Payable20,570.00Total Accounts Payable20,570.00Total Current Liabilities67,966.72Accounts Payable Audit JE64,981.64Accounts Payable Audit JE64,981.64Accounts Payable Audit JE64,981.64Accounts Payable Audit JE67,966.72Total Other Current Liabilities67,966.72 <td>•</td> <td>-</td> | • | - |
| Operating Capital One xxxx879417.874.79Total Checking/Savings606.062.69Accounts Receivable127.882.03Total Accounts Receivable127.882.03Other Current Assets18.992.33Accounts Receivable-Audit JE118.992.33Prepaid Maintenance167.191.98Total Other Current Assets286.184.31Total Current Assets10.020,129.03Fixed Assets1.242.901.78Building3.329.120.27Construction In Progress171.751.50Equipment1.151.578.27Office Furniture and equipment1.30.566.96Other Assets0.03Total Other Assets0.03Total Accounts Payable351.89Accrued Interest Payable20.570.00Total Accounts Payable20.570.00Total Accounts Payable351.89Accrued Interest Payable Audit JE64.981.64Accrued Interest Payable Audit JE64.981.64< | | - |
| Total Checking/Savings606,082.69Accounts Receivable127,882.03Total Accounts Receivable127,882.03Other Current Assets18,992.33Prepaid Maintenance167,191.88Total Other Current Assets286,184.31Total Other Current Assets1020,129.03Fixed Assets1,020,129.03Accountiated Depreciation-1,242,901.78Building3,329,120.27Construction In Progress171,751.60Equipment130,566.96Other Assets203,224.00Total Other Assets0.03Total Accounts Payable351.89Accrued Interest Payable351.89Accounts Payable351.89Accounts Payable351.89Accounts Payable351.89Accounts Payable351.89Account Payable Audit JE64,981.64Accounts Payable Audit JE64,981.64Accounts Payable Audit JE64,981.64Accounts Payable Audit JE64,981.64Accounts Payable Audit JE64,981.64Account Payable Audit JE64,981.64Account Payable Audit JE64 | | - |
| Accrued Receivable127.882.03Total Accounts Receivable127.882.03Other Current Assets18.992.33Accounts Receivable-Auldit JE118.992.33Prepaid Maintenance167.191.98Total Other Current Assets286.184.31Total Current Assets286.184.31Total Current Assets286.184.31Accumulated Depreciation-1.242.901.78Building3.329.120.27Construction In Progress171.751.50Equipment130.666.96Other Assets203.224.00Total Fixed Assets3.743.339.22Other Assets0.03Total Other Assets0.03Total Other Assets0.03Total Other Assets0.03Total Other Assets0.03Total Other Assets0.03Total Other Assets0.03Counts Payable351.89Accounts Payable20.570.00Total Accounts Payable20.570.00Total Accounts Payable351.89Accounts Payable64.981.64Accounts Payable Audit JE64.981.64Account Payable Audit JE64.981.64Account Itabilities67.966.72Total Other Current Liabilities67.966.72Total Other Current Liabilities67.966.72Total Current Liabilities67.966.72Total Corrent Liabilities67.966.72Total Current Liabilities1.175.000.00Accrued Vacation and sick leave22.024.00Bond Payable1.175.000.00Total Long Term Lia | | 606,062.69 |
| Accrued Receivable127.882.03Total Accounts Receivable127.882.03Other Current Assets18.992.33Accounts Receivable-Auldit JE118.992.33Prepaid Maintenance167.191.98Total Other Current Assets286.184.31Total Current Assets286.184.31Total Current Assets286.184.31Accumulated Depreciation-1.242.901.78Building3.329.120.27Construction In Progress171.751.50Equipment130.666.96Other Assets203.224.00Total Fixed Assets3.743.339.22Other Assets0.03Total Other Assets0.03Total Other Assets0.03Total Other Assets0.03Total Other Assets0.03Total Other Assets0.03Total Other Assets0.03Counts Payable351.89Accounts Payable20.570.00Total Accounts Payable20.570.00Total Accounts Payable351.89Accounts Payable64.981.64Accounts Payable Audit JE64.981.64Account Payable Audit JE64.981.64Account Itabilities67.966.72Total Other Current Liabilities67.966.72Total Other Current Liabilities67.966.72Total Current Liabilities67.966.72Total Corrent Liabilities67.966.72Total Current Liabilities1.175.000.00Accrued Vacation and sick leave22.024.00Bond Payable1.175.000.00Total Long Term Lia | | |
| Total Accounts Receivable127,882.03Other Current Assets188,992.33Accounts Receivable- Auldit JE118,992.33Prepaid Maintenance167,191.98Total Other Current Assets266,184.31Total Current Assets1,020,129.03Fixed Assets1,020,129.03Accumulated Depreciation-1,242,901.78Building3,329,120.27Construction In Progress171,751.50Equipment1,151,78.27Office Furniture and equipment130,566.96Other Assets203,224.00Total Fixed Assets0.03Total Other Assets0.03Total Other Assets0.03Total Other Assets0.03Total Other Assets0.03Total Other Assets0.03Total Accounts Payable351.89Accrued Interest Payable20,570.00Total Accounts Payable8,529.60Total Other Current Liabilities64,981.64Accrued Interest Payable Audit JE64,981.64Accrued Interest Payable Audit JE64,981.64Accrued Interest Payable Audit JE67,966.72Total Other Current Liabilities67,966.72Total Other Current Liabilities67,966.72Total Current Liabilities67,966.72Total Current Liabilities67,966.72Accrued Vacation and sick leave22,024.00Bond Payable1,175,000.00Total Long Term Liabilities1,197,024.00 | | |
| Other Current Assets 118,992.33 Prepaid Maintenance 167,191.98 Total Other Current Assets 286,184.31 Total Current Assets 286,184.31 Total Current Assets 1,020,129.03 Fixed Assets 1,020,129.03 Accumulated Depreciation -1,242,901.78 Building 3,329,120.27 Construction In Progress 171,751.50 Equipment 130,566.96 Other Assets 203,224.00 Total Fixed Assets 3,743,339.22 Other Assets 0.03 Deferred Bond Issuance Costs 0.03 Total Other Assets 0.03 Current Liabilities 4,763,468,28 LIABILTIES & EQUITY 1 Liabilities 351.89 Accrued Interest Payable 20,570.00 Total Accounts Payable Audit JE 64,981.64 Accrued Interest Payable Audit -5,544.52 Payroll Liabilitities 8,529.60 <td>Accrued Receivable</td> <td>127,882.03</td> | Accrued Receivable | 127,882.03 |
| Accounts Receivable- Auldit JE118,992.33Prepaid Maintenance167,191.98Total Other Current Assets236,184.31Total Current Assets1,020,129.03Fixed Assets1,020,129.03Accumulated Depreciation-1,242,901.78Building3,329,120.27Construction In Progress171,751.50Equipment1,161,578.27Office Furniture and equipment130,566.96Other Assets203,224.00Total Fixed Assets3,743,339.22Other Assets0.03Total Other Assets0.03Total Other Assets0.03Total Other Assets0.03Total Other Assets0.03Current Liabilities4,763,468.28LIABILTIES & EQUITY20,570.00Liabilities20,570.00Accounts Payable351.89Accounts Payable351.89Accounts Payable351.89Accounts Payable64,981.64Accounts Payable Audit JE64,981.64Accounts Payable Audit JE64,981.64Accounts Payable Audit JE64,981.64Accounts Payable Audit JE67,966.72Total Other Current Liabilities67,966.72Total Current Liabilities88,888.61Long Term Liabilities22,024.00Bond Payable1,175,000.00Total Long Term Liabilities1,197,024.00 | Total Accounts Receivable | 127,882.03 |
| Accounts Receivable- Auldit JE118,992.33Prepaid Maintenance167,191.98Total Other Current Assets236,184.31Total Current Assets1,020,129.03Fixed Assets1,020,129.03Accumulated Depreciation-1,242,901.78Building3,329,120.27Construction In Progress171,751.50Equipment1,161,578.27Office Furniture and equipment130,566.96Other Assets203,224.00Total Fixed Assets3,743,339.22Other Assets0.03Total Other Assets0.03Total Other Assets0.03Total Other Assets0.03Total Other Assets0.03Current Liabilities4,763,468.28LIABILTIES & EQUITY20,570.00Liabilities20,570.00Accounts Payable351.89Accounts Payable351.89Accounts Payable351.89Accounts Payable64,981.64Accounts Payable Audit JE64,981.64Accounts Payable Audit JE64,981.64Accounts Payable Audit JE64,981.64Accounts Payable Audit JE67,966.72Total Other Current Liabilities67,966.72Total Current Liabilities88,888.61Long Term Liabilities22,024.00Bond Payable1,175,000.00Total Long Term Liabilities1,197,024.00 | Other Current Assets | |
| Propaid Maintenance167,191.98Total Other Current Assets286,184.31Total Current Assets1,020,129.03Fixed Assets1,020,129.03Accumulated Depreciation-1,242,901.78Building3,329,120.27Construction In Progress171,761.50Equipment1,161,578.27Office Furniture and equipment130,566.96Other Assets203,224.00Total Fixed Assets3,743,339.22Other Assets0.03Total Other Assets0.03Total Accounts Payable20,570.00Total Accounts Payable351.89Accrued Interest Payable20,570.00Total Accounts Payable Audit JE64,981.64Accrued Interest Payable Audit JE64,981.64Accrued Interest Payable Audit JE64,981.64Accrued Interest Payable Audit JE8,529.60Total Other Current Liabilities67,966.72Total Other Current Liabilities88,988.61Long Term Liabilities22,024.00Bond Payable1,175,000.00Total Long Term Liabilities1,197,024.00 | | 118 002 33 |
| Total Other Current Assets286,184.31Total Current Assets1,020,129.03Fixed Assets1,020,129.03Accumulated Depreciation-1,242,901.78Building3,329,120.27Construction In Progress1,71,751.50Equipment1,151,578.27Office Furniture and equipment130,566.96Other Assets203,224.00Total Fixed Assets3,743,339.22Other Assets0,03Total Other Assets0,03Total Other Assets0,03Total Other Assets0,03Total Other Assets0,03Total Other Assets0,03Current Liabilities4,763,468.28LIABILITIES & EQUITY20,570.00Total Accounts Payable351.89Accrued Interest Payable20,570.00Total Accounts Payable Audit JE64,981.64Accrued Interest Payable Audit-5,544.52Payroll Liabilities67,966.72Total Other Current Liabilities67,966.72Total Current Liabilities67,966.72Total Current Liabilities88,888.61Long Term Liabilities22,024.00Bond Payable1,175,000.00Total Long Term Liabilities1,197,024.00 | | |
| Total Current Assets1,020,129.03Fixed Assets-1,242,901.78Accumulated Depreciation-1,242,901.78Building3,329,120.27Construction in Progress171,751.50Equipment1,151,578.27Office Furniture and equipment130,566.96Other Assets203,224.00Total Fixed Assets0.03Total Other Assets0.03Corrent Liabilities4,763,468.28LIABILITIES & EQUITY20,570.00Liabilities20,570.00Accounts Payable20,570.00Total Accounts Payable20,570.00Total Accounts Payable Audit JE64,981.64Accrued Interest Payable Audit-5,544.52Payroll Liabilities67,966.72Total Other Current Liabilities67,966.72Total Current Liabilities67,966.72Total Current Liabilities88,888.61Long Term Liabilities22,024.00Bond Payable1,175,000.00Total Long Term Liabilities1,197,024.00 | Prepaid Maintenance | 107,191.90 |
| Fixed Assets -1,242,901.78 Building 3,329,120.27 Construction In Progress 17,151.50 Equipment 1,51.578.27 Office Furniture and equipment 130,566.96 Other Assets 203,224.00 Total Fixed Assets 3,743,339.22 Other Assets 0.03 Deferred Bond Issuance Costs 0.03 Total Other Assets 0.03 Accounts Payable 351.89 Accounts Payable 20,570.00 Accounts Payable 20,570.00 Total Accounts Payable 20,570.00 Accounts Payable Audit JE 64,981.64 Accounts Payable Audit -5,544.52 Payrofl Liabilities 67,966.72 Total Other Current Liabilities 67,966.72 Total Current Liabilities 88,888.61 Long Term Liabilities 21,175,000.00 Bond Payable 1,1175,000.00 Total Long Term Liabilities 1,197,024.00 | Total Other Current Assets | 286,184.31 |
| Accumulated Depreciation-1,242,901.78Building3,329,120.27Construction In Progress171,751.50Equipment1,151,578.27Office Furniture and equipment130,566.98Other Assets203,224.00Total Fixed Assets3,743,339.22Other Assets0.03Total Other Assets0.03Total Other Assets0.03Total Other Assets0.03Total Other Assets0.03Total Other Assets0.03Total Other Assets0.03Current Liabilities4,763,468.28LIABILITIES & EQUITY351.89Accounts Payable351.89Accounts Payable20,570.00Total Accounts Payable20,921.89Other Current Liabilities64,981.64Accrued Interest Payable Audit JE64,981.64Accrued Interest Payable Audit JE64,981.64Accrued Interest Payable Audit JE67,966.72Total Other Current Liabilities88,888.61Long Term Liabilities88,888.61Long Term Liabilities22,024.00Bond Payable1,175,000.00Total Long Term Liabilities1,197,024.00 | Total Current Assets | 1,020,129.03 |
| Building3.329,120.27Construction in Progress171,751.50Equipment1.161,578.27Office Furniture and equipment1.30,566.96Other Assets203,224.00Total Fixed Assets3.743,339.22Other Assets0.03Total Other Assets0.03Total Other Assets0.03Total Assets0.03Total Assets0.03Total Assets0.03Total Assets0.03Current Liabilities4,763,468.28LiABILITIES & EQUITY351.89Accounts Payable351.89Accounts Payable20,570.00Total Accounts Payable20,570.00Total Accounts Payable8,529.60Accrued Interest Payable Audit JE64,981.64Accrued Interest Payable Audit JE64,981.64Accrued Interest Payable Audit JE67,966.72Total Other Current Liabilities88,888.61Long Term Liabilities88,888.61Long Term Liabilities22,024.00Bond Payable1,175,000.00Total Long Term Liabilities1,197,024.00 | Fixed Assets | |
| Construction In Progress171,751.50Equipment1,151,578.27Office Furniture and equipment130,566.96Other Assets203,224.00Total Fixed Assets3,743,339.22Other Assets0.03Deferred Bond Issuance Costs0.03Total Other Assets0.03Total Current Liabilities4,763,468.28LIABILITIES & EQUITY1Liabilities351.89Accounts Payable20,570.00Total Accounts Payable20,921.89Other Current Liabilities64,981.64Accrued Interest Payable Audit JE64,981.64Accrued Interest Payable Audit-5,544.52Payroll Liabilities8,529.60Total Other Current Liabilities67,966.72Total Current Liabilities88,888.61Long Term Liabilities22,024.00Bond Payable1,175,000.00Total Long Term Liabilities1,197,024.00 | Accumulated Depreciation | -1,242,901.78 |
| Equipment1.151,578.27Office Furniture and equipment130,566.96Other Assets203,224.00Total Fixed Assets3,743,339.22Other Assets0.03Deferred Bond Issuance Costs0.03Total Other Assets0.03Total Other Assets0.03TOTAL ASSETS4,763,468.28LIABILITIES & EQUITY4,763,468.28LIABILITIES & EQUITY351.89Accounts Payable20,570.00Accounts Payable20,921.89Other Current Liabilities64,981.64Accounts Payable Audit-5,544.52Payroll Liabilities67,966.72Total Other Current Liabilities67,966.72Total Current Liabilities88,888.61Long Term Liabilities22,024.00Bond Payable1,175,000.00Total Long Term Liabilities1,197,024.00 | Building | 3,329,120.27 |
| Equipment1.151,578.27Office Furniture and equipment130,566.96Other Assets203,224.00Total Fixed Assets3,743,339.22Other Assets0.03Deferred Bond Issuance Costs0.03Total Other Assets0.03Total Other Assets0.03TOTAL ASSETS4,763,468.28LIABILITIES & EQUITY4,763,468.28LIABILITIES & EQUITY351.89Accounts Payable20,570.00Accounts Payable20,921.89Other Current Liabilities64,981.64Accounts Payable Audit-5,544.52Payroll Liabilities67,966.72Total Other Current Liabilities67,966.72Total Current Liabilities88,888.61Long Term Liabilities22,024.00Bond Payable1,175,000.00Total Long Term Liabilities1,197,024.00 | | 171.751.50 |
| Office Furniture and equipment130,566.96Other Assets203,224.00Total Fixed Assets3,743,339.22Other Assets0.03Deferred Bond Issuance Costs0.03Total Other Assets0.03Total Other Assets0.03TOTAL ASSETS4,763,468.28LIABILITIES & EQUITY4,763,468.28Liabilities351.89Accounts Payable20,570.00Total Accounts Payable20,921.89Other Current Liabilities64,981.64Accrued Interest Payable Audit JE64,981.64Accrued Interest Payable Audit II-5,544.52Payroll Liabilities67,966.72Total Other Current Liabilities67,966.72Total Current Liabilities88,888.61Long Term Liabilities22,024.00Bond Payable1,175,000.00Total Long Term Liabilities1,197,024.00 | | |
| Other Assets203,224.00Total Fixed Assets3,743,339.22Other Assets0.03Deferred Bond Issuance Costs0.03Total Other Assets0.03TOTAL ASSETS4,763,468.28LIABILITIES & EQUITY4,763,468.28LIABILITIES & EQUITY1abilitiesAccounts Payable351.89Accounts Payable20,570.00Total Accounts Payable20,570.00Total Accounts Payable20,921.89Other Current Liabilities64,981.64Accrued Interest Payable Audit JE64,981.64Accrued Interest Payable Audit-5,544.52Payroll Liabilities67,966.72Total Other Current Liabilities67,966.72Total Current Liabilities88,888.61Long Term Liabilities22,024.00Bond Payable1,175,000.00Total Long Term Liabilities1,197,024.00 | | |
| Total Fixed Assets3,743,339.22Other Assets0.03Total Other Assets0.03Total Other Assets0.03TOTAL ASSETS4,763,468.28LIABILITIES & EQUITY4,763,468.28LIABILITIES & EQUITY1abilitiesAccounts Payable351.89Accounts Payable20,570.00Total Accounts Payable20,921.89Other Current Liabilities64,981.64Accrued Interest Payable Audit JE64,981.64Accrued Interest Payable Audit JE64,981.64Accrued Interest Payable Audit JE64,981.64Accrued Interest Payable Audit-5,544.52Payroll Liabilities67,966.72Total Other Current Liabilities67,966.72Total Current Liabilities88,888.61Long Term Liabilities22,024.00Bond Payable1,175,000.00Total Long Term Liabilities1,197,024.00 | | • |
| Other Assets 0.03 Deferred Bond Issuance Costs 0.03 Total Other Assets 0.03 TOTAL ASSETS 4,763,468.28 LIABILITIES & EQUITY 4,763,468.28 LIABILITIES & EQUITY 1abilities Current Liabilities 351.89 Accounts Payable 351.89 Accounts Payable 20,570.00 Total Accounts Payable 20,921.89 Other Current Liabilities 64,981.64 Accounts Payable Audit JE 64,981.64 Accrued Interest Payable Audit -5,544.52 Payroll Liabilities 67,966.72 Total Other Current Liabilities 88,888.61 Long Term Liabilities 22,024.00 Bond Payable 1,197,024.00 | | + |
| Deferred Bond Issuance Costs0.03Total Other Assets0.03TOTAL ASSETS4,763,468.28LIABILITIES & EQUITY4,763,468.28LiabilitiesCurrent LiabilitiesAccounts Payable351.89Accounts Payable20,570.00Total Accounts Payable20,570.00Total Accounts Payable Audit JE64,981.64Accounts Payable Audit JE64,981.64Accounts Payable Audit JE64,981.64Accounts Payable Audit JE61,981.64Accrued Interest Payable Audit JE61,981.64Accrued Interest Payable Audit JE61,981.64Accrued Interest Payable Audit JE61,981.64Accrued Interest Payable Audit JE8,529.60Total Other Current Liabilities67,966.72Total Other Current Liabilities88,888.61Long Term Liabilities22,024.00Bond Payable1,175,000.00Total Long Term Liabilities1,197,024.00 | · · · · · · · · · · · · · · · · · · · | -, |
| TOTAL ASSETS4,763,468.28LIABILITIES & EQUITYLiabilitiesLiabilitiesAccounts PayableAccounts Payable351.89Accounts Payable20,570.00Total Accounts Payable20,921.89Other Current Liabilities64,981.64Accrued Interest Payable Audit JE64,981.64Accrued Interest Payable Audit-5,544.52Payroll Liabilities8,529.60Total Other Current Liabilities67,966.72Total Other Current Liabilities88,888.61Long Term Liabilities22,024.00Bond Payable1,197,024.00 | | 0.03 |
| LIABILITIES & EQUITY Liabilities Current Liabilities Accounts Payable Accounts Payable Accounts Payable Accounts Payable Current Liabilities Accounts Payable Other Current Liabilities Accounts Payable Audit JE Accounts Payable Audit JE Accounts Payable Audit Second Total Other Current Liabilities Total Other Current Liabilities Accrued Vacation and sick leave Bond Payable 1,175,000.00 Total Long Term Liabilities 1,197,024.00 | Total Other Assets | 0.03 |
| LiabilitiesCurrent LiabilitiesAccounts PayableAccounts PayableAccrued Interest Payable20,570.00Total Accounts PayableOther Current LiabilitiesAccrued Interest Payable Audit JEAccounts Payable Audit JEAccrued Interest Payable AuditSecond Interest Payable AuditAccrued Interest Payable AuditSecond Interest Payable AuditAccrued Interest Payable AuditSecond Interest Payable AuditSecond Interest Payable AuditAccrued Interest Payable AuditSecond Interest PayableSecond Interest PayableSecond Interest PayableInterest PayableSecond Interest PayableSecond Interest PayableAccrued Vacation and sick leaveSecond PayableInterest Payable< | TOTAL ASSETS | 4,763,468.28 |
| LiabilitiesCurrent LiabilitiesAccounts PayableAccounts PayableAccrued Interest Payable20,570.00Total Accounts PayableOther Current LiabilitiesAccrued Interest Payable Audit JEAccounts Payable Audit JEAccrued Interest Payable AuditSecond Interest Payable AuditAccrued Interest Payable AuditSecond Interest Payable AuditAccrued Interest Payable AuditSecond Interest Payable AuditSecond Interest Payable AuditAccrued Interest Payable AuditSecond Interest PayableSecond Interest PayableSecond Interest PayableInterest PayableSecond Interest PayableSecond Interest PayableAccrued Vacation and sick leaveSecond PayableInterest Payable< | | |
| Current LiabilitiesAccounts Payable351.89Accounts Payable20,570.00Total Accounts Payable20,921.89Other Current Liabilities64,981.64Accrued Interest Payable Audit JE64,981.64Accrued Interest Payable Audit JE64,981.64Accrued Interest Payable Audit JE64,981.64Accrued Interest Payable Audit JE64,981.64Accrued Interest Payable Audit-5,544.52Payroll Liabilities67,966.72Total Other Current Liabilities67,966.72Total Current Liabilities88,888.61Long Term Liabilities22,024.00Bond Payable1,175,000.00Total Long Term Liabilities1,197,024.00 | | |
| Accounts Payable351.89Accounts Payable20,570.00Total Accounts Payable20,921.89Other Current Liabilities64,981.64Accrued Interest Payable Audit JE64,981.64Accrued Interest Payable Audit-5,544.52Payroll Liabilities8,529.60Total Other Current Liabilities67,966.72Total Current Liabilities88,888.61Long Term Liabilities22,024.00Bond Payable1,175,000.00Total Long Term Liabilities1,197,024.00 | | |
| Accounts Payable351.89Accrued Interest Payable20,570.00Total Accounts Payable20,921.89Other Current Liabilities64,981.64Accounts Payable Audit JE64,981.64Accrued Interest Payable Audit-5,544.52Payroll Liabilities8,529.60Total Other Current Liabilities67,966.72Total Current Liabilities88,888.61Long Term Liabilities22,024.00Bond Payable1,175,000.00Total Long Term Liabilities1,197,024.00 | | |
| Accrued Interest Payable20,570.00Total Accounts Payable20,921.89Other Current Liabilities64,981.64Accounts Payable Audit JE64,981.64Accrued Interest Payable Audit-5,544.52Payroll Liabilities8,529.60Total Other Current Liabilities67,966.72Total Current Liabilities88,888.61Long Term Liabilities22,024.00Bond Payable1,175,000.00Total Long Term Liabilities1,197,024.00 | | |
| Total Accounts Payable20,921.89Other Current Liabilities64,981.64Accounts Payable Audit JE64,981.64Accrued Interest Payable Audit-5,544.52Payroll Liabilities8,529.60Total Other Current Liabilities67,966.72Total Current Liabilities88,888.61Long Term Liabilities22,024.00Bond Payable1,175,000.00Total Long Term Liabilities1,197,024.00 | | |
| Other Current Liabilities64,981.64Accounts Payable Audit JE64,981.64Accrued Interest Payable Audit-5,544.52Payroll Liabilities8,529.60Total Other Current Liabilities67,966.72Total Current Liabilities88,888.61Long Term Liabilities22,024.00Bond Payable1,175,000.00Total Long Term Liabilities1,197,024.00 | Accrued Interest Payable | 20,570.00 |
| Accounts Payable Audit JE64,981.64Accrued Interest Payable Audit-5,544.52Payroll Liabilities8,529.60Total Other Current Liabilities67,966.72Total Current Liabilities88,888.61Long Term Liabilities22,024.00Bond Payable1,175,000.00Total Long Term Liabilities1,197,024.00 | Total Accounts Payable | 20,921.89 |
| Accounts Payable Audit JE64,981.64Accrued Interest Payable Audit-5,544.52Payroll Liabilities8,529.60Total Other Current Liabilities67,966.72Total Current Liabilities88,888.61Long Term Liabilities22,024.00Bond Payable1,175,000.00Total Long Term Liabilities1,197,024.00 | Other Current Liabilities | |
| Accrued Interest Payable Audit-5,544.52Payroll Liabilities8,529.60Total Other Current Liabilities67,966.72Total Current Liabilities88,888.61Long Term Liabilities22,024.00Accrued Vacation and sick leave1,175,000.00Total Long Term Liabilities1,197,024.00 | | 64 981 64 |
| Payroll Liabilities8,529.60Total Other Current Liabilities67,966.72Total Current Liabilities88,888.61Long Term Liabilities88,888.61Accrued Vacation and sick leave22,024.00Bond Payable1,175,000.00Total Long Term Liabilities1,197,024.00 | | |
| Total Other Current Liabilities67,966.72Total Current Liabilities88,888.61Long Term Liabilities88,200Accrued Vacation and sick leave22,024.00Bond Payable1,175,000.00Total Long Term Liabilities1,197,024.00 | | • |
| Total Current Liabilities88,888.61Long Term Liabilities Accrued Vacation and sick leave Bond Payable22,024.00 1,175,000.00Total Long Term Liabilities1,197,024.00 | • | |
| Long Term Liabilities22,024.00Accrued Vacation and sick leave22,024.00Bond Payable1,175,000.00Total Long Term Liabilities1,197,024.00 | | |
| Accrued Vacation and sick leave22,024.00Bond Payable1,175,000.00Total Long Term Liabilities1,197,024.00 | | 00,000.01 |
| Accrued Vacation and sick leave22,024.00Bond Payable1,175,000.00Total Long Term Liabilities1,197,024.00 | Long Term Liabilities | |
| Bond Payable1,175,000.00Total Long Term Liabilities1,197,024.00 | | 22.024.00 |
| Total Long Term Liabilities 1,197,024.00 | | - |
| | • | |
| Total Liabilities 1,285,912.61 | Total Long Term Liabilities | 1,197,024.00 |
| | Total Liabilities | 1,285,912.61 |

12:33 PM

11/30/18 Cash Basis

.

| | Nov 30, 18 |
|----------------------------|--------------|
| Equity | |
| Invested In Capital Assets | 3,114,471.02 |
| Opening Bal Equity | 837,273.93 |
| Retained Earnings | -320,950.04 |
| Net Income | -153,239.24 |
| Total Equity | 3,477,555.67 |
| TOTAL LIABILITIES & EQUITY | 4,763,468.28 |

12:32 PM

11/30/18

Cash Basis

Lafourche Parish Communications District Profit & Loss Budget vs. Actual January through December 2018

| | Jan - Dec 18 | Budget | \$ Over Budget | % of Budget |
|---------------------------------|--------------|--------------|----------------|-------------|
| Income | | | | |
| Interest Earnings | 3,505,48 | 1,000.00 | 2,505.48 | 350.5% |
| Miscellaneous Income | 9,741.03 | 0.00 | 9,741.03 | 100.0% |
| Revenue Bond Proceeds | 0.00 | 0.00 | 0.00 | 0.0% |
| Service Charge - Wireless | 893,510,82 | 940,000.00 | -46,489.18 | 95.1% |
| Service Charge - Wireline | 516,530.61 | 535,000.00 | -18,469.39 | 96.5% |
| Service Charge Prepaid Wireless | 255,217.77 | 260,000.00 | -4,782.23 | 98.2% |
| Total Income | 1,678,505.71 | 1,736,000.00 | -57,494.29 | 96.7% |
| Expense | | | | |
| Accounting/Auditing Fees | 13,000.00 | 12,000.00 | 1,000.00 | 108.3% |
| Advertising | 376.75 | 1,000.00 | -623.25 | 37.7% |
| Bond Debt Interest | 44,750.00 | 45,075.00 | -325.00 | 99.3% |
| Bond Debt Principal | 195,000.00 | 195,000.00 | 0.00 | 100.0% |
| Building expense/Rental | 73,420.33 | 125,000.00 | -51,579.67 | 58.7% |
| Capital expenditures | 87,425.40 | 582,345.50 | -494,920.10 | 15.0% |
| Employee Uniforms | 0.00 | 1,000.00 | -1,000.00 | 0.0% |
| Equipment maintenance | 73,833.04 | 10,000.00 | 63,833.04 | 738.3% |
| Gas/Mile/Auto Maintenance | 1,494.86 | 2,500.00 | -1,005.14 | 59.8% |
| Health insurance | 103,192.98 | 110,000.00 | -6,807.02 | 93.8% |
| Legal | 0.00 | 500.00 | -500.00 | 0.0% |
| Liability Insurance | 59,930.57 | 50,000.00 | 9,930.57 | 119.9% |
| Maintenance Contracts | 132,842.61 | 35,000.00 | 97,842.61 | 379.6% |
| Mapping | 16,020.66 | 20,000.00 | -3,979.34 | 80.1% |
| Medical Expense | 0.00 | 1,000.00 | -1,000.00 | 0.0% |
| Memberships/dues/subscriptions | 4,900.38 | 1,200.00 | 3,700.38 | 408.4% |
| Miscellaneous | 1,302.58 | 500.00 | 802.58 | 260.5% |
| Oper/Clean supply | 15,872.85 | 11,500.00 | 4,372.85 | 138.0% |
| Payroll Expenses | 638,827.26 | 650,000.00 | -11,172.74 | 98.3% |
| Postage and Freight | 298.00 | 500.00 | -202.00 | 59.6% |
| Professional Fees | 2,633.47 | 20,000.00 | -17,366.53 | 13.2% |
| Public Education | 2,029.99 | 1,000.00 | 1,029.99 | 203.0% |
| Reconciliation Discrepancies | -0.05 | | | |
| Rental Equipment | 1,123.56 | 2,000.00 | -876.44 | 56.2% |
| Telephone Service Charge | 311,003.14 | 218,604.00 | 92,399.14 | 142.3% |
| Travel and training | 37,131.17 | 15,000.00 | 22,131.17 | 247.5% |
| Wireless Phase I | 15,335.40 | 10,000.00 | 5,335.40 | 153.4% |
| Total Expense | 1,831,744.95 | 2,120,724.50 | -288,979.55 | 86.4% |
| Net Income | -153,239.24 | -384,724.50 | 231,485.26 | 39.8% |

12:33 PM

11/30/18

Lafourche Parish Communications District Deposit Detail October through November 2018

| Туре | Num Date | Name | Account | Amount |
|---------|------------|---------------------------------|--------------------------------------------|----------------|
| Deposit | 10/11/2018 | | Capital One Invest | 61,231.3 |
| | | Louisiana Dept. of R | Service Charge Pre | -61,231.3 |
| TOTAL | | | | -61,231.3 |
| Deposit | 10/18/2018 | | Capital One Invest | 7,253.7 |
| | | Altaworx LLC | Service Charge - Wi | -183.6 |
| | | East Ascension Tele | Service Charge - Wi | -3,681.5 |
| | | New Cingular Wirele | Service Charge - Wi | -3.305.3 |
| | | Interface Security S | Service Charge - Wi | -83.1 |
| TOTAL | | | | -7,253.7 |
| Deposit | 10/22/2018 | | Capital One Invest | 22,974.8 |
| | | MetTel of Louisiana | Service Charge - Wi | -145.5 |
| | | TEC of Jackson | Service Charge - Wi | -10.3 |
| | | Boomerang Wireles | Service Charge - Wi | -21.0 |
| | | Dialpad, Inc | Service Charge - Wi | -3.4 |
| | | Hughes Network Sy | Service Charge - Wi | -10.8 |
| | | megapath Corporation | Service Charge - Wi | -13.8 |
| | | Ready Wireless, LLC | Service Charge - Wi | -3.7 |
| | | Bell South | Service Charge - Wi | -11,416.4 |
| | | ACN Communicatio | Service Charge - Wi | -2.5 |
| | | Access Point | Service Charge - Wi | -22.9 |
| | | Charter Advanced S | Service Charge - Wi | -10,474.2 |
| | | bandwidth.com Inc | Service Charge - Wi | -93.5 |
| | | Comcast Phone of L | Service Charge - Wi | -601.4 |
| | | Cox Communications DeltaComm | Service Charge - Wi Service Charge - Wi | -88.8 -66.5 |
| TOTAL | | | | -22,974.8 |
| Deposit | 10/22/2018 | | Capital One Invest | 108,672.5 |
| | | Acadiana Cellular G | Service Charge - Wi | -433.1 |
| | | Cause Based Com | Service Charge - Wi | -3.7 |
| | | Comcast Phone of L | Service Charge - Wi | -51.9 |
| | | Globalstar USA LLC | Service Charge - Wi | -21.0 |
| | | GreatCall Inc | Service Charge - Wi | -188.7 |
| | | Houma Thibodaux C | Service Charge - Wi | -39,016.2 |
| | | Lafayette MSA LP (| Service Charge - Wi | -217.8 |
| | | Louisiana RSA No 7 | Service Charge - Wi | -142.3 |
| | | Louisiana RSA No 8 | Service Charge - Wi | -228.9 |

12:33 PM

11/30/18

Lafourche Parish Communications District Deposit Detail October through November 2018

| Туре | Num | Date | Name | Account | Amount |
|-----------------|-------|------------|----------------------|---------------------|-------------|
| | | | New Cingular Wirele | Service Charge - Wi | -2,580,19 |
| | | | Spectotel Inc | Service Charge - Wi | -13.86 |
| | | | Sprint Communicati | Service Charge - Wi | -6.003.11 |
| | | | Sprint Spectrum dba | Service Charge - Wi | -1,530,79 |
| | | | T-Mobile Central LLC | Service Charge - Wi | -1.657.01 |
| | | | T Mobile West Corp | Service Charge - Wi | -126.22 |
| | | | TING Inc | Service Charge - Wi | -13.75 |
| | | | Verizon Wireless | Service Charge - Wi | -56,443.61 |
| TOTAL | | | | - | -108,672.51 |
| Deposit | | 10/22/2018 | | Capital One Invest | 6,359.38 |
| | | | Maaaaa Amadaa | Casting Charge 145 | -738.79 |
| | | | Vonage America | Service Charge - Wi | |
| | | | AT&T | Service Charge - Wi | -1,853.77 |
| | | | Granite Telecommu | Service Charge - Wi | -1,129.59 |
| | | | Hunt Telecommunic | Service Charge - Wi | -654.50 |
| | | | icommerce | Service Charge - Wi | -3.50 |
| | | | Level 3 Communicat | Service Charge - Wi | -353.50 |
| | | | jive Communications | Service Charge - Wi | -3.75 |
| | | | Lineone, LLC | Service Charge - Wi | -35.00 |
| | | | Mitel Cloud Service | Service Charge - Wi | -10.39 |
| | | | MCImetro Accesss | Service Charge - Wi | -272.74 |
| | | | Nextiva, Inc | Service Charge - Wi | -115.50 |
| | | | nexVortex | Service Charge - Wi | -3.75 |
| | | | ooma | Service Charge - Wi | -82.56 |
| | | | Reserve Telecomm | Service Charge - Wi | -793.24 |
| | | | Sprint Communicati | Service Charge - Wi | -31.18 |
| | | | universal Telcom | Service Charge - Wi | -24.50 |
| | | | wholesale Carrier S | Service Charge - Wi | -17.50 |
| | | | 8x8, Inc | Service Charge - Wi | -235.62 |
| TOTAL | | | | - | -6,359.38 |
| General Journal | AJE 7 | 10/22/2018 | A & G Refrigeration | Operating Capital | 1,947.67 |
| | | | | Equipment maintena | -1,947.67 |
| TOTAL | | | | | -1,947.67 |
| Deposit | | 10/31/2018 | | lberia Bank Debt S | 378.99 |
| | | | | | |
| | | | | Interest Earnings | -378.99 |

12:33 PM 11/30/18

Lafourche Parish Communications District Deposit Detail October through November 2018

| Туре | Num Da | e Name | Account | Amount |
|---------|---------|-----------------------------------------------------------------------------------------------------|-----------------------------------------------------------------------------------------------------------------------------------------|------------------------------------------------------------|
| Deposit | 10/31/2 |)18 | Capital One Bond | 5.22 |
| | | | Interest Earnings | -5.22 |
| TOTAL | | | - | -5.22 |
| Deposit | 10/31/2 | 18 | Capital One Invest | 5.63 |
| | | | Interest Earnings | -5.63 |
| TOTAL | | | - | -5.63 |
| Deposit | 10/31/2 | 918 | JPMorgan Chase B | 31.53 |
| | | | Interest Earnings | -31.53 |
| TOTAL | | | - | -31.53 |
| Deposit | 10/31/2 | 18 | Cash-Payroll xxxx1 | 0.64 |
| | | | Interest Earnings | -0.65 |
| TOTAL | | | - | -0.6 |
| Deposit | 10/31/2 | 18 | Operating Capital | 1.93 |
| | | | Interest Earnings | -1.90 |
| TOTAL | | | - | -1.93 |
| Deposit | 11/06/2 | 18 | Capital One Invest | 2,081.6 |
| | | Louisiana Dept. of R AccessLine Commu Momentum Busines Vonage America republic wireless | Miscellaneous Income Service Charge - Wi Service Charge - Wi Service Charge - Wi Service Charge - Wi Service Charge - Wi | -1,504.03 -3.44 -6.93 -12.33 -542.50 -12.33 |
| TOTAL | | - | | -2,081.6 |

12:33 PM 11/30/18

Lafourche Parish Communications District Deposit Detail October through November 2018

| Туре | Num | Date | Name | Account | Amount |
|-----------------|-------|------------|--------------------------------------------|--------------------------------------------|----------------|
| Deposit | | 11/08/2018 | | Capital One Invest | 3,703.11 |
| | | | Eatel Advanced Tel, | Service Charge - Wi | -3,703.11 |
| TOTAL | | | | - | -3,703.11 |
| General Journal | AJE 7 | 11/08/2018 | April Matheme | Operating Capital | 39.99 |
| | | | | Oper/Clean supply | -39.99 |
| TOTAL | | | | - | -39.99 |
| Deposit | | 11/19/2018 | | Capital One Invest | 855.52 |
| | | | Boomerang Wireles | Service Charge - Wi | -18.56 |
| | | | Cause Based Com | Service Charge - Wi | -3.75 |
| | | | Comcast Phone of L | Service Charge - Wi | -535.59 |
| | | | Comcast Phone of L | Service Charge - Wi | -56.92 |
| | | | Globalstar USA LLC | Service Charge - Wi | -21.04 |
| | | | GreatCall Inc | Service Charge - Wi | -192.50 |
| | | | Hughes Network Sy | Service Charge - Wi | -8.4 |
| | | | jive Communications Ready Wireless, LLC | Service Charge - Wi | -3.75 -1.24 |
| | | | TING Inc | Service Charge - Wi Service Charge - Wi | -1.24 |
| TOTAL | | | | - | -855.52 |
| Deposit | | 11/19/2018 | | Capital One Invest | 13,666.72 |
| | | | DS Waters of America | Miscellaneous Income | -443.71 |
| | | | Access Point | Service Charge - Wi | -22.50 |
| | | | ACN Communicatio | Service Charge - Wi | -2.50 |
| | | | Altaworx LLC | Service Charge - Wi | -187.1 |
| | | | Birch Communications | Service Charge - Wi | -1,120.43 |
| | | | Charter Advanced S | Service Charge - Wi | -10,547.2 |
| | | | DeltaComm Dielaged Inc | Service Charge - Wi | -59.50 |
| | | | Dialpad, Inc Hunt Telecommunic | Service Charge - Wi | -3.49 |
| | | | icommerce services | Service Charge - Wi Service Charge - Wi | -661.5 |
| | | | Interface Security S | Service Charge - Wi Service Charge - Wi | -3.5 |
| | | | Level 3 Communicat | Service Charge - Wi | -346.5 |
| | | | Lineone, LLC | Service Charge - Wi | -340.50 |
| | | | Nextiva, Inc | Service Charge - Wi | -112.00 |
| | | | Nuxtive, His | Service Charge - Wi | -112.00 |

12:33 PM 11/30/18

Lafourche Parish Communications District Deposit Detail October through November 2018

| Туре | Num | Date | Name | Account | Amount |
|-----------------|-------|------------|------------------------------------------|--------------------------------------------|--------------------|
| | | | TEC of Jackson universal Telcom | Service Charge - Wi Service Charge - Wi | -10.39 -24.50 |
| TOTAL | | | | - | -13,666.72 |
| General Journal | AJE 7 | 11/19/2018 | Computer Sales & | Operating Capital | 118.75 |
| | | | | Equipment maintena | -118.75 |
| TOTAL | | | | - | -118.75 |
| General Journal | AJE 7 | 11/19/2018 | Special Risk Insura | Operating Capital | 4,869.02 |
| | | | | Liability Insurance | -4,869.02 |
| TOTAL | | | | - | -4,869.02 |
| Deposit | | 11/21/2018 | | Capital One Invest | 66,091.29 |
| | | | Acadiana Cellular G | Service Charge - Wi | -500.17 |
| | | | Houma Thibodaux C | Service Charge - Wi | -54,880.57 |
| | | | Lafayette MSA LP (Louisiana RSA No 7 | Service Charge - Wi | -269.77 -185.62 |
| | | | Louisiana RSA No 7 Louisiana RSA No 8 | Service Charge - Wi Service Charge - Wi | -165.62 -287.10 |
| | | | New Cingular Wirele | Service Charge - Wi | -3,414,26 |
| | | | Sprint Communicati | Service Charge - Wi | -6,540,19 |
| | | | republic wireless | Service Charge - Wi | -13.61 |
| TOTAL | | | | - | -66,091.29 |
| Deposit | | 11/21/2018 | | Capital One Invest | 49,098.61 |
| | | | Bell South | Service Charge - Wi | -11,590.32 |
| | | | Latelco | Service Charge - Wi | -34,404,79 |
| | | | 8x8, Inc | Service Charge - Wi | -155.92 |
| | | | AT&T | Service Charge - Wi | -1,895.35 |
| | | | bandwidth.com Inc | Service Charge - Wi | -114.34 |
| | | | megapath Corporation | Service Charge - Wi | -13.86 |
| | | | Momentum Busines | Service Charge - Wi | -6.93 |
| | | | Momentum Busines | Service Charge - Wi | -12.37 |
| | | | Mitel Cloud Service | Service Charge - Wi | -10.39 |
| | | | ooma | Service Charge - Wi | -42.50 |
| | | | Reserve Telecomm | Service Charge - Wi | -789.28 |
| | | | Spectotel Inc | Service Charge - Wi | -13.88 |

Page 5

•

•

| 12:33 PM 11/30/18 | Lafourche Parish Communications District Deposit Detail October through November 2018 | | | | | | | | | |
|----------------------|---------------------------------------------------------------------------------------------|-----|------|---------------------------------------------------|-------------------------------------------------------|----------------------------|--|--|--|--|
| | Туре | Num | Date | Name Sprint Communicati wholesale Carrier S | Account Service Charge - Wi Service Charge - Wi | Amount -31.18 -17.50 | | | | |

TOTAL

·

Page 6

,

-49,098.61

12:35 PM

11/30/18 Cash Basis

Lafourche Parish Communications District Profit & Loss Prev Year Comparison January through November 2018

| | Jan - Nov 18 | Jan - Nov 17 | \$ Change | % Change |
|---------------------------------|--------------|--------------|-------------|----------|
| Income | | | | |
| Interest Earnings | 3,505.48 | 2,061.76 | 1,443.72 | 70.0% |
| Miscellaneous Income | 9,741.03 | 3,637.75 | 6,103.28 | 167.8% |
| Service Charge - Wireless | 893,510.82 | 885,168.59 | 8,342.23 | 0.9% |
| Service Charge - Wireline | 516,530.61 | 486,562.55 | 29,968.06 | 6.2% |
| Service Charge Prepaid Wireless | 255,217.77 | 207,824.25 | 47,393.52 | 22.8% |
| Total Income | 1,678,505.71 | 1,585,254.90 | 93,250.81 | 5.9% |
| Expense | | | | |
| Accounting/Auditing Fees | 13,000.00 | 8,100.00 | 4,900.00 | 60.59 |
| Advertising | 376.75 | 462.00 | -85.25 | -18.5% |
| Bond Debt Interest | 44,750.00 | 51,203.33 | -6,453.33 | -12.6% |
| Bond Debt Principal | 195,000.00 | 190,000.00 | 5,000.00 | 2.6% |
| Building expense/Rental | 73,420.33 | 123,330.69 | -49,910.36 | -40.5% |
| Capital expenditures | 87,425.40 | 340,221.67 | -252,796.27 | -74.39 |
| Employee Uniforms | 0.00 | 1,462.51 | -1,462.51 | -100.09 |
| Equipment maintenance | 73,833,04 | 23,917,47 | 49,915.57 | 208.79 |
| Gas/Mile/Auto Maintenance | 1,494.86 | 1,245.12 | 249.74 | 20.19 |
| Health insurance | 103,192,98 | 91,541,23 | 11,651.75 | 12.79 |
| Liability Insurance | 59,930,57 | 48,669.05 | 11,261.52 | 23,19 |
| Maintenance Contracts | 132,842,61 | 190,817,10 | -57,974.49 | -30.4% |
| Mapping | 16.020.66 | 4,000.00 | 12,020,66 | 300,5% |
| Medical Expense | 0.00 | 610.00 | -610.00 | -100.09 |
| Memberships/dues/subscriptions | 4,900,38 | 1,660,75 | 3,239.63 | 195.19 |
| Miscellaneous | 1,302.58 | 603.53 | 699.05 | 115.89 |
| Oper/Clean supply | 15,872.85 | 11,384.57 | 4,488.28 | 39.49 |
| Payroll Expenses | 638,827,26 | 553,078,72 | 85,748.54 | 15.59 |
| Postage and Freight | 298.00 | 120.00 | 178.00 | 148.39 |
| Professional Fees | 2.633.47 | 14.942.45 | -12.308.98 | -82.49 |
| Public Education | 2,029,99 | 945,97 | 1,084.02 | 114.69 |
| Reconciliation Discrepancies | -0.05 | -98.79 | 98.74 | 100.09 |
| Rental Equipment | 1.123.56 | 1.079.98 | 43.58 | 4.09 |
| Telephone Service Charge | 311.003.14 | 204,482,18 | 106,520,96 | 52.19 |
| Travel and training | 37,131,17 | 17.576.05 | 19,555,12 | 111.39 |
| Wireless Phase I | 15,335.40 | 7,829.30 | 7,506.10 | 95.99 |
| Total Expense | 1,831,744.95 | 1,889,184.88 | -57,439.93 | -3.09 |
| t Income | -153,239.24 | -303,929.98 | 150,690.74 | 49.6% |

Page 1

.

Lafourche Parish Communications District Profit & Loss Budget vs. Actual January through December 2018

| | Jan - Dec 18 | Budget | \$ Over Budget | % of Budget |
|---------------------------------|--------------|--------------|----------------|-------------|
| Income | · <u> </u> | | | |
| Interest Earnings | 3,081.53 | 1.000.00 | 2.081.53 | 308.2% |
| Miscellaneous Income | 7,793,29 | 0.00 | 7.793.29 | 100.0% |
| Revenue Bond Proceeds | 0.00 | 0.00 | 0.00 | 0.0% |
| Service Charge - Wireless | 826.551.64 | 940.000.00 | -113,448.36 | 87.9% |
| Service Charge - Wireline | 449,940.62 | 535,000.00 | -85,059.38 | 84.1% |
| Service Charge Prepaid Wireless | 255,217.77 | 260,000.00 | 4,782.23 | 98.2% |
| Total Income | 1,542,584.85 | 1,736,000.00 | -193,415.15 | 88.9% |
| Expense | | | | |
| Accounting/Auditing Fees | 13,000.00 | 12,000.00 | 1,000.00 | 108.3% |
| Advertising | 313.50 | 1,000.00 | -686.50 | 31.4% |
| Bond Debt Interest | 44,750.00 | 45,075.00 | -325.00 | • 99.3% |
| Bond Debt Principal | 195,000.00 | 195,000.00 | 0.00 | 100.0% |
| Building expense/Rental | 64,852.10 | 125,000.00 | -60,147.90 | 51.9% |
| Capital expenditures | 79,585.40 | 582,345.50 | -502,760.10 | 13.7% |
| Employee Uniforms | 0.00 | 1,000.00 | -1,000.00 | 0.0% |
| Equipment maintenance | 60,115.12 | 10,000.00 | 50,115.12 | 601.2% |
| Gas/Mile/Auto Maintenance | 963.48 | 2,500.00 | -1,536.52 | 38.5% |
| Health insurance | 102,583.30 | 110,000.00 | -7,416.70 | 93.3% |
| Legal | 0.00 | 500.00 | -500.00 | 0.0% |
| Liability Insurance | 64,799.59 | 50,000.00 | 14,799.59 | 129.6% |
| Maintenance Contracts | 123,351.31 | 35,000.00 | 88,351.31 | 352.4% |
| Mapping | 16,020.66 | 20,000.00 | -3,979.34 | 80.1% |
| Medical Expense | 0.00 | 1,000.00 | -1,000.00 | 0.0% |
| Memberships/dues/subscriptions | 4,810.38 | 1,200.00 | 3,610.38 | 400.9% |
| Miscellaneous | 1,302.58 | 500.00 | 802.58 | 260.5% |
| Oper/Clean supply | 14,916.66 | 11,500.00 | 3,416.66 | 129.7% |
| Payroll Expenses | 554,699.60 | 650,000.00 | -95,300.40 | 85.3% |
| Postage and Freight | 198.00 | 500.00 | -302.00 | 39.6% |
| Professional Fees | 2,122.84 | 20,000.00 | -17,877.16 | 10.6% |
| Public Education | 2,029.99 | 1,000.00 | 1,029.99 | 203.0% |
| Reconciliation Discrepancies | -0.05 | | | |
| Rental Equipment | 1,027.48 | 2,000.00 | -972.52 | 51.4% |
| Telephone Service Charge | 265,516.83 | 218,604.00 | 46,912.83 | 121.5% |
| Travel and training | 34,533.17 | 15,000.00 | 19,533.17 | 230.2% |
| Wireless Phase I | 15,335.40 | 10,000.00 | 5,335.40 | 153.4% |
| Total Expense | 1,661,827.34 | 2,120,724.50 | -458,897.16 | 78.4% |
| et Income | -119,242.49 | -384,724.50 | 265,482.01 | 31.0% |

Lafourche Parish Communications District 2018 Amended Budget Message

Members of the Board of Commissioners:

I have submitted to you the proposed amended Budget for the calendar year 2018. The budget is fiscally conservative and expenditures are budgeted within anticipated revenues. The budget document attached includes anticipated revenues and expenditures, on a modified accrual basis. There are certain significant aspects of the budget, which are detailed below.

Revenues

Revenues are received from money assessed telephone wireline and wireless subscribers in Lafourche Parish and pre-paid wireless submitted to the Louisiana Department of Revenue and disbursed to the parishes quarterly based on population. In April 2016 the board approved the increase on landline service charge to 5% on residential which is \$ 1.25 and 3.7% on business lines which is \$3.50. In the 2016 Regular Session HB 805 Act 665 and HB 678 Act 590 were approved to increase post paid wireless to \$1.25 and prepaid wireless from 2 % to 4%.

Expenditures

Expected expenditures are mainly made up of telephone service charges, payroll and building maintenance This is the twenty fourth year we experience a payroll and it's expenses. Normal administrative and operations cost make up the remainder of the expenses.

Summary

The budget is presented in a manner designed to assist in formulating a financial plan for the coming year. The ending fund balance consists of individual funds set aside for equipment upgrades.

Sincerely.

Administrator

Lafourche Parish Communications District Proposed 2018 Amended Budget Adopted : December 6, 2018

| Revenue | | | | | |
|------------------------------------|--------------------------------|-----------|--------------|-----------|--------------|
| Telephone Service Charge | | _\$ | 1,726,693.29 | | |
| (wireline, wireless, interest) | | | | | |
| Total Revenue | | | | \$ | 1,726,693.29 |
| Administrative & Operating Expense | | | | | |
| Accounting/Auditing Fees | | \$ | 13,000.00 | | |
| Advertising | | \$ | 500.00 | | |
| Building Expense / Maintenance | | \$ | 80,000.00 | | |
| Employee Uniforms | | \$ | - | | |
| Equipment Maintenance | | \$ | 65,000.00 | | |
| Gas/mileage | | \$ | 1,200.00 | | |
| Health Insurance | | \$ | 110,000.00 | | |
| Legai | | \$ | - | | |
| Liability Insurance | | \$ | 60,000.00 | | |
| Maintenance Contracts | | \$ | 125,000.00 | | |
| Mapping / Imagery | | \$ | 16,000.00 | | |
| Medical Expense | | \$ | 100.00 | | |
| Member/dues/subscriptions | | \$ | 5,000.00 | | |
| Miscellaneous/Professional Fees | | \$ | 4,000.00 | | |
| Oper/Clean Supply | | \$ | 15,500.00 | | |
| Payroll Expense | | \$ | 650,000.00 | | |
| Postage/Freight | | \$ | 300.00 | | |
| Public Education | | \$ | 2,100.00 | | |
| Rental Equipment | | \$ | 1,500.00 | | |
| Telephone Service Charge | | \$ | 176,500.00 | | |
| Travel / Training | | \$ | 35,000.00 | | |
| Wireless Phase I | | \$ | 15,500.00 | | |
| West Smart 911 / A911 | | \$ | 94,500.00 | | |
| West Txt 2 911 | | \$ | 29,000.00 | | |
| Total Operating Expenses | | \$ | 1,499,700.00 | \$ | 1,499,700.00 |
| | NET INCOME 2018 | | | \$ | 226,993.29 |
| 2018 BEGINNING UNRESTRICTED NET | ASSETS | | | \$ | 1,061,731.00 |
| | 2018 Operating Funds Available | | | \$ | 1,288,724.29 |
| | T-4-1 P- | nds Avail | | \$ | 4 990 704 00 |
| | i otal Fu | nus Avail | aule | \$ | 1,288,724.29 |
| Less: | Bond Principle 2010 Series | \$ | 145,000.00 | \$ | 145,000.00 |
| Less: | Interest Bond 2010 Series | \$ | 26,875.00 | \$ | 26,875.00 |
| Less: | Capital Expenditures: | \$ | 92,253.80 | \$ | 92,253.80 |
| Less: | Bond Principle 2016 Series | \$ | 50,000.00 | \$ | 50,000.00 |
| Less: | Interest Bond 2016 Series | \$ | 18,200.00 | \$ | 18,200.00 |
| | | \$ | - | \$ | - |
| | | | | | |

\$ 956,395.49

| Income | 2 | 2017 Budget | | 2018 Budget | | 2018 Budget | | 2019 Budget | | 2020 Budget | | 2021 Budget | | |
|-------------------------------------------------------------------------------------------------------------------------------------------------------------------------------------------------------------------------------------------------------------------------------------------------------------------------------------------------------------------------------------------------------------------------------------------------------------------------------------------------------------------------------------------------------------------------------------------------------------------------------------------------------------------------------------------------------------------------------------------------------------------------------------------------------------------------------------------------------------------------------------------------------------------------------------------------------------------------------------------------|----------|------------------------------------------|--------|----------------------------------------------------------------------------------------------------------------|--------|--------------|----|---------------------------------------------------------|-------|--------------|-----|-------------------------------------|----|---------------|
| moonie | | | | | | | | | | J | | | | 2022 Budget |
| Interest Earnings | s | 2,000.00 | \$ | 1,000.00 | \$ | 3,400.00 | s | 1,000.00 | \$ | 1,000.00 | \$ | 1,000.00 | \$ | 1,000.00 |
| Miscellaneous Income | s | 3,429.00 | | ., | \$ | 7,793.29 | | | 0.070 | | | | | |
| Bond Proceeds 2016 | Ť | 0,120.00 | | | Ť | | | | | | | | | |
| Service Charge- Post Wireless | s | 937,500.00 | s | 940,000.00 | \$ | 920,000.00 | s | 940,000.00 | S | 940,000.00 | \$ | 940,000.00 | \$ | 940,000.00 |
| Service Charge- Pre Wireless | s | 210,000.00 | \$ | 260,000.00 | \$ | | \$ | 260,000.00 | S | 260,000.00 | \$ | 260,000.00 | s | 260,000.00 |
| Service Charge-Wireline | \$ | an a | \$ | 535,000.00 | \$ | 540,000.00 | \$ | | \$ | | \$ | 515,000.00 | | 515,000.00 |
| Total Income | \$ | 1,727,929.00 | \$ | 1,736,000.00 | \$ | 1,726,693.29 | \$ | 1,726,000.00 | \$ | 1,716,000.00 | \$ | 1,716,000.00 | \$ | 1,716,000.00 |
| Expense | | | | | | | | | | | | | | |
| Accounting/Auditing Fees | S | 8,100.00 | s | 12,000.00 | s | 13,000.00 | \$ | 12,000.00 | \$ | 12,000.00 | \$ | 12,000.00 | \$ | 12,000.00 |
| Advertising | s | | S | | s | 500.00 | | 1,000.00 | | 1,000.00 | | 1,000.00 | s | 1,000.00 |
| Building Expense & Maintenance | \$ | 135,000.00 | \$ | | \$ | 80,000.00 | | 125,000.00 | | 125,000.00 | \$ | 125,000.00 | \$ | 125,000.00 |
| Capital Expenditures | s | | \$ | | \$ | 92,253.80 | | 542,345.50 | | 75,000.00 | S | 25,000.00 | | 90,000.00 |
| Employee Uniforms | \$ | and an an an an and an | \$ | | s | - | \$ | 1,000.00 | | 1,000.00 | | 1,000.00 | | 1,000.00 |
| Equipment Maintenance | - S | | S | | s | 65,000.00 | S | 10,000.00 | | 10,000.00 | | 10,000.00 | | 10,000.00 |
| Gas/Mile/Auto Maintenance | s | | \$ | | s | 1,200.00 | | and the second second second | | 2,500.00 | | 2,500.00 | | 2,500.00 |
| Health Insurance | s | 100,000.00 | \$ | 110,000.00 | \$ | 110,000.00 | | 110,000.00 | | 110,000.00 | \$ | | \$ | 110,000.00 |
| Legal | \$ | | \$ | | \$ | | Ş | 500.00 | | 500.00 | | 500.00 | | 500.0 |
| Liability Insurance | \$ | 50,000.00 | s | | s | 60,000.00 | s | 50,000.00 | | 50.000.00 | | 50,000.00 | | 50,000.0 |
| Long Term Liabilities Bond | s | | s | | s | 240,075.00 | | 247.215.00 | | 243,762.50 | | 235.095.00 | | 176,050.0 |
| Maintenance Contracts | s S | | 9 5 | and the second second second | \$ | 125,000.00 | | 35,000.00 | | | s | 35,000.00 | | 35,000.0 |
| Mapping / Imagery | \$ | 100000000000000000000000000000000000000 | s | | s | 16.000.00 | | 20,000.00 | | 20,000.00 | - 6 | 20,000.00 | | 20,000.0 |
| Medical Expenses | ş S | A contraction of the second | s | | s | | | | | 1,000.00 | | 1,000.00 | | 1,000.0 |
| Memberships/dues/subscriptions | ş | | s | | s | 5,000.00 | | 5 8 6 P 6 5 6 P 6 7 6 6 9 6 6 9 6 6 9 6 9 6 9 6 9 6 9 6 | | 3,000.00 | | 3,000.00 | | 3,000.0 |
| Miscellaneous | s | 500.00 | 1.3 | | s | 1,500.00 | | | | 500.00 | | | s | 500.0 |
| | э \$ | | 9 S | | ° S | 15,500.00 | | 11,500.00 | | 11,500.00 | | 11,500.00 | | 11,500.0 |
| Oper/Clean supplies | э \$ | | | | ⇒ S | 650,000.00 | | 720,000.00 | | 725,000.00 | | 730,000.00 | | 735,000.0 |
| Payroll Expenses | | 608,000.00 | 9 5 | | э S | | | | | 500.00 | | 500.00 | | 500.0 |
| Postage and Freight Professional Fees | \$ \$ | 120.00 15,500.00 | | | s s | | | | | 4,000.00 | | 4,000.00 | | 4,000.0 |
| | | | | | | | | | | | | | | |
| Public Education | \$ | 1,000.00 | | | \$ | | | | | 1,000.00 | | 1,000.00 | | 1,000.0 |
| Rental Equipment | \$ | and a second second | \$ | the second s | \$ | 1,500.00 | | | | 2,000.00 | | 2,000.00 | | 2,000.0 |
| Telephone Network Service Charge | \$ | 260,000.00 | \$ | 170,000.00 | \$ | 176,500.00 | | 170,000.00 | | 170,000.00 | \$ | 10.02 (B. 4.02 (B. 6.02 (B. 6.00))) | \$ | 170,000.0 |
| Travel and Training | \$ | and a second second | \$ | | \$ | 35,000.00 | | and the second second second | | 25,000.00 | | 25,000.00 | | 25,000.0 |
| Wireless Phase I | \$ | | \$ | | \$ | 15,500.00 | | 10,000.00 | | 10,000.00 | | 10,000.00 | 1 | 10,000.0 |
| Intrado/ West Smart 911 & A911 | \$ | - | \$ | | \$ | 94,500.00 | | and the second second | | 94,500.00 | | 94,500.00 | | 94,500.0 |
| Intrado / West Txt 2 911 | \$ | - | \$ 0 | 9,600.00 | \$ | 29,000.00 | \$ | 29,000.00 | \$ | 29,000.00 | \$ | 29,000.00 | \$ | 29,000.0 |
| Total Expenses | \$ | 1,990,068.36 | \$ | 2,120,724.50 | \$ | 1,832,028.80 | 3 | 2,228,560.50 | Þ | 1,762,762.50 | 2 | 1,709,095.00 | ¢ | 1,720,050.0 |
| Net Income | \$ | (262,139.36) | \$ | (384,724.50) | \$ | (105,335.51) | \$ | (502,560.50) | \$ | (46,762.50) | \$ | 6,905.00 | \$ | (4,050.0 |
| Unrestricted Beginning Net Assets | \$ | 965,009.00 | \$ | 702,869.64 | \$ | 1,061,731.00 | \$ | 956,395.49 | \$ | 453,834.99 | \$ | 407,072.49 | \$ | 413,977.4 |
| Ending Net Assets | \$ | 702,869.64 | \$ | 318,145.14 | \$ | 956,395.49 | \$ | 453,834.99 | \$ | 407,072.49 | \$ | 413,977.49 | \$ | 409,927.4 |
| Long Term Liabilities | | 2017 | | 2018 | | 2018 | | 2019 | | 2020 | | 2021 | | 2021 |
| Bond Debt Interest 2010 | \$ | 32,895.00 | e | 26,875.00 | c | 26,875.00 | ¢ | 20,640.00 | ¢ | 13,975.00 | ¢ | 7,095.00 | ¢ | - |
| Bond Debt Principal 2010 | э \$ | 140,000.00 | | 145,000.00 | | 145,000.00 | | | | 160,000.00 | | 155,000.00 | | |
| Bond Debt Interest 2016 | э \$ | 18,128.33 | | 18,200.00 | | | | | | 14,787.50 | | 13,000.00 | | - 11,050.0 |
| Bond Debt Principal 2016 | э \$ | 40,000.00 | | 50,000.00 | | 50,000.00 | | | | 55,000.00 | | 60,000.00 | | 165,000.0 |
| The NUMBER OF STREET, THE COMPLEX PROPERTY OF THE STREET, STREE | э \$ | | | 240,075.00 | | | | | | 243,762.50 | | | | |
| Total Long Term Liabilities | ¢ | 231,023.33 | ¢ | | Þ | | ф | | Э | 117-2 | ¢ | 235,095.00 | Э | 176,050.0 |
| Capital Outlay | | 2017 | | 2018 | | 2018 | | 2019 | | 2020 | | 2019 | | 2020 |
| 911 CPE Equipment & Upgrades | \$ | 29,254.86 | s | 25,000.00 | s | 2,510.00 | s | 20,000.00 | s | 75,000.00 | s | 25,000.00 | s | 75,000.0 |
| Building Improvements | \$ | | \$ | 400,000.00 | | | | | | - | | | \$ | |
| Camera System | \$ | | \$ | 25,000.00 | | 14,000.00 | | | | | | | Ŧ | <i></i> |
| Office Computers network tv | \$ | 4,047.47 | \$ | 15,000.00 | | | s | 15,000.00 | | | | | \$ | 15,000.0 |
| Office Furniture | \$ | - | \$ | 10,000.00 | | | * | .0,000.00 | | | | | Ŷ | 10,000.0 |
| CAD / | \$ | 107,345.50 | \$ | 107,345.50 | | 64,407.30 | s | 107,345.50 | | | | | | |
| Training Videos Radio System | \$ | 32,000.00 | | 107,040.00 | \$ | | Ŷ | 101,040.00 | | | | | | |
| Radio System & Tower | s | 154,077.20 | * | | Ű | | | | | | | | | |
| Total Capital Expenses | s | 326,725.03 | • | 582,345.50 | e | 92,253.80 | e | 542,345.50 | ¢ | 75,000.00 | ¢ | 25,000.00 | ¢ | 90,000.00 |

At the scheduled meeting of the Lafourche Parish Communications District on December 6, 2018 on a Motion by _____, seconded by _____

and on a unanimous vote, the proposed amended budget for 2018 was adopted giving the Treasurer and the Administrator authority to adjust amounts within the line items without changing the total expenditures.

The Board of Commissioners may make any changes they deem necessary. If any of these changes increase the proposed spending by an amount greater than five percent (5%), an amended budget must be adopted and forwarded to the proper agencies. These agencies are Lafourghe Parish Council, and the State of Louisiana Legislative Auditor.

INQ/ 12/18/2018

Katie Zeringue, Administrator Date Lafourche Parish Communications District Post Office Box 1157 Raceland, LA 70394 (985)435-2105

Lafourche Parish Communications District NOTICE OF COMPLETION 2018 Amended Budget

| On motion | by | the | following amended but | dget for the | period January 1, 2018 to December 31, |
|---------------|--------------------------------------|-----------|------------------------|--------------|----------------------------------------|
| was adopte | ed on December 6, 2018 | | | | |
| Following is | s a summary of the adopted amended b | oudget fo | r January 1, 2018 to D | ecember 31 | , 2018 |
| Revenue | | | | | |
| Telephone | Service Charge | \$ | 1,726,693.29 | | |
| (wireline, w | ireless, interest) | | | | |
| Total Reve | nue | | | \$ | 1,726,693.29 |
| Administra | ative & Operating Expense | | | | |
| Accounting | /Auditing Fees | \$ | 13,000.00 | | |
| Advertising | | \$ | 500.00 | | |
| Building Ex | pense / Maintenance | \$ | 80,000.00 | | |
| Employee | Uniforms | \$ | - | | |
| Equipment | Maintenance | \$ | 65,000.00 | | |
| Gas / milea | age | \$ | 1,200.00 | | |
| Health Insu | irance | \$ | 110,000.00 | | |
| Legal | | \$ | - | | |
| Liability Ins | surance | \$ | 60,000.00 | | |
| Maintenan | ce Contracts | \$ | 125,000.00 | | |
| Mapping / | magery | \$ | 16,000.00 | | |
| Medical Ex | pense | \$ | 100.00 | | |
| Member/du | es/subscriptions | \$ | 5,000.00 | | |
| Miscellane | ous/Professional Fees | \$ | 4,000.00 | | |
| Oper/Clear | n Supply | \$ | 15,500.00 | | |
| Payroll Exp | pense | \$ | 650,000.00 | | |
| Postage/Fi | reight | \$ | 300.00 | | |
| Public Edu | cation | \$ | 2,100.00 | | |
| Rental Equ | lipment | \$ | 1,500.00 | | |
| Telephone | Service Charge | \$ | 176,500.00 | | |
| Travel / Tra | aining | \$ | 35,000.00 | | |
| Wireless P | hase i | \$ | 15,500.00 | | |
| West Sma | rt 911 / A911 | \$ | 94,500.00 | | |
| West Txt 2 | 911 | <u>\$</u> | 29,000.00 | | |
| Total Oper | rating Expenses | \$ | 1,499,700.00 | \$ | 1,499,700.00 |
| • | NET INCOME 2018 | | | \$ | 226,993.29 |
| 2018 BEG | INNING UNRESTRICTED NET ASSET | S | | \$ | 1,061,731.00 |
| | 2018 Operating Funds Available | | | \$ | 1,288,724.29 |
| | Total 2018 Funds Available | | | \$ | 1,288,724.29 |
| Less: | Bond Principle 2010 Series | \$ | 145,000.00 | \$ | 145,000.00 |
| Less: | Interest 2010 Series Bond | \$ | 26,875.00 | \$ | 26,875.00 |
| Less: | Capital Expenditures: | \$ | 92,253.80 | \$ | 92,253.80 |
| Less: | Bond Principle 2016 Series | \$ | 50,000.00 | \$ | 50,000.00 |
| Less: | Interest Bond 2016 Series | \$ | 18,200.00 | \$ | 18,200.00 |
| | | \$ | - | \$ | - |

Lafourche Parish Communications District 2019 Budget Message

Members of the Board of Commissioners:

I have submitted to you the proposed Budget for the calendar year 2019. The budget is fiscally conservative and expenditures are budgeted within anticipated revenues. The budget document attached includes anticipated revenues and expenditures, on a modified accrual basis. There are certain significant aspects of the budget, which are detailed below.

Revenues

Revenues are received from money assessed telephone wireline and wireless subscribers in Lafourche Parish and pre-paid wireless submitted to the Louisiana Department of Revenue and disbursed to the parishes quarterly based on population. In April 2016 the board approved the increase on landline service charge to 5% on residential which is \$ 1.25 and 3.7% on business lines which is \$3.50. In the 2016 Regular Session HB 805 Act 665 and HB 678 Act 590 were approved to increase post paid wireless to \$1.25 and prepaid wireless from 2 % to 4%.

Expenditures

Expected expenditures are mainly made up of telephone service charges, payroll and building maintenance This is the twenty fifth year we experience a payroll and it's expenses. Normal administrative and operations cost make up the remainder of the expenses.

Summary

The budget is presented in a manner designed to assist in formulating a financial plan for the coming year. The ending fund balance consists of individual funds set aside for equipment upgrades.

unque Administrator

Lafourche Parish Communications District Proposed 2019 Budget Adopted : December 6, 2018

| Revenue | | | | | |
|------------------------------------|--------------------------------|---------------|--------------|----|--------------|
| Telephone Service Charge | | \$ | 1,727,000.00 | | |
| (wireline, wireless, interest) | | | | | |
| Total Revenue | | | | \$ | 1,727,000.00 |
| | | | | | |
| Administrative & Operating Expense | | | | | |
| Accounting/Auditing Fees | | \$ | 13,000.00 | | |
| Advertising | | \$ | 1,000.00 | | |
| Building Expense / Maintenance | | \$ | 125,000.00 | | |
| Employee Uniforms | | \$ | 1,000.00 | | |
| Equipment Maintenance | | \$ | 10,000.00 | | |
| Gas/mileage | | \$ | 2,500.00 | | |
| Health Insurance | | \$ | 110,000.00 | | |
| Legal | | \$ | 500.00 | | |
| Liability Insurance | | \$ | 60,000.00 | | |
| Maintenance Contracts | | \$ | 35,000.00 | | |
| Mapping / Imagery | | \$ | 20,000.00 | | |
| Medical Expense | | \$ | 1,000.00 | | |
| Member/dues/subscriptions | | \$ | 3,000.00 | | |
| Miscellaneous/Professional Fees | | \$ | 4,500.00 | | |
| Oper/Clean Supply | | \$ | 11,500.00 | | |
| Payroll Expense | | \$ | 720,000.00 | | |
| Postage/Freight | | \$ | 500.00 | | |
| Public Education | | \$ | 1,000.00 | | |
| Rental Equipment | | \$ | 2,000.00 | | |
| Telephone Service Charge | | \$ | 170,000.00 | | |
| Travel / Training | | \$ | 25,000.00 | | |
| Wireless Phase I | | \$ | 10,000.00 | | |
| West Smart 911 / A911 | | \$ | 94,500.00 | | |
| West Txt 2 911 | | \$ | 29,000.00 | | |
| Total Operating Expenses | | \$ | 1,450,000.00 | \$ | 1,450,000.00 |
| | | | | | |
| | NET INCOME 2019 | | | \$ | 277,000.00 |
| 2019 BEGINNING UNRESTRICTED NET | ASSETS | | | \$ | 956,395.49 |
| | | | | | |
| | 2019 Operating Funds Available | | | \$ | 1,233,395.49 |
| | Tata | l Funds Avai | ilahla | \$ | 1,233,395.49 |
| | 1012 | a i unus Avdi | | Ψ | 1,200,030.43 |
| Less: | Bond Principle 2010 Series | \$ | 155,000.00 | \$ | 155,000.00 |
| Less: | Interest Bond 2010 Series | \$ | 20,640.00 | \$ | 20,640.00 |
| Less: | Capital Expenditures: | \$ | 542,345.50 | \$ | 542,345.50 |
| Less: | Bond Principle 2016 Series | \$ | 55,000.00 | \$ | 55,000.00 |
| Less: | Interest Bond 2016 Series | \$ | 16,575.00 | \$ | 16,575.00 |
| | | \$ | - | | |
| | | | | | |

\$ 443,834.99

.

| | : | Amended 2017 Budget | | Projected 2018 Budget | : | Amended 2018 Budget | | Projected 2019 Budget | | Projected 2020 Budget | : | Projected 2021 Budget | | Projected 2022 Budget |
|-----------------------------------------------------|----------|--------------------------|----------|--------------------------|----------|--------------------------|----------|--------------------------|----------|-----------------------------------------|----------|--------------------------|----------|--------------------------|
| Income | | | | | • | | | | • | 4 000 00 | | 4 000 00 | | 1 000 00 |
| Interest Earnings | \$ | | \$ | 1,000.00 | \$ | 3,400.00 | \$ | 2,000.00 | \$ | 1,000.00 | \$ | 1,000.00 | \$ | 1,000.00 |
| Miscellaneous Income | \$ | 3,429.00 | | | \$ | 7,793.29 | | | | | | | | |
| Bond Proceeds 2016 | | | | | | 000 000 00 | \$ | 940,000.00 | \$ | 940.000.00 | \$ | 940,000.00 | \$ | 940,000.00 |
| Service Charge- Post Wireless | \$ | 937,500.00 | | 940,000.00 | \$ \$ | 920,000.00 255,500.00 | Ф | • | Ф | 260,000.00 | э \$ | 260,000.00 | \$ | 260,000.00 |
| Service Charge- Pre Wireless | \$ S | 210,000.00 575,000.00 | \$ | 260,000.00 535,000.00 | э 5 | 255,500.00 540,000.00 | | • | э \$ | 515,000.00 | s S | 515,000.00 | ŝ | 515,000.00 |
| Service Charge-Wireline | æ | 575,000.00 | Ŷ | 555,000.00 | φ | 540,000.00 | Ψ | 020,000.00 | ¥ | 313,000.00 | ٣ | 010,000.00 | Ť | 010,000.00 |
| Total Income | \$ | 1,727,929.00 | \$ | 1,736,000.00 | \$ | 1,726,693.29 | \$ | 1,727,000.00 | \$ | 1,716,000.00 | \$ | 1,716,000.00 | \$ | 1,716,000.00 |
| Expense | | | | | | | | | | | | | | |
| Accounting/Auditing Fees | \$ | 8,100.00 | \$ | 12,000.00 | \$ | 13,000.00 | \$ | 13,000.00 | \$ | 12,000.00 | \$ | 12,000.00 | \$ | 12,000.00 |
| Advertising | \$ | 800.00 | \$ | 1,000.00 | \$ | 500.00 | \$ | - | \$ | • | \$ | 1,000.00 | \$ | 1,000.00 |
| Building Expense & Maintenance | \$ | 135,000.00 | \$ | 125,000.00 | \$ | 80,000.00 | \$ | | \$ | 125,000.00 | \$ | 125,000.00 | \$ | 125,000.00 |
| Capital Expenditures | \$ | 326,725.03 | \$ | 582,345.50 | \$ | 92,253.80 | \$ | | \$ | • | \$ | 25,000.00 | \$ | 90,000.00 |
| Employee Uniforms | \$ | 1,500.00 | \$ | 1,000.00 | \$ | - | \$ | • | \$ | | \$ | 1,000.00 | \$ | 1,000.00 |
| Equipment Maintenance | \$ | 25,000.00 | \$ | 10,000.00 | \$ | 65,000.00 | \$ | • | \$ | • • • • • • • • • • • • • • • • • • • • | \$ | 10,000.00 | \$ | 10,000.00 |
| Gas/Mile/Auto Maintenance | \$ | 1,500.00 | \$ | 2,500.00 | \$ | 1,200.00 | \$ | • | \$ | • | \$ | 2,500.00 | \$ | 2,500.00 |
| Health Insurance | \$ | 100,000.00 | \$ | 110,000.00 | \$ | 110,000.00 | \$ | | \$ | - | \$ | 110,000.00 | \$ | 110,000.00 |
| | \$ | - | \$ | 500.00 | \$ | - | \$ | | \$ | | \$ | 500.00 | \$ | 500.00 |
| Liability Insurance | \$ | 50,000.00 | \$ | 50,000.00 | \$ | 60,000.00 | \$ | | \$ | | \$ | 60,000.00 | \$ | 60,000.00 |
| Long Term Liabilities Bond | \$ \$ | 231,023.33 175,000.00 | \$ \$ | 240,075.00 | \$ \$ | 240,075.00 | \$ \$ | • | \$ \$ | • | \$ \$ | 235,095.00 35,000.00 | \$ \$ | 176,050.00 35,000.00 |
| Maintenance Contracts Mapping / Imagery | ې \$ | 4,000.00 | ə S | 35,000.00 20,000.00 | э S | 125,000.00 16,000.00 | | • | φ S | | ÷ S | 20.000.00 | э S | 20,000.00 |
| Medical Expenses | ş S | 4,000.00 | э 5 | 1,000.00 | э \$ | 100.00 | * \$ | | | | \$ | 1,000.00 | s S | 1,000.00 |
| Memberships/dues/subscriptions | \$ | 1.700.00 | \$ | 1,000.00 | \$ | 5,000.00 | \$ | • | \$ | • | s | 3,000.00 | s | 3,000.00 |
| Miscellaneous | s | 500.00 | s | 500.00 | s | 1,500.00 | ŝ | | s | -, | s | 500.00 | s | 500.00 |
| Oper/Clean supplies | s | 11.500.00 | ŝ | 11.500.00 | s | 15,500.00 | Š | | ŝ | | s | 11,500.00 | s | 11,500.00 |
| Payroll Expenses | s | 608,000.00 | s | 650,000.00 | s | 650,000.00 | ŝ | • | s | | s | 730,000.00 | s | 735,000.00 |
| Postage and Freight | s | 120.00 | s | 500.00 | s | 300.00 | ŝ | • | s | - | s | 500.00 | s | 500.00 |
| Professional Fees | s | 15,500.00 | - | 20.000.00 | s | 2,500.00 | Ś | | \$ | | \$ | 4,000.00 | \$ | 4,000.00 |
| Public Education | \$ | 1,000.00 | \$ | 1,000.00 | \$ | 2,100.00 | \$ | 1,000.00 | \$ | 1,000.00 | \$ | 1,000.00 | \$ | 1,000.00 |
| Rental Equipment | \$ | 1,500.00 | \$ | 2,000.00 | \$ | 1,500.00 | \$ | 2,080.60 | \$ | 2,000.00 | \$ | 2,000.00 | \$ | 2,000.00 |
| Telephone Network Service Charge | \$ | 260,000.00 | \$ | 170,000.00 | \$ | 176,500.00 | \$ | 170,000.00 | \$ | 170,000.00 | \$ | 170,000.00 | \$ | 170,000.00 |
| Travel and Training | \$ | 21,000.00 | \$ | 15,000.00 | \$ | 35,000.00 | \$ | 25,000.00 | \$ | 25,000.00 | \$ | 25,000.00 | \$ | 25,000.00 |
| Wireless Phase I | \$ | 10,000.00 | \$ | 10,000.00 | \$ | 15,500.00 | \$ | 10,000.00 | \$ | 10,000.00 | \$ | 10,000.00 | \$ | 10,000.00 |
| Intrado/ West Smart 911 & A911 | \$ | - | \$ | 39,004.00 | \$ | 94,500.00 | \$ | 94,500.00 | \$ | 94,500.00 | \$ | 94,500.00 | \$ | 94,500.00 |
| Intrado / West Txt 2 911 | \$ | - | \$ | 9,600.00 | \$ | 29,000.00 | \$ | 29,000.00 | \$ | 29,000.00 | \$ | 29,000.00 | \$ | 29,000.00 |
| Total Expenses | \$ | 1,990,068.36 | \$ | 2,120,724.50 | \$ | 1,832,028.80 | \$ | 2,239,560.50 | \$ | 1,772,762.50 | \$ | 1,719,095.00 | \$ | 1,730,050.00 |
| Net Income | \$ | (262,139.36) | \$ | (384,724.50) | \$ | (105,335.51) | • | | \$ | (56,762.50) | \$ | (3,095.00) | \$ | (14,050.00) |
| Unrestricted Beginning Net Assets | \$ | 965,009.00 | | 702,869.64 | | 1,061,731.00 | | = | | - | | 387,072.49 | | 383,977.49 |
| Ending Net Assets | \$ | 702,869.64 | \$ | 318,145.14 | \$ | 956,395.49 | \$ | - | \$ | | \$ | 383,977.49 | \$ | 369,927.49 |
| 1 | | 2017 | | 2018 | | 2018 | | 2019 | | 2020 | | 2021 | | 2021 |
| Long Term Liabilities | • | | | | | | | | | 40.075.00 | | | | |
| Bond Debt Interest 2010 Bond Debt Principal 2010 | \$ \$ | 32,895.00 140,000.00 | | 26,875.00 | | 26,875.00 145,000.00 | | | | | | 7,095.00 | | - |
| Bond Debt Interest 2016 | Տ | 18,128.33 | | 145,000.00 18,200.00 | | 18,200.00 | • | • | | - | | 155,000.00 | | - |
| Bond Debt Principal 2016 | э 5 | 40,000.00 | | 50,000.00 | | 50,000.00 | | • | | | | 13,000.00 60,000.00 | | 11,050.00 165,000.00 |
| Total Long Term Liabilities | ŝ | 231,023.33 | | 240,075.00 | | 240,075.00 | | - | | | | 235,095.00 | | 176,050.00 |
| | Ψ | 2017 | ¥ | 2018 | Ψ | 2018 | ÷ | 2019 | Ψ | | Ψ | | Ŷ | |
| Capital Outlay | | 2017 | | 2010 | | 2010 | | 2013 | | 2020 | | 2019 | | 2020 |
| 911 CPE Equipment & Upgrades | \$ | 29,254.86 | \$ | 25,000.00 | \$ | 2,510.00 | \$ | 20,000.00 | \$ | 75,000.00 | \$ | 25,000.00 | \$ | 75,000.00 |
| Building Improvements | \$ | _0,204.00 | \$ | 400,000.00 | | 3,892.50 | | | | • | * | 20,000.00 | \$ \$ | |
| Camera System | \$ | - | \$ | 25,000.00 | | 14,000.00 | • | , | • | | | | * | - |
| Office Computers network tv | \$ | 4,047.47 | - | 15,000.00 | | 2,979.00 | \$ | 15,000.00 | | | | | \$ | 15,000.00 |
| Office Furniture | \$ | - | \$ | 10,000.00 | | 4,465.00 | · | | | | | | • | |
| CAD / | \$ | 107,345.50 | \$ | 107,345.50 | | 64,407.30 | \$ | 107,345.50 | | | | | | |
| Training Videos Radio System | \$ | 32,000.00 | \$ | • | \$ | - | | | | | | | | |
| Radio System & Tower | \$ | 154,077.20 | | | | | | | | | | | | |
| Total Capital Expenses | \$ | 326,725.03 | \$ | 582,345.50 | \$ | 92,253.80 | \$ | 542,345.50 | \$ | 75,000.00 | \$ | 25,000.00 | \$ | 90,000.00 |

At the scheduled meeting of the Lafourche Parish Communications District on December 6, 2018 on a Motion by _____, seconded by _____

and on a unanimous vote, the proposed amended budget for 2019 was adopted giving the Treasurer and the Administrator authority to adjust amounts within the line items without changing the total expenditures.

The Board of Commissioners may make any changes they deem necessary. If any of these changes increase the proposed spending by an amount greater than five percent (5%), an amended budget must be adopted and forwarded to the proper agencies. These agencies are Lafourche Parish Council, and the State of Louisiana Legislative Auditor.

L 19 10/2018

Katie Zaringue, Administrator Date Lafourche Parish Communications District Post Office Box 1157 Raceland, LA 70394 (985)435-2105

Lafourche Parish Communications District NOTICE OF COMPLETION 2019 Budget

| On motion | by | the | following amended bu | dget for the | period January 1, 2019 to December 3 | 1, 20 |
|-------------------------|---------------------------------------|-----------|------------------------|------------------------|--------------------------------------|-------|
| vas adopte | ed on December 6, 2018 | | | | | |
| • | s a summary of the adopted amended bu | udget fo | r January 1, 2019 to D | ecember 3 [.] | 1, 2019 | |
| Revenue | | | | | | |
| Felephone | Service Charge | \$ | 1,727,000.00 | | | |
| wireline, w | rireless, interest) | | | | | |
| Total Reve | nue | | | \$ | 1,727,000.00 | |
| Administra | ative & Operating Expense | | | | | |
| | /Auditing Fees | \$ | 13,000.00 | | | |
| Advertising | | \$ | 1,000.00 | | | |
| Building Ex | pense / Maintenance | \$ | 125,000.00 | | | |
| Employee l | Uniforms | \$ | 1,000.00 | | | |
| 1 | Maintenance | \$ | 10,000.00 | | | |
| Gas / milea | age | \$ | 2,500.00 | | | |
| -lealth Insu | irance | \$ | 110,000.00 | | | |
| _egal | | \$ | 500.00 | | | |
| iability Ins | surance | \$ | 60,000.00 | | | |
| Maintenand | ce Contracts | \$ | 35,000.00 | | | |
| Mapping / I | magery | \$ | 20,000.00 | | | |
| Medical Ex | pense | \$ | 1,000.00 | | | |
| Member/du | es/subscriptions | \$ | 3,000.00 | | | |
| Viscellaned | ous/Professional Fees | \$ | 4,500.00 | | | |
| Oper/Clean | n Supply | \$ | 11,500.00 | | | |
| ^o ayroll Exp | ense | \$ | 720,000.00 | | | |
| Postage/Fr | reight | \$ | 500.00 | | | |
| Public Edu | cation | \$ | 1,000.00 | | | |
| Rental Equ | ipment | \$ | 2,000.00 | | | |
| Felephone | Service Charge | \$ | 170,000.00 | | | |
| Fravel / Tra | aining | \$ | 25,000.00 | | | |
| Nireless Pi | hase I | \$ | 10,000.00 | | | |
| Nest Smar | rt 911 / A911 | \$ | 94,500.00 | | | |
| Nest Txt 2 | 911 | <u>\$</u> | 29,000.00 | | | |
| Fotal Oper | rating Expenses | \$ | 1,450,000.00 | \$ | 1,450,000.00 | |
| • | NET INCOME 2019 | | | \$ | 277,000.00 | |
| 2018 BEGI | INNING UNRESTRICTED NET ASSETS | | | \$ | 956,395.49 | |
| | 2019 Operating Funds Available | | | \$ | 1,233,395.49 | |
| | Total 2019 Funds Available | | | \$ | 1,233,395.49 | |
| _ess: | Bond Principle 2010 Series | \$ | 155,000.00 | \$ | 155,000.00 | |
| _ess: | Interest 2010 Series Bond | \$ | 20,640.00 | \$ | 20,640.00 | |
| .ess: | Capital Expenditures: | \$ | 542,345.50 | \$ | 542,345.50 | |
| _ess: | Bond Principle 2016 Series | \$ | 55,000.00 | \$ | 55,000.00 | |
| _ess: | Interest Bond 2016 Series | \$ | 16,575.00 | \$ | 16,575.00 | |



P.O. Box 1157, Raceland, LA 70394 Phone (985) 435-2105 Fax (985) 537-6906

Louisiana Legislative Auditor Statewide Agreed-Upon Procedures

At the meeting of the Board of Commissioners of the Lafourche Parish Communications District held on the 5th day of July 2018, pursuant to due notice, at which a quorum of the Board was present, on motion by ______, seconded by ______. The following Agreed-Upon Procedures was unanimously

adopted:

Reggie Pitre, Chairman

Debbie Gautreaux, Secretary/Treasurer

Katie Zeringue, Administrator

BUDGETING

The administrator will annually submit a budget to the board of commissioners at the October meeting for review. The Budget will be published in the official journal "Daily Comet" and a public hearing will be scheduled before the December regular meeting. The proposed budget shall be adopted at the December meeting.

The budget is prepared by using estimated figures from the previous year expenses and revenue received.

The budget can be amended by the board of commissioners at any quarterly or special meeting at which a quorum is present and voting.

The Board of Commissioners will be provided at all quarterly meetings a financial report budget vs actual along with other financial reports for review and approval under agenda item financial reports.

BANKING

DEPOSITS & CASH RECEIPTS

All checks received will be deposited into the LPCD Investment Account with Capital Bank in a timely manner, if total received is \$10,000.00 or over it will be deposited the day of receipt.

Cash receipts are mailed monthly, quarterly or annually depending on the telephone company or wireless provider. The Louisiana Department of Revenue does automatic deposit quarterly for prepaid wireless.

All deposits and cash receipts are kept and filed in the cash receipts binder.

TRANSFERS

All transfer will be done by using the districts transfer form and the form will require two signatures. The form will be emailed to the public funds representative assigned by the bank to complete the transfer. Transfers will then be entered into the accounting program by the administrator or administrative assistant.

All revenue is deposited into the investment account the amount needed for operations will be transferred from the investment account into the operating account, all other transfer will be from the operating account into other accounts. Ex. Payroll, bond sinking

RECONCILIATIONS

Monthly bank statements will be opened and reviewed by a board member or administrative staff and will be initialed by the reviewer. The administrator or administrative assistant will reconcile the account a copy of the reconciliation form will be attached to the statement the secretary/treasurer will review the reconciliation upon completion it will be filed in the bank statement binder.

PURCHASING

Louisiana Public Bid Law will be followed for all major purchases and approved by the Communications District Board. Operations purchases will be made locally if available and cost effective.

Purchasing of items utilized for daily operations of the district is overseen by the Administrator and/or pre-approved by the Administrator. Large items that exceed \$5000 per purchase will be presented to the Board for approval prior to purchase being completed.

- 1. Purchases are initiated by the Administrator
- 2. The Administrator approves all vendors utilized by the district.
- 3. The Communications District does not utilize purchase orders and/or purchase requisitions.
- 4. Bid law compliance is adhered to by the Communications District for all purchases and/or expenditures that are regulated and exceed the dollar amount for allowed items per the state bid law.
- 5. All documentation for bids and price quotes are maintained within the districts files per the State Public Records law requirements.

DISBURSEMENTS

Invoices are paid upon receipt and approved by the Communications District Board at the quarterly board meetings. All reoccurring invoices are paid monthly.

Invoices are received and reviewed by the administrator or administrative assistant for payment.

The administrator or the administrative assistant prepares and mails payments. Check stub is attached to the invoice and filed in the invoice for payment binders. The board is provided with reports of invoices paid.

PAYROLL/PERSONNEL

PAYROLL PROCESSING

Employees are paid b-weekly payroll is processed by the Administrator and/or the Administrative Assistant.

TIME SHEETS

Telecommunicator's timesheets are kept by the operations supervisor. Administrative staff keeps their own time sheets salaried employees are not required to keep a time sheet. Time sheets are then presented to the employees for their review and signature. The times sheets are then given to the administrative assistant for review and then payroll is processed by the administrator or the administrative assistant.

CONTRACTING

All new contracts will be approved by the board at a quarterly or special meeting.

CREDIT CARDS/DEBIT CARDS/Fuel Cards/P-Cards

Employees will be reimbursed for any purchases made for the District upon providing the receipts. The LPCD does not have any credit cards. Employees use personal credit card if needed and are reimbursed.

TRAVEL

Travel expenses (registration, room, mileage or airfare will be paid by the Lafourche Communications District or reimbursed to employee upon providing the receipts. Louisiana State Travel Guide will be used for mileage rate reimbursement and per diem.

- 1. Expenses that will be covered with prior approval are transportation, lodging, registration and meals.
- 2. Transportation will be covered based on the location and distance. If air fare is required expenses will be within reason of the basic passenger fare. If an employee or board member choses to drive verses flying they may receive reimbursement equal to the dollar value of the air fare amount. If travel location is found to be more feasible to drive, mileage will be paid based upon the current rate in the Louisiana State Travel Guide allowance upon utilizing person vehicle.

Meal per diem - will be advanced prior to travel. Such per diems will be based on the Louisiana State Travel Guide allowable amount for the destination of the event. Lodging - will be covered by one of two means, (1) advance funds on total expense of hotel stay or reimbursed upon obtaining the receipts

Registration – expenses for registration will be covered prior to attendance if possible.

- 3. Person's traveling will be responsible for submitting receipts for lodging immediately following event.
- 4. Travel for employees is approved by the Administrator based on each request or event that is directly related to communications operations and or training and if funds are available in the budget. Administrator travel will be approved by the board.

ETHICS

Employees and Board of Commissioners will comply with all Louisiana State Ethics Laws.


All employee's and members of the board must annually complete the Louisiana ethics training seminar by means of in person class or online webinar.

- 1. Prohibition The Communications District adheres to rulings as defined in the state statute.
- 2. Action the Communications District will notify legal counsel Lafourche Parish District Attorney's office if ethic violation takes place
- 3. System violations are monitored by the Administrator and Board.
- 4. Requirement The Communications District personnel and board of officers complete the online ethics training seminar providing verification copies of certificates of completion.

DEBT SERVICES



Number of Calls : 5,801

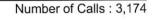



| Month | Number of Calls | Percentage (%) | Cumulative (%) |
|----------------|-----------------|----------------|----------------|
| 2018 - October | 5,801 | 100.00 | 100.00 |
| | 5,801 | 100.00 | |

Lafourche Parish Communications District E-911 September 2012 September 2012 September 2012 September 2012 District 2012 Distr

Call Volume per Month


To: 10/31/2018 23:59:59






| <u>Month</u> | Number of Calls | Percentage (%) | Cumulative (%) |
|----------------|-----------------|----------------|----------------|
| 2018 - October | 3,174 | 100.00 | 100.00 |
| | 3,174 | 100.00 | |

-





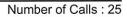



| Month | Number of Calls | Percentage (%) | Cumulative (%) |
|----------------|-----------------|----------------|----------------|
| 2018 - October | 2,692 | 100.00 | 100.00 |
| | 2,692 | 100.00 | |

Lafourche Parish Communications District Egggggg Baber Syssse PowerLocate, Undefined Line Group/Pool: LG - 9-1-1 Class of Service: VOIP

Call Volume per Month

To: 10/31/2018 23:59:59







2018 - October

| Month | Number of Calls | Percentage (%) | Cumulative (%) |
|----------------|-----------------|----------------|----------------|
| 2018 - October | 25 | 100.00 | 100.00 |
| | 25 | 100.00 | |

*

Lafourche Parish
Communications DistrictCall Volume per MonthE-911OutputSSSSSSSSSSSSSOutputFrom:10/01/2018 00:00:00PSAP:PowerLocate, UndefinedLine Group/Pool:LG - 9-1-1Class of Service:WPH1





| <u>Month</u> | Number of Calls | Percentage (%) | Cumulative (%) |
|----------------|-----------------|----------------|----------------|
| 2018 - October | 669 | 100.00 | 100.00 |
| | 669 | 100.00 | |

.

Lafourche Parish Communications District E 9911 E 9911 E 9911 E 10/01/2018 00:00:00 PowerLocate, Undefined LG - 9-1-1


WPH2

Class of Service:

Call Volume per Month

To: 10/31/2018 23:59:59





2018 - October

| Month | Number of Calls | Percentage (%) | Cumulative (%) |
|----------------|-----------------|----------------|----------------|
| 2018 - October | 1,998 | 100.00 | 100.00 |
| | 1,998 | 100.00 | |

1



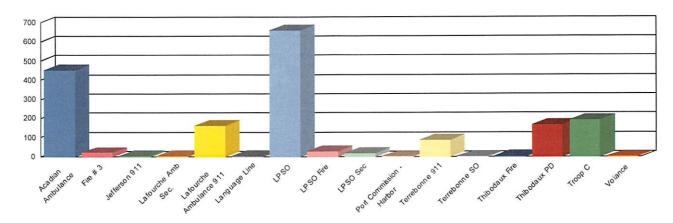
Call Transfer Volume per Agency

 From:
 10/01/2018 00:00:00
 To:
 10/31/2018 23:59:59

 PSAP:
 PowerLocate, Undefined

 Agency:
 Acadian Ambulance, Acadian Ambulance Secondary, Fire # 3, Fire # 3 - Sec., Jefferson 911, Lafourche Amb Sec., Lafourche Ambulance 911, Language Line, LPSO, LPSO Fire, LPSO Sec, Port Commission - Harbor, SO Fire, St Charles 911, St James - C, Terrebonne 911, Terrebonne SO, Thibodaux Fire, Thibodaux Fire SEC, Thibodaux PD, Thibodaux PD SEC, Troop C, Voiance

Number of Transfers : 1,806



| Agency | Number of Calls | Transferred | Percentage (%) |
|--------------------------|-----------------|-------------|----------------|
| Acadian Ambulance | 450 | 452 | 25.03 |
| Fire # 3 | 21 | 21 | 1.16 |
| Jefferson 911 | 5 | 5 | 0.28 |
| Lafourche Amb Sec. | 5 | 5 | 0.28 |
| Lafourche Ambulance 911 | 162 | 163 | 9.03 |
| Language Line | 3 | 3 | 0.17 |
| LPSO | 657 | 660 | 36.54 |
| LPSO Fire | 27 | 27 | 1.50 |
| LPSO Sec | 17 | 18 | 1.00 |
| Port Commission - Harbor | 1 | 1 | 0.06 |
| Terrebonne 911 | 86 | 86 | 4.76 |
| Terrebonne SO | 1 | 1 | 0.06 |
| Thibodaux Fire | 5 | 5 | 0.28 |
| Thibodaux PD | 166 | 167 | 9.25 |
| Troop C | 190 | 191 | 10.58 |
| Voiance | 1 | 1 | 0.06 |
| | | 1,806 | |

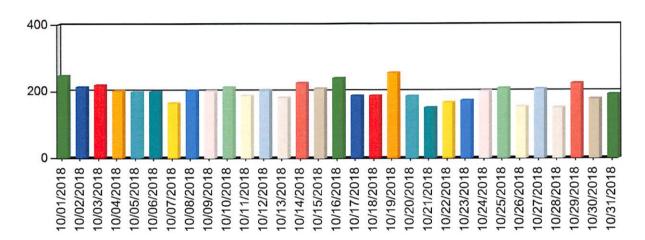
Lafourche Parish Communications District



Call Volume per Day

To: 10/31/2018 23:59:59

Number of Calls : 6,104



| Day | Number of Calls | Percentage (%) | Cumulative (%) |
|------------|-----------------|----------------|----------------|
| 10/01/2018 | 246 | 4.03 | 4.03 |
| 10/02/2018 | 212 | 3.47 | 7.50 |
| 10/03/2018 | 218 | 3.57 | 11.07 |
| 10/04/2018 | 200 | 3.28 | 14.35 |
| 10/05/2018 | 197 | 3.23 | 17.58 |
| 10/06/2018 | 198 | 3.24 | 20.82 |
| 10/07/2018 | 164 | 2.69 | 23.51 |
| 10/08/2018 | 201 | 3.29 | 26.80 |
| 10/09/2018 | 200 | 3.28 | 30.08 |
| 10/10/2018 | 212 | 3.47 | 33.55 |
| 10/11/2018 | 187 | 3.06 | 36.62 |
| 10/12/2018 | 203 | 3.33 | 39.94 |
| 10/13/2018 | 181 | 2.97 | 42.91 |
| 10/14/2018 | 225 | 3.69 | 46.59 |
| 10/15/2018 | 209 | 3.42 | 50.02 |
| 10/16/2018 | 239 | 3.92 | 53.93 |
| 10/17/2018 | 186 | 3.05 | 56.98 |
| 10/18/2018 | 186 | 3.05 | 60.03 |
| 10/19/2018 | 255 | 4.18 | 64.20 |

Power MIS® Call Volume per [Period] - [Day]

Generated on: 11/08/2018 12:32:02

| Day | Number of Calls | Percentage (%) | Cumulative (%) |
|------------|-----------------|----------------|----------------|
| 10/20/2018 | 185 | 3.03 | 67.23 |
| 10/21/2018 | 151 | 2.47 | 69.71 |
| 10/22/2018 | 166 | 2.72 | 72.43 |
| 10/23/2018 | 172 | 2.82 | 75.25 |
| 10/24/2018 | 200 | 3.28 | 78.52 |
| 10/25/2018 | 209 | 3.42 | 81.95 |
| 10/26/2018 | 154 | 2.52 | 84.47 |
| 10/27/2018 | 207 | 3.39 | 87.86 |
| 10/28/2018 | 151 | 2.47 | 90.33 |
| 10/29/2018 | 223 | 3.65 | 93.99 |
| 10/30/2018 | 177 | 2.90 | 96.89 |
| 10/31/2018 | 190 | 3.11 | 100.00 |
| | 6,104 | 100.00 | |

•

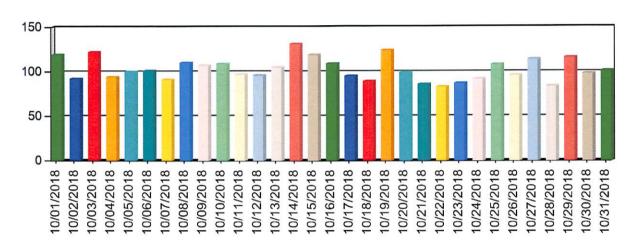
Lafourche Parish Communications District



Call Volume per Day

To: 10/31/2018 23:59:59

Number of Calls : 3,174



| Day | Number of Calls | Percentage (%) | Cumulative (%) |
|------------|-----------------|----------------|----------------|
| 10/01/2018 | 119 | 3.75 | 3.75 |
| 10/02/2018 | 92 | 2.90 | 6.65 |
| 10/03/2018 | 122 | 3.84 | 10.49 |
| 10/04/2018 | 94 | 2.96 | 13.45 |
| 10/05/2018 | 100 | 3.15 | 16.60 |
| 10/06/2018 | 101 | 3.18 | 19.79 |
| 10/07/2018 | 91 | 2.87 | 22.65 |
| 10/08/2018 | 110 | 3.47 | 26.12 |
| 10/09/2018 | 107 | 3.37 | 29.49 |
| 10/10/2018 | 109 | 3.43 | 32.92 |
| 10/11/2018 | 97 | 3.06 | 35.98 |
| 10/12/2018 | 96 | 3.02 | 39.00 |
| 10/13/2018 | 105 | 3.31 | 42.31 |
| 10/14/2018 | 131 | 4.13 | 46.44 |
| 10/15/2018 | 119 | 3.75 | 50.19 |
| 10/16/2018 | 109 | 3.43 | 53.62 |
| 10/17/2018 | 95 | 2.99 | 56.62 |
| 10/18/2018 | 89 | 2.80 | 59.42 |

Power MIS® Call Volume per [Period] - [Day]


Generated on: 11/08/2018 12:32:41

| Dav | Number of Calls | Percentage (%) | Cumulative (%) |
|------------|-----------------|----------------|----------------|
| 10/19/2018 | 124 | 3.91 | 63.33 |
| 10/20/2018 | 99 | 3.12 | 66.45 |
| 10/21/2018 | 86 | 2.71 | 69.16 |
| 10/22/2018 | 83 | 2.61 | 71.77 |
| 10/23/2018 | 87 | 2.74 | 74.51 |
| 10/24/2018 | 92 | 2.90 | 77.41 |
| 10/25/2018 | 108 | 3.40 | 80.81 |
| 10/26/2018 | 96 | 3.02 | 83.84 |
| 10/27/2018 | 114 | 3.59 | 87.43 |
| 10/28/2018 | 84 | 2.65 | 90.08 |
| 10/29/2018 | 116 | 3.65 | 93.73 |
| 10/30/2018 | 98 | 3.09 | 96.82 |
| 10/31/2018 | 101 | 3.18 | 100.00 |
| | 3,174 | 100.00 | |

Ŧ



Number of Calls : 5,314




| <u>Month</u> | Number of Calls | Percentage (%) | Cumulative (%) |
|-----------------|-----------------|----------------|----------------|
| 2018 - November | 5,314 | 100.00 | 100.00 |
| | 5,314 | 100.00 | |

.

Lafourche Parish Communications District E-911 September 201 September 201 September 201 PowerLocate, Undefined Line Group/Pool: LG - 9-1-1

Call Volume per Month

To: 11/30/2018 23:59:59




| Month | Number of Calls | Percentage (%) | Cumulative (%) |
|-----------------|-----------------|----------------|----------------|
| 2018 - November | 2,682 | 100.00 | 100.00 |
| | 2,682 | 100.00 | |

Lafourche Parish Communications District From: 11/01/2018 00:00:00 To: PSAP: PowerLocate, Undefined Line Group/Pool: LG - 9-1-1 VOIP, WPH1, WPH2, WRLS Class of Service:

Call Volume per Month

11/30/2018 23:59:59

Number of Calls : 2,234



2018 - November

| Month | Number of Calls | Percentage (%) | Cumulative (%) |
|-----------------|-----------------|----------------|----------------|
| 2018 - November | 2,234 | 100.00 | 100.00 |
| ÷ | 2,234 | 100.00 | |


*

Lafourche Parish Communications District E-9911 E-9911 E-9911 E-9911 E-9911 E-9911 E-9911 E-9911 E-9912 E-9

Call Volume per Month

To: 11/30/2018 23:59:59

Number of Calls : 30



2018 - November

| Month | Number of Calls | Percentage (%) | Cumulative (%) |
|-----------------|-----------------|----------------|----------------|
| 2018 - November | 30 | 100.00 | 100.00 |
| | 30 | 100.00 | |


.

Lafourche Parish Communications District E-911 Sevential Struct Sevential Struct Sevential Struct PSAP: Line Group/Pool: Line Group/Pool: Class of Service: Hold Struct Sevential Struct Sevential Struct Str

Call Volume per Month

To: 11/30/2018 23:59:59

Number of Calls : 472




2018 - November

| Month | Number of Calls | Percentage (%) | Cumulative (%) |
|-----------------|-----------------|----------------|----------------|
| 2018 - November | 472 | 100.00 | 100.00 |
| | 472 | 100.00 | |

-

Lafourche Parish
Communications DistrictCall Volume per MonthE-911Call Volume per MonthE-911Call Volume per MonthE - 911Call Volume per MonthFrom:
PSAP:
Deservice:11/01/2018 00:00:00PSAP:
Deservice:PowerLocate, Undefined
Deservice:From:
Deservice:11/01/2018 00:00:00From:
Deservice:11/01/2018 00:00:00From:
Deservice:11/0



2018 - November

| Month | Number of Calls | Percentage (%) | Cumulative (%) |
|-----------------|-----------------|----------------|----------------|
| 2018 - November | 1,732 | 100.00 | 100.00 |
| | 1,732 | 100.00 | |

-



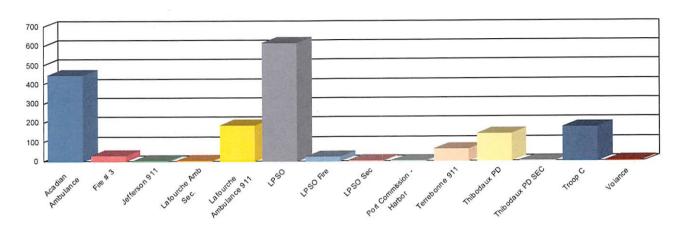
Call Transfer Volume per Agency

 From:
 11/01/2018 00:00:00
 To:
 11/30/2018 23:59:59

 PSAP:
 PowerLocate, Undefined

 Agency:
 Acadian Ambulance, Fire # 3, Jefferson 911, Lafourche Amb Sec., Lafourche Ambulance 911, Language Line, LPSO, LPSO Fire, LPSO Sec, Port Commission - Harbor, SO Fire, Terrebonne 911, Thibodaux PD, Thibodaux PD SEC, Troop C, Voiance

Number of Transfers : 1,698



| Agency | Number of Calls | Transferred | Percentage (%) |
|--------------------------|-----------------|-------------|----------------|
| Acadian Ambulance | 444 | 447 | 26.33 |
| Fire # 3 | 28 | 28 | 1.65 |
| Jefferson 911 | 5 | 5 | 0.29 |
| Lafourche Amb Sec. | 2 | 2 | 0.12 |
| Lafourche Ambulance 911 | 187 | 187 | 11.01 |
| LPSO | 613 | 615 | 36.22 |
| LPSO Fire | 25 | 25 | 1.47 |
| LPSO Sec | 5 | 5 | 0.29 |
| Port Commission - Harbor | 1 | 1 | 0.06 |
| Terrebonne 911 | 62 | 64 | 3.77 |
| Thibodaux PD | 141 | 141 | 8.30 |
| Thibodaux PD SEC | 1 | 1 | 0.06 |
| Troop C | 174 | 175 | 10.31 |
| Voiance | 2 | 2 | 0.12 |
| | | 1,698 | |

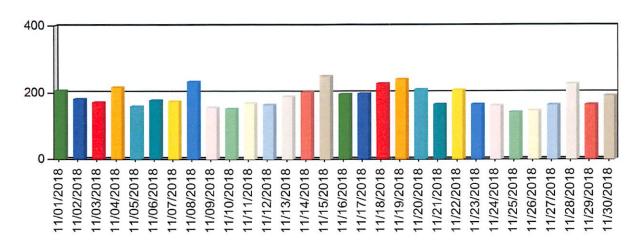
Lafourche Parish Communications District



Call Volume per Day

To: 11/30/2018 23:59:59

Number of Calls : 5,573



| Day | Number of Calls | Percentage (%) | Cumulative (%) |
|------------|-----------------|----------------|----------------|
| 11/01/2018 | 206 | 3.70 | 3.70 |
| 11/02/2018 | 180 | 3.23 | 6.93 |
| 11/03/2018 | 170 | 3.05 | 9.98 |
| 11/04/2018 | 215 | 3.86 | 13.83 |
| 11/05/2018 | 158 | 2.84 | 16.67 |
| 11/06/2018 | 176 | 3.16 | 19.83 |
| 11/07/2018 | 173 | 3.10 | 22.93 |
| 11/08/2018 | 232 | 4.16 | 27.09 |
| 11/09/2018 | 155 | 2.78 | 29.88 |
| 11/10/2018 | 151 | 2.71 | 32.59 |
| 11/11/2018 | 168 | 3.01 | 35.60 |
| 11/12/2018 | 163 | 2.92 | 38.53 |
| 11/13/2018 | 188 | 3.37 | 41.90 |
| 11/14/2018 | 200 | 3.59 | 45.49 |
| 11/15/2018 | 249 | 4.47 | 49.96 |
| 11/16/2018 | 194 | 3.48 | 53.44 |
| 11/17/2018 | 196 | 3.52 | 56.95 |
| 11/18/2018 | 226 | 4.06 | 61.01 |
| 11/19/2018 | 239 | 4.29 | 65.30 |

Power MIS® Call Volume per [Period] - [Day]

Generated on: 12/03/2018 07:41:30

| | Number of Calls | Percentage (%) | Cumulative (%) |
|------------|-----------------|----------------|----------------|
| 11/20/2018 | 209 | 3.75 | 69.05 |
| 11/21/2018 | 164 | 2.94 | 71.99 |
| 11/22/2018 | 207 | 3.71 | 75.70 |
| 11/23/2018 | 164 | 2.94 | 78.65 |
| 11/24/2018 | 161 | 2.89 | 81.54 |
| 11/25/2018 | 141 | 2.53 | 84.07 |
| 11/26/2018 | 146 | 2.62 | 86.69 |
| 11/27/2018 | 163 | 2.92 | 89.61 |
| 11/28/2018 | 226 | 4.06 | 93.67 |
| 11/29/2018 | 163 | 2.92 | 96.59 |
| 11/30/2018 | 190 | 3.41 | 100.00 |
| - | 5,573 | 100.00 | |

•

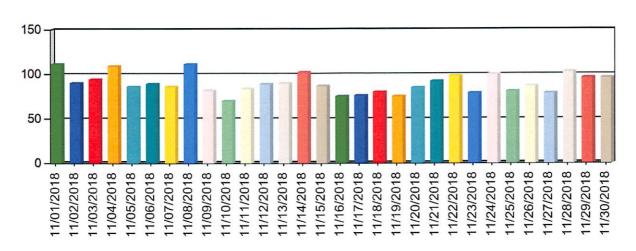
Lafourche Parish Communications District



Call Volume per Day

To: 11/30/2018 23:59:59

Number of Calls : 2,682



| Day | Number of Calls | Percentage (%) | Cumulative (%) |
|------------|-----------------|----------------|----------------|
| 11/01/2018 | 111 | 4.14 | 4.14 |
| 11/02/2018 | 90 | 3.36 | 7.49 |
| 11/03/2018 | 94 | 3.50 | 11.00 |
| 11/04/2018 | 109 | 4.06 | 15.06 |
| 11/05/2018 | 86 | 3.21 | 18.27 |
| 11/06/2018 | 89 | 3.32 | 21.59 |
| 11/07/2018 | 86 | 3.21 | 24.79 |
| 11/08/2018 | 111 | 4.14 | 28.93 |
| 11/09/2018 | 82 | 3.06 | 31.99 |
| 11/10/2018 | 70 | 2.61 | 34.60 |
| 11/11/2018 | 84 | 3.13 | 37.73 |
| 11/12/2018 | 89 | 3.32 | 41.05 |
| 11/13/2018 | 90 | 3.36 | 44.41 |
| 11/14/2018 | 102 | 3.80 | 48.21 |
| 11/15/2018 | 87 | 3.24 | 51.45 |
| 11/16/2018 | 75 | 2.80 | 54.25 |
| 11/17/2018 | 76 | 2.83 | 57.08 |
| 11/18/2018 | 80 | 2.98 | 60.07 |

Power MIS® Call Volume per [Period] - [Day]

Generated on: 12/03/2018 07:42:29

| Day | Number of Calls | Percentage (%) | Cumulative (%) |
|------------|-----------------|----------------|----------------|
| 11/19/2018 | 75 | 2.80 | 62.86 |
| 11/20/2018 | 85 | 3.17 | 66.03 |
| 11/21/2018 | 92 | 3.43 | 69.46 |
| 11/22/2018 | 98 | 3.65 | 73.12 |
| 11/23/2018 | 79 | 2.95 | 76.06 |
| 11/24/2018 | 100 | 3.73 | 79.79 |
| 11/25/2018 | 81 | 3.02 | 82.81 |
| 11/26/2018 | 87 | 3.24 | 86.06 |
| 11/27/2018 | 79 | 2.95 | 89.00 |
| 11/28/2018 | 103 | 3.84 | 92.84 |
| 11/29/2018 | 96 | 3.58 | 96.42 |
| 11/30/2018 | 96 | 3.58 | 100.00 |
| | 2,682 | 100.00 | |

7



Lafourche Parish Communications District

P.O. Box 1157, Raceland, LA 70394 Phone (985) 537-3580 Fax (985) 537-6906

Lafourche Parish Communications District 2019 Meeting Dates <u>Meeting Time: 1:00 PM</u> Location: Lafourche Parish Communications District 111 Dunkleman Drive Raceland, LA 70394

Thursday, January 3, 2019 Thursday, April 4, 2019 Thursday, July 11, 2019* Thursday, October 3, 2019 Thursday, December 5, 2019