

Lafourche Parish Communications District

P.O. Box 1157, Raceland, LA 70394 Phone (985) 537-3580 Fax (985) 537-6906

Lafourche Parish Communications District 2016 Meeting Dates Meeting Time: 1:00 PM

Location:

Lafourche Parish Communications District 111 Dunkleman Drive Raceland, LA 70394

Thursday, January 7, 2016, Rescheduled to January 21, 2016

Thursday, April 7, 2016 Rescheduled to April 28, 2016

Thursday, July 7, 2016

Thursday, October 6, 2016 Rescheduled to November 3, 2016

Thursday, December 1, 2016

LAFOURCHE PARISH COMMUNICATIONS DISTRICT

4 year term

7 - Member Board RS 33:9103 created

Act 1029 / 1999 Legislative Session

Ordinances: 1484,1519,1523,1541,1880,1896, and 1904

| , , , , , | | |
|--|---|-------------------------------------|
| BOARD MEMBERS | DATE APPOINTED | TERM EXPIRES |
| Sec./ Treas. Deborah G. Gautreaux P.O. Box 489 129 West 33 rd St. | 10/26/04 | 10/26/08 South Lafourche |
| Cut Off, LA 70345 798-7259 hm, 632-7192 wk 637-1664 or 291-1664 cell e-mail: <u>lad1@viscom.net</u> Administrator Lafourche Ambulance Distri | re-appt 10/14/08 re-appt 11/13/2012 | 10/13/2012 11/12/2016 |
| Vice Chairman Christopher "Chris" Boudre 743 Highway 20 | _ | 1/13/09 Lafourche Parish Council |
| Thibodaux, LA 70301 633-2147 hm 537-7603, 532-8174 wk, 63 | re-appt 9/23/08 7-5195 cell | 9/23/2012 |
| e-mail: chrisb@lafourchegov.org Lafourche Parish Council EOC Director | re-appt 9/24/2012 | 9/23/2016 |
| Mark Fontenot 113 Alma St | 11/6/04 | 11/6/08 North Lafourche |
| Thibodaux, LA 70301 447-8732 hm, 448-0618 wk, 448-0619 fax e-mail: <u>stjohn410@hotmail.com</u> | re-appt 3/10/09 re-appt 3/26/2013 | 3/9/2013 3/25/2017 |
| Tom Simons 210 Davis Drive Thibodaux, LA 70301 448-5865 wk, 287-1745 cell e-mail: t.simons@ci.thibodaux.la.us | 9/22/2015 | 9/22/2019 City of Thibodaux |
| City of Thibodaux/Emergency Preparednes | s/Risk Manager | |
| Chief Reggie Pitre 2124 S Alex Plaisance Blvd Golden Meadow, LA 70357 475-5213 or 379-6433 cell e-mail: chief@townofgoldenmeadow.com Chief - Town of Golden Meadow | 9/11/2012 | 9/10/2016 Town of Golden Meado |
| Eric Benoit 338 Myrtle Drive Lockport, LA 70374 wk 532-8174 cell 985-709-1900 e-mail: ericb@lafourchegov.org Employed Lafourche Parish Council | April 24, 2012 | April 23, 2016 Central Lafourche |
| Chairman Warren Vedros P.O. Box 265 Lockport, LA 70374 | 8/21/01 | 8/21/05 Town of Lockport |
| 532-9799 wk, 413-9772 cell, 532-2420 hm | , 572-9445 Pager | |
| e-mail: wved@lockportpd.com Chief Lockport Police Dept. | re-appt 8/22/05 re-appt 8/11/09 re-appt 8/27/2013 | 8/21/09 8/10/2013 8/27/2017 |

Lafourche Parish Communications District Board 2016 Meeting Attendance

| Board Member | Jan. | April | July | August | September | Oct | Dec |
|--------------------------|--------------------------------------|--------------|-----------------|---------------------------|---------------------------------|---------------------------------------|-----------|
| Date of Meeting | 1/7/2016 Rescheduled 1/21/2016 | 4/7/201 6 | <u>7/7/2016</u> | 8/10/2016 Special Meeting | 9/22/2016 Special Meeting | 10/6/2016 Rescheduled 11/3/2016 | 12/1/2016 |
| Warren Vedros | Р | P | Р | P | Р | | |
| Town of Lockport | | | | | | | |
| Debbie Gautreaux | P | Α | P | P | P | | |
| South Lafourche | | | | | | | |
| Chris Boudreaux | P | P | Α | Α | P | | |
| Lafourche Parish Council | | | | | | | |
| Mark Fontenot | P | P | P | P | P | | |
| North Lafourche | | | | | | | |
| Eric Benoit | P | P | P | Α | P | | |
| Central Lafourche | | | | | | | |
| Reggie Pitre | Α | P | Р | P | Р | | |
| Town of Golden Meadow | | | | | | | |
| Tom Simons | Р | P | Р | P | P | | |
| City of Thibodaux | | | | | | | |
| | | | | | | | |

P / Present

A / Absent



Date: October 6, 2016

Rescheduled November 3, 2016

Time: 1:00 p.m.

Location: L.P.C.D. PSAP / Conference Room

111 Dunkleman Dr. Raceland, LA 70394

BOARD MEETING AGENDA

1.) Meeting called to order by Chairman Vedros

- 2.) Pledge of Allegiance to the Flag
- 3.) Roll call by Valerie Adams
- 4.) Comments from the Public
- 5.) Minutes July 7, 2016, August 10, 2016 Special Board Meeting and September 22, 2016 Special Board Meeting
- 6.) Secretary/Treasurer Report
 - a.) July, August, September, October 2016 Financial Reports
 - b.) Proposed 2016 Amended Budget
 - c.) Proposed 2017 Budget
- 7.) New Business
 - a.) Recommendation and vote on the appointment for the Town of Golden Meadow
 - b.) Tusa Consulting Quote for Lafourche Dispatch Training Video \$16,500
 - c.) Tusa Consulting hourly rates for Tusa to assist us with SOP and MOU for radios
 - d.) HigherGround Quote C=20160927-LAPA91-4640 \$29,587.57
 - e.) Estimate from Bryan's Carpentry and General Repairs pressure washed building and parking lot \$8,100
 - f.) Estimate from Bryan's Carpentry and General Repairs-Wash, prep, prime and paint all exterior doors \$3,470.90
 - g.) Adrian J. Chauvin Building Construction Quote / Spread Dirt
 - h.) Stat Waste Annual Agreement \$1,873.85
 - i.) West Quote #14470 Third Party IP Interface \$5,941.25
 - i.) Tomba Communications Quote for chairs \$7,359
- 8.) Old Business
 - a.) Update Tower and Radio Project
- 9.) Chairman's Report
- 10.) Administrator's Report
 - a.) July, August, September and October 2016 PSAP Reports

- 11.) Comments from Board Members
- 12.) Adjourn



Lafourche Parish Communications District

P.O. Box 1157, Raceland, LA 70394 Phone (985) 435-2105 Fax (985) 537-6906

July 7, 2016 Board Meeting Minutes

Chairman Warren Vedros called the meeting of the Lafourche Parish Communications District to order at 1:00 PM.

Chief Reggie Pitre led the Pledge of Allegiance.

Chairman Vedros called for Roll Call by Valerie Adams.

Board Members recorded as present:

Deborah Gautreaux Eric Benoit Tom Simons Reggie Pitre Warren Vedros Mark Fontenot

Absent: Chris Boudreaux

Also Present: Katie Zeringue-LPCD

Valerie Adams-LPCD Danny Mayet, AFLAC

Chairman Vedros called for Comments from the Public.

No public comments presented.

Chairman Vedros called for Approval of the April 28, 2016 Board Meeting Minutes.

Mr. Mark Fontenot moved for a motion to accept the April 28, 2016 minutes as written. The motion was seconded by Mr. Tom Simmons. No discussion. Motion carried with no dissenting votes.

Chairman Vedros called for the Secretary/Treasurer's Report.

Ms. Katie Zeringue presented the April, May and June 2016 financial reports.

Mr. Simons moved for a motion <u>approving the April, May and June 2016 financial reports as presented</u>. The motion was seconded by Chief Pitre. No discussion. Motion carried with no dissenting votes.

Ms. Zeringue presented the Proposed 2016 Amended Budget.

Chief Pitre moved for a motion <u>approving the Proposed 2016 Amended Budget.</u> The motion was seconded by **Mr. Simons**. No Discussion. Motion carried with no dissenting votes.

Chairman Vedros called for New Business.

Mr. Danny Mayet presented his AFLAC products for employees for payroll deductions. (Cancer, Dental, etc.) He asked to meet with employees one by one to see if they are interested.

Ms. Zeringue stated that LPCD had several projects going on and would meet with him in Q4.

Ms. Zeringue presented the Lafourche Parish Government Proposal to help fun 911 Addressing Coordinator.

Chairman Vedros asked that an MOU be drawn up by the LPG.

Ms. Zeringue presented Resolution 2016-7-001 Wireless increase. Discussion.

Mr. Simons moved for a motion <u>approving Resolution 2016-7-001</u>. The motion was seconded by Ms. Gautreaux. Motion carried with no dissenting votes.

Ms. Zeringue presented Resolution 2016-7-002 VoIP increase. Discussion.

Mr. Simons moved for a motion <u>approving Resolution 2016-7-002</u>. The motion was seconded by **Mr. Benoit**. Motion carried with no dissenting votes.

Chairman Vedros called for Old Business.

Ms. Zeringue stated that Custom Tower is in the process of installing the tower with few issues such as electrical and water lines were being relocated.

Chairman Vedros called for Chairman's Report.

Chairman Vedros stated he appreciated all the hard work Ms. Zeringue did with legislation.

Chairman Vedros called for Administrator's Report.

Ms. Zeringue presented the April, May, and June 2016 PSAP Reports.

Ms. Zeringue stated she will have to call a special meeting for bond possibly at the end of July or August.

Chairman Vedros called for Comments from Board Members.

No board member comments.

Mr. Boudreaux *moved for a motion* <u>to adjourn.</u> The motion was seconded by **Mr. Benoit.** No discussion. *Motion carried with no dissenting votes.* (Meeting adjourned at 1:32 PM).

| Warren Vedros, Chairman | Deborah Gautreaux, Secretary/Treasurer |
|-------------------------|--|
| | Katie Zeringue, Administrator |



Lafourche Parish Communications District

P.O. Box 1157, Raceland, LA 70394 Phone (985) 435-2105 Fax (985) 537-6906

August 10, 2016 Board Meeting Minutes

Chairman Warren Vedros called the special meeting of the Lafourche Parish Communications District to order at 1:00 PM.

Mr. Tom Simons led the Pledge of Allegiance.

Chairman Vedros called for Roll Call by Valerie Adams.

Board Members recorded as present:

Warren Vedros Deborah Gautreaux Reggie Pitre

Tom Simons Mark Fontenot

Absent: Chris Boudreaux Eric Benoit

Also Present: Katie Zeringue-LPCD

Valerie Adams-LPCD

Jason Akers-Foley and Judell

Chairman Vedros called for Comments from the Public.

No public comments presented.

Mr. Jason Akers presented a resolution providing for the incurring of debt and issuance of Six Hundred Thousand Dollars (\$600,000) of Revenue Bonds, Series 2016, of the Lafourche Parish Communications District, State of Louisiana; prescribing the form, terms and conditions of said Bonds; designating the date, denomination and place of payment thereof in principal and interest; authorizing the agreement with the Paying Agent; providing for the acceptance of an offer for the purchase of said Bonds; and providing for other matters in connection therewith. *Discussion*.

Mr. Mark Fontenot moved for a motion approving resolution providing for the incurring of debt and issuance of Six Hundred Thousand Dollars (\$600,000) of Revenue Bonds, Series 2016, of the Lafourche Parish Communications District, State of Louisiana; prescribing the form, terms and conditions of said Bonds; designating the date, denomination and place of payment thereof in principal and interest; authorizing the agreement with the Paying Agent; providing for the acceptance of an offer for the purchase of said Bonds; and providing for other matters in connection therewith. The motion was seconded by Mr. Tom Simons. No discussion. Motion carried with no dissenting votes.

Ms. Zeringue presented Bramic Quote 2584 for console mounts. Discussion.

Chief Pitre moved for a motion <u>approving Bramic Quote 2584 for console mounts</u>. The motion was seconded by Mr. Mark Fontenot. No discussion. Motion carried with no dissenting votes.

Chairman Vedros called for Comments from Board Members.

| · · | tion to adjourn. The motion was seconded by Mr. Simons. to dissenting votes. (Meeting adjourned at 1:12 PM) |
|-------------------------|---|
| Warren Vedros, Chairman | Deborah Gautreaux, Secretary/Treasurer |
| | Katie Zeringue, Administrator |

Mr. Simons stated that this project will benefit everyone in Lafourche Parish.



Lafourche Parish Communications District

P.O. Box 1157, Raceland, LA 70394 Phone (985) 435-2105 Fax (985) 537-6906

September 22, 2016 Special Board Meeting Minutes

Chairman Warren Vedros called the special meeting of the Lafourche Parish Communications District to order at 2:00 PM.

Chairman Vedros led the Pledge of Allegiance.

Chairman Vedros called for Roll Call by Valerie Adams.

Board Members recorded as present:

Warren Vedros Tom Simons Deborah Gautreaux Mark Fontenot Reggie Pitre Eric Benoit

Chris Boudreaux **Absent:**

Also Present: Katie Zeringue-LPCD

Valerie Adams-LPCD

Chairman Vedros called for Comments from the Public.

No public comments presented.

Chairman Vedros called for New Business.

Ms. Katie Zeringue presented resolutions Bank Resolution 2016-09-01 to add Debt Service Reserve Fund at Iberia Bank. *Discussion*.

Chief Reggie Pitre moved for a motion <u>approving Bank Resolution 2016-09-01 to add Debt Service</u>

<u>Reserve Fund at Iberia Bank.</u> The motion was seconded by Mr. Chris Boudreaux. No discussion. Motion carried with no dissenting votes.

Ms. Zeringue presented paperwork to create Debt Service Reserve Fund at Iberia Bank. Discussion.

Mr. Boudreaux moved for a motion approving the Debt Service Reserve Fund at Iberia Bank. The motion was seconded by Ms. Deborah Gautreaux. No discussion. Motion carried with no dissenting votes.

Ms. Zeringue presented at resolution to consider and adopt a resolution correcting the maximum amount of expenditures eligible for reimbursement upon the delivery of the District's Excess Revenue Bonds, Series 2016.

Mr. Mark Fontenot moved for a motion approving resolution to consider and adopt a resolution correcting the maximum amount of expenditures eligible for reimbursement upon the delivery of the <u>District's Excess Revenue Bonds, Series 2016</u>. The motion was seconded by Mr. Tom Simons. <u>Discussion</u>. Motion carried with no dissenting votes.

Chairman Vedros called for Comments from Board Members.

| None. | |
|-------------------------|---|
| v | in <u>to adjourn.</u> The motion was seconded by Mr. Eric. No discussion. votes. (Meeting adjourned at 2:05 PM) |
| Warren Vedros, Chairman | Deborah Gautreaux, Secretary/Treasurer |
| | Katie Zeringue, Administrator |

Lafourche Parish Communications District Profit & Loss Budget vs. Actual January through October 2016

| | Jan - Oct 16 | Budget | \$ Over Budget | % of Budget |
|---------------------------------|--------------|--------------|----------------|-------------|
| Income | | | | |
| Interest Earnings | 431.22 | 600.00 | -168.78 | 71.9% |
| Miscellaneous Income | 23,138.42 | | | |
| Revenue Bond Proceeds | 600,000.00 | 0.00 | 600,000.00 | 100.0% |
| Service Charge - Wireless | 634,112.07 | 650,000.00 | -15,887.93 | 97.6% |
| Service Charge - Wireline | 380,378.22 | 395,000.00 | -14,621.78 | 96.3% |
| Service Charge Prepaid Wireless | 97,833.81 | 132,600.00 | -34,766.19 | 73.8% |
| Total Income | 1,735,893.74 | 1,178,200.00 | 557,693.74 | 147.3% |
| Expense | | | | |
| Accounting/Auditing Fees | 8,900.00 | 12,000.00 | -3,100.00 | 74.2% |
| Advertising | 1,023.00 | 1,000.00 | 23.00 | 102.3% |
| Bond Debt Interest | 38,700.00 | 38,700.00 | 0.00 | 100.0% |
| Bond Debt Principal | 135,000.00 | 135,000.00 | 0.00 | 100.0% |
| Building expense/Rental | 80,350.12 | 70,000.00 | 10,350.12 | 114.8% |
| Capital expenditures | 512,848.30 | 717,607.00 | -204,758.70 | 71.5% |
| Employee Uniforms | 0.00 | 1,000.00 | -1,000.00 | 0.0% |
| Equipment maintenance | 16,785.59 | 6,000.00 | 10,785.59 | 279.8% |
| Gas/Mile/Auto Maintenance | 2,512.81 | 500.00 | 2,012.81 | 502.6% |
| Health insurance | 88,564.99 | 82,000.00 | 6,564.99 | 108.0% |
| Legal | 9,000.00 | 500.00 | 8,500.00 | 1,800.0% |
| Liability Insurance | 46,630.08 | 45,000.00 | 1,630.08 | 103.6% |
| Maintenance Contracts | 31,560.66 | 26,000.00 | 5,560.66 | 121.4% |
| Mapping | 4,000.00 | 5,000.00 | -1,000.00 | 80.0% |
| Medical Expense | 105.00 | 1,000.00 | -895.00 | 10.5% |
| Memberships/dues/subscriptions | 603.90 | 1,000.00 | -396.10 | 60.4% |
| Miscellaneous | 4,074.82 | 500.00 | 3,574.82 | 815.0% |
| Oper/Clean supply | 10,403.75 | 10,000.00 | 403.75 | 104.0% |
| Payroll Expenses | 473,530.21 | 575,000.00 | -101,469.79 | 82.4% |
| Postage and Freight | 290.00 | 500.00 | -210.00 | 58.0% |
| Professional Fees | 9,904.53 | 30,000.00 | -20,095.47 | 33.0% |
| Public Education | 875.35 | 1,000.00 | -124.65 | 87.5% |
| Reconciliation Discrepancies | 1,080.27 | | | |
| Rental Equipment | 2,128.19 | 2,200.00 | -71.81 | 96.7% |
| Telephone Service Charge | 130,085.82 | 110,000.00 | 20,085.82 | 118.3% |
| Travel and training | 6,098.50 | 6,000.00 | 98.50 | 101.6% |
| Wireless Phase I | 8,260.05 | 10,000.00 | -1,739.95 | 82.6% |
| Total Expense | 1,623,315.94 | 1,887,507.00 | -264,191.06 | 86.0% |
| | | | | |

Lafourche Parish Communications District 2016 Deposit Detail October 2016

| Туре | Num | Date | Name | Account | Amount |
|---------|-----|------------|---|--|--------------------------|
| Deposit | | 10/19/2016 | | Capital One Invest | 3,981.95 |
| | | | Eatel Advanced Tel | Service Charge - W | -3,010.10 |
| | | | Interface Security S | Service Charge - W | -80.50 |
| | | | Reserve Telecomm | Service Charge - W | -534.35 |
| | | | Toshiba | Service Charge - W | -357.00 |
| TOTAL | | | | | -3,981.95 |
| Deposit | | 10/26/2016 | | Capital One Invest | 77,029.85 |
| | | | Bell South | Service Charge - W | -15,605.87 |
| | | | Houma Thibodaux | Service Charge - W | -43,825.14 |
| | | | Acadiana Cellular G | Service Charge - W | -435.60 |
| | | | Lafayette MSA LP (| Service Charge - W | -198.00 |
| | | | Louisiana RSA No | Service Charge - W | -164.59 |
| | | | Louisiana RSA No | Service Charge - W | -258.64 |
| | | | New Cingular Wirel | Service Charge - W | -2,748.18 |
| | | | T-Mobile Central LLC | Service Charge - W | -1,157.06 |
| | | | T Mobile West Corp | Service Charge - W Service Charge - W | -98.45 -10,224.90 |
| | | | Charter Advanced CenturyLink | Service Charge - W | -10,224.90 -3.46 |
| | | | CenturyLink | Service Charge - W | -3.46 |
| | | | Momentum Busines | Service Charge - W | -46.28 |
| | | | Granite Telecommu | Service Charge - W | -363.82 |
| | | | MetTel of Louisiana | Service Charge - W | -197.50 |
| | | | Entelegent Solution | Service Charge - W | -21.00 |
| | | | AccessLine Commu | Service Charge - W | -3.46 |
| | | | ACN Communicatio | Service Charge - W | -1.24 |
| | | | earlink | Service Charge - W | -187.11 |
| | | | Sprint Communicati | Service Charge - W | -30.94 |
| | | | Vonage America | Service Charge - W | -176.71 |
| | | | Vonage America | Service Charge - W | -1,243.69 -34.75 |
| TOTAL | | | ymax Communicati | Service Charge - W | -77,029.85 |
| | | | | | ,020.00 |
| Deposit | | 10/26/2016 | | Capital One Invest | 68,985.23 |
| | | | Birch Telecom | Service Charge - W | -11.63 |
| | | | Birch Communicati | Service Charge - W | -2,353.97 |
| | | | MCImetro Accesss | Service Charge - W | -363.88 17.910.10 |
| | | | Sprint Spectrum db Verizon Wireless (V | Service Charge - W Service Charge - W | -17,810.10 -48,445.65 |
| TOTAL | | | Venzon Wheless (V | Service Charge - W | -68,985.23 |
| | | | | | · |
| Deposit | | 10/26/2016 | | Capital One Invest | 3,539.73 |
| | | | Access Point | Service Charge - W | -10.00 |
| | | | AT&T | Service Charge - W | -1,185.03 |
| | | | bandwidth.com Inc Comcast Phone of | Service Charge - W Service Charge - W | -31.18 -694.24 |
| | | | Cox Communications | Service Charge - W | -094.24 -21.04 |
| | | | Hunt Telecommunic | Service Charge - W | -847.25 |
| | | | jive Communications | Service Charge - W | -3.75 |
| | | | Level 3 Communica | Service Charge - W | -472.50 |
| | | | nexVortex | Service Charge - W | -7.50 |
| | | | TEC of Jackson | Service Charge - W | -34.65 |
| | | | universal Telcom | Service Charge - W | -10.50 |
| | | | bandwidth.com Inc | Service Charge - W | -16.09 |
| | | | Cause Based Com | Service Charge - W | -6.25 |
| | | | Globalstar USA LLC | Service Charge - W | -24.75 |
| | | | GreatCall Inc | Service Charge - W | -162.50 |
| | | | Enhanced Commun | Service Charge - W | -1.25 |

12:34 PM 10/31/16

Lafourche Parish Communications District 2016 Deposit Detail October 2016

| Туре | Num | Date | Name | Account | Amount |
|-------|-----|------|------------------------------|--|----------------|
| | | | Ready Wireless, LLC TING Inc | Service Charge - W Service Charge - W | -2.50 -8.75 |
| TOTAL | | | | _ | -3,539.73 |

| Monthly Re-occuring Bills | | | Paid | Ck# |
|-----------------------------|------------------|-----------------|-----------|------|
| Jul-16 | | | | |
| ATT | \$ 923.61 | | 7/19/2016 | 7394 |
| AT&T U-Verse | \$ 210.85 | | 7/8/2016 | 7386 |
| Bayou Office Machines | \$ 29.78 | inv 340414 | 7/12/2016 | 7390 |
| Blue Cross Blue Shield | | | | |
| Callais Office Supply | \$124.63 | inv 0155454-001 | 7/6/2016 | 7383 |
| Callais Office Supply | \$ 37.54 | inv 0155598-001 | 7/6/2016 | 7383 |
| Computer Sales | \$ 219.95 | inv 82037 | 7/6/2016 | 7384 |
| Computer Sales | \$ 1,227.53 | inv 82118 | 7/19/2016 | 7395 |
| Daily Comet | | | | |
| Dearborn | | | | |
| Entergy | | | | |
| Just do it | \$ 1,350.84 | inv 2386 | 7/12/2016 | 7389 |
| Kentwood | | | | |
| Lafourche Water Dist | \$ 52.00 | | | |
| Language Line | \$ 47.85 | inv 3867523 | 7/19/2016 | 7400 |
| LaJaunie's Pest Control | \$ 120.00 | Ord 36644 | 7/19/2016 | 7397 |
| Laju | | | | |
| Sprint Phase I | | | | |
| South Coast Gas | \$ 26.09 | | 7/12/2016 | 7391 |
| Triparish.net | \$ 97.92 | inv 107617 | 7/12/2016 | 7393 |
| Verizon | \$ 244.10 | | 7/6/2016 | 7385 |
| Vision | | | | |
| Voiance | \$ 1.89 | | 7/12/2016 | 7392 |
| <u>Wal-Mart</u> | | | | |
| Total | \$ 4,714.58 | | | |
| | | | | |
| (Non re-occurring invoices) | | | | |
| Gary Foret | \$ 138.72 | June Expenses | 7/9/2016 | 7382 |
| Custom Tower | \$ 71,840.00 | inv 203676 | 7/1/2016 | 7381 |
| Motorolla | \$ 115,557.90 | inv 41224925 | 7/12/2016 | 7388 |
| RM Fire | \$ 163.90 | | 7/19/2016 | 7396 |
| DEQ | \$ 118.80 | inv 548702 | 7/19/2016 | 7399 |
| Total | \$ 71,978.72 | | | |

| Monthly Re-occuring Bills | | | Paid | Ck# |
|-----------------------------|---------------------------------------|------------------|------------|------|
| Aug-16 | | | | |
| ATT | \$ 8,886.42 | | 8/10/2016 | 7404 |
| ATT | \$ 1,080.22 | | 8/22/2016 | 7432 |
| ATT | \$ 12,822.65 | | 8/30/2016 | 7440 |
| AT&T U-Verse | \$ 210.85 | | 8/10/2016 | 7411 |
| Bayou Office Machines | \$ 34.55 | inv 350469 | 8/10/2016 | 7414 |
| Blue Cross Blue Shield | \$ 8,401.74 | inv 162000006515 | 8/10/2015 | 7405 |
| Blue Cross Blue Shield | \$ 8,401.74 | inv 162290006308 | 8/22/2016 | 7433 |
| Callais Office Supply | \$159.92 | inv 0156373-001 | 8/10/2016 | 7415 |
| Callais Office Supply | \$44.12 | inv 0156828-001 | | |
| Computer Sales | \$ 218.75 | inv 82147 | 8/10/2016 | 7416 |
| Computer Sales | \$ 44.12 | inv 0156828-001 | 8/30/2016 | 7444 |
| Computer Sales | \$ 195.04 | inv 0156957 | 8/30/2016 | 7444 |
| Daily Comet | \$ 638.00 | | 8/15/2016 | 7425 |
| Dearborn | \$ 521.95 | | 8/10/2016 | 7412 |
| Dearborn | \$ 1,043.90 | | 8/22/2016 | 7436 |
| Entergy | \$ 3,956.11 | | 8/10/2016 | 7407 |
| Entergy | \$ 4,064.85 | | 8/30/2016 | 7441 |
| Just do it | \$ 1,127.50 | | 8/10/2016 | 7410 |
| Kentwood | \$ 49.48 | | 8/10/2016 | 7420 |
| Kentwood | \$ 187.01 | | 8/22/2016 | 7427 |
| Lafourche Water Dist | \$ 47.52 | | 8/22/2016 | 7430 |
| Language Line | \$ 23.20 | | 8/22/2016 | 7431 |
| LaJaunie's Pest Control | \$ 120.00 | inv 36644 | 8/10/2016 | 7413 |
| South Coast Gas | \$ 21.06 | | 8/22/2016 | 7429 |
| Triparish.net | \$ 97.92 | 10-Aug | 8/10/2016 | 7418 |
| Verizon | \$ 271.94 | - 3 | 8/10/2016 | 7419 |
| Voiance | \$ 11.97 | 8/10/2016 | 8/10/2016 | 7417 |
| Vision | \$ 2,570.13 | 3/10/1010 | 8/10/2016 | 7409 |
| Wal-Mart | \$ 226.70 | | 8/1/2016 | 7421 |
| Walmart | \$ 239.05 | | 8/22/2016 | 7437 |
| West | \$ | inv 5033377 | 0/11/10:10 | |
| Total | \$ 58,118.41 | 1117 0000077 | | |
| | · · · · · · · · · · · · · · · · · · · | | | |
| (Non re-occurring invoices) | | | | |
| Console Cleaning Services | \$ 4,050.00 | inv 1242m | 8/10/2016 | 7406 |
| Katie Zeringue | \$ 348.92 | per diem | 8/10/2016 | 7402 |
| Katie Zeringue | \$ 308.58 | • | 8/10/2016 | 7403 |
| American Office Machines | \$ 516.00 | inv 174766 | 8/10/2016 | 7422 |
| Gary Foret | \$ 263.91 | Gas Mileage | 8/10/2016 | 7423 |
| Alabama Nena | \$ 410.00 | Gulf Coast | 8/10/2016 | 7424 |
| Katie Zeringue | \$ 189.93 | Reimburse cables | 8/15/2016 | 7426 |
| Midsouth Cummins | \$ 589.91 | inv 32499 | 8/22/2016 | 7435 |
| Promos 911 | \$ 427.35 | inv 6145 | 8/22/2016 | 7434 |
| Tusa | \$ 1,885.00 | inv 14436 | 8/22/2016 | 7428 |
| Tusa | \$ 2,465.00 | inv 1444 | 8/30/2016 | 7443 |
| Custom Tower | \$ 137,720.00 | inv 203693 | 8/30/2016 | 7438 |
| Custom Tower | \$ 6,750.00 | inv 203093 | 8/30/2016 | 7439 |
| Allstar | \$ 3,128.78 | inv 8431011 | 8/30/2016 | 7439 |
| Allstar | \$ | | | 7442 |
| | 269.50 | inv 8431012 | 8/30/2016 | /442 |
| Total | \$ 159,322.88 | | | |

| Monthly Re-occuring Bills | | | Paid | Ck# |
|---------------------------------|-----------------|----------------------------|-----------|------|
| Sep-16 | | | | |
| ATT | \$8,238.05 | | 9/27/2016 | 7470 |
| AATT | \$1,092.90 | | 9/27/2016 | 7471 |
| AT&T U-Verse | \$ 210.85 | | 9/12/2016 | 7445 |
| Bayou Office Machines | \$ 29.55 | inv 350538 | 9/12/2016 | 7446 |
| Blue Cross Blue Shield | \$ 8,401.74 | | 9/27/2016 | 7472 |
| Callais Office Supply | \$30.72 | inv 0157027-001 | 9/12/2016 | 7447 |
| Computer Sales | \$260.00 | inv 82442 | 9/12/2016 | 7448 |
| Computer Sales | \$219.95 | inv 82415 | 9/12/2016 | 7449 |
| Computer Sales | \$219.95 | inv 82200 | 9/20/2016 | 7460 |
| Computer Sales | \$ 95.00 | inv 82503 | 9/20/2016 | 7461 |
| Computer Sales | \$ 218.00 | inv 82468 | 9/20/2016 | 7465 |
| Computer Sales | \$ 166.25 | inv 82586 | 9/30/2016 | 7481 |
| Entergy | \$ 4,105.84 | | 9/27/2016 | 7473 |
| Just do it | \$ 1,180.00 | inv 2489 | 9/12/2016 | 7453 |
| Kentwood | \$ 31.22 | | 9/20/2016 | 7463 |
| Lafourche Water Dist | \$ 21.67 | | | |
| Language Line | \$ 39.35 | inv 30906686 | 9/20/2016 | 7462 |
| LaJaunie's Pest Control | \$ 120.00 | | 9/27/2016 | 7476 |
| Sprint Phase I | | | | |
| South Coast Gas | \$ 25.93 | | 9/12/2016 | 7454 |
| Triparish.net | \$ 97.92 | inv 108394 | 9/12/2016 | 7456 |
| Verizon | 276.75 | | 9/12/2016 | 7457 |
| Vision | \$ 2,570.13 | | 9/12/2016 | 7458 |
| Voiance | \$ 6.93 | inv 532969 | 9/12/2016 | 7459 |
| Wal-Mart | | | | |
| Total | \$27,658.70 | | | |
| | | | | |
| (Non re-occurring invoices) | | | | |
| EBS | \$ 4,620.00 | | 9/12/2016 | 7450 |
| Mid-South Cummins | \$ 530.92 | inv 005-96646 | 9/12/2016 | 7451 |
| Gary Foret | \$ 171.87 | August mileage | 9/12/2016 | 7452 |
| Simplex Grinnell | \$ 304.55 | inv 82870218 | 9/12/2016 | 7455 |
| ADS | \$ 7,466.00 | inv 32154 | 9/20/2016 | 7466 |
| Progressive Business Compliance | \$ 44.95 | | 9/20/2016 | 7467 |
| Katie Zeringue | \$ 3,059.82 | Reimburse Over Invest acct | 9/20/2016 | 7468 |
| Allstar Electric | \$ 5,006.18 | | 9/27/2016 | 7474 |
| Simplex Grinnell | \$ 2,890.34 | inv 82925333 | 9/27/2016 | 7475 |
| Katie Zeringue | \$ 160.87 | | 9/30/2016 | 7478 |
| Bramic | \$ 8,989.20 | | 9/27/2016 | 7469 |
| Gary Foret | \$ 195.33 | | 9/30/2016 | 7479 |
| ADS | \$ 386.25 | inv 32275 | 9/30/2016 | 7480 |
| Allstar Electric | \$ 358.54 | inv 9431014 | 9/30/2016 | 7482 |
| Total | \$ 34,184.82 | | | |

| Monthly Re-occuring Bills | | | Paid | Ck# |
|---------------------------------|------------------|--------------------|------------|------|
| Oct-16 | | | | |
| ATT | \$1,032.70 | | 10/21/2016 | 7501 |
| AT&T U-Verse | \$ 210.85 | | 10/21/2016 | 7508 |
| ATT | \$ 8,234.20 | | 10/26/2016 | 7517 |
| Bayou Office Machines | \$ 52.50 | inv 515511 | 10/21/2016 | 7509 |
| Blue Cross Blue Shield | \$ 8,401.75 | | 10/21/2016 | 7497 |
| Callais Office Supply | \$34.12 | inv 157246 | 10/4/2016 | 7491 |
| Callais Office Supply | \$757.18 | inv 0158096-001 | 10/21/2016 | 7516 |
| Callais Office Supply | \$106.14 | inv 0158307-001 | 10/26/2016 | 7521 |
| Callais Office Supply | \$39.75 | inv 0157961-001 | 10/21/2016 | 7516 |
| Computer Sales | \$2,639.40 | | 10/21/2016 | 7498 |
| Computer Sales | \$166.25 | | 10/21/2016 | 7510 |
| Dearborn National Life | \$521.95 | | 10/21/2016 | 7504 |
| Entergy | \$ 4,160.51 | | 10/26/2016 | 7518 |
| Kentwood | \$ 165.56 | | 10/21/2016 | 7511 |
| Lafourche Water Dist | \$ 53.05 | | 10/21/2016 | 7514 |
| Language Line | \$ 10.15 | | 10/21/2016 | 7512 |
| LaJaunie's Pest Control | \$ 120.00 | | 10/21/2016 | 7502 |
| Sprint Phase I | \$ 2,734.05 | | 10/21/2016 | 7499 |
| South Coast Gas | \$ 19.62 | | 10/21/2016 | 7513 |
| Triparish.net | \$ 100.42 | | 10/27/2016 | 7526 |
| Verizon | 270.52 | | 10/4/2016 | 7490 |
| Vision | \$ 2,570.08 | | 10/21/2016 | 7500 |
| Voiance | \$ 13.23 | | 10/21/2016 | 7515 |
| Wal-Mart | \$ 193.52 | | 10/26/2016 | 7522 |
| West | \$ | inv 5033896 | 10/26/2016 | 7519 |
| west | \$ | inv 5033888 | 10/26/2016 | 7520 |
| West | \$ 39,891.25 | inv 5033895A | 10/26/2016 | 7525 |
| Total | \$76,398.75 | | | |
| | | | | |
| (Non re-occurring invoices) | | | | |
| AMKO | \$ 340.00 | inv 24367 | 10/5/2016 | 7492 |
| AMKO | \$ 340.00 | inv 24428 | 10/4/2016 | 7487 |
| ADS | \$ 488.00 | inv 32316 | 10/4/2016 | 7486 |
| Valerie Adams | \$ 240.00 | Per Diem | 10/4/2016 | 7484 |
| NENA | \$ 120.00 | inv 30030803 | 10/4/2016 | 7488 |
| NENA | \$ 120.00 | inv300031206 | 10/4/2016 | 7488 |
| APCO | \$ 240.00 | Annual Membership | 10/21/2016 | 7507 |
| Progressive Business Compliance | \$ 44.95 | | 10/4/2016 | 7489 |
| Katie Zeringue | \$ 488.88 | Per Diem & Mileage | 10/4/2016 | 7485 |
| Bryan's Carpentry | \$ 8,100.00 | inv 100416 | 10/5/2016 | 7493 |
| ADS | \$ 360.00 | inv 32349 | 10/21/2016 | 7506 |
| ADS | \$ 125.00 | inv 32364 | 10/21/2016 | 7505 |
| Motorolla | \$ 115,557.90 | inv 41228005 | 10/21/2016 | 7494 |
| Foley & Judell | \$ 9,000.00 | | 10/21/2016 | 7495 |
| Iberia Bank | \$ 1,000.00 | inv 501 | 10/21/2016 | 7496 |
| A&G | \$ 98.00 | inv 10536 | 10/26/2016 | 7524 |
| Mike's Pest Control | \$ 160.00 | | 10/26/2016 | 7523 |
| Adrian Chauvin | \$ 500.00 | Dirt | 10/27/2016 | 7527 |
| Adrian Chauvin | \$ 759.87 | | 10/27/2016 | 7528 |

| Total | \$ 13 | 38,082.60 | | |
|-------|-------|-----------|--|--|

Lafourche Parish Communications District NOTICE OF COMPLETION 2016 Amended Budget

| | amended budget for Fiscal Period Janu | | | | | Communications District |
|-----------------|--|-------|------------------|-------------------|-------------------|---------------------------|
| | pared in conformance with provisions o | | | _ | | |
| | · | the | following amend | ed budget for the | period January 1, | 2016 to December 31, 2016 |
| was adopted | | | 4 2046 to Docor | | | |
| Pollowing is a | a summary of the adopted budget for Ja | nuary | 1, 2016 to Decer | nber 31, 2016 | | |
| Revenue | | | | | | |
| Telephone S | ervice Charge | \$ | 1,381,418.47 | | | |
| (wireline, wire | eless, interest) | | | | | |
| | Bond Proceeds | \$ | 600,000.00 | | | |
| Total Reven | ue | | | \$ | 1,981,418.47 | |
| Administrati | ve & Operating Expense | | | | | |
| Accounting/A | auditing Fees | \$ | 9,000.00 | | | |
| Advertising | | \$ | 1,500.00 | | | |
| Building Expe | ense | \$ | 83,000.00 | | | |
| Employee Ur | niforms | \$ | 1,000.00 | | | |
| Equipment M | laintenance | \$ | 20,000.00 | | | |
| Gas / mileage | 8 | \$ | 3,500.00 | | | |
| Health Insura | ance | \$ | 108,500.00 | | | |
| Legal | | \$ | 9,500.00 | | | |
| Liability Insur | rance | \$ | 46,630.08 | | | |
| Maintenance | Contracts | \$ | 32,000.00 | | | |
| Mapping | | \$ | 5,000.00 | | | |
| Medical Expe | ense | \$ | 300.00 | | | |
| Member/due: | s/subscriptions | \$ | 1,200.00 | | | |
| Miscellaneou | s/Professional Fees | \$ | 35,000.00 | | | |
| Oper/Clean S | Supply | \$ | 11,500.00 | | | |
| Payroll Expen | nse | \$ | 565,000.00 | | | |
| Postage/Frei | ght | \$ | 500.00 | | | |
| Public Educa | ition | \$ | 1,000.00 | | | |
| Rental Equip | ment | \$ | 2,700.00 | | | |
| Telephone S | ervice Charge | \$ | 164,000.00 | | | |
| Travel / Train | ning | \$ | 7,500.00 | | | |
| Wireless Pha | ase I | \$ | 10,000.00 | | | |
| Total Operat | ting Expenses | \$ | 1,118,330.08 | \$ | 1,118,330.08 | |
| | NET INCOME 2016 | | | \$ | 863,088.39 | |
| 2016 BEGIN | NING UNRESTRICTED NET ASSETS | | | \$ | 1,240,091.00 | |
| 2010 220 | 2016 Operating Funds Available | | | \$ | 2,103,179.39 | |
| | zoro opoidang i anao Avandero | | | • | 2,100,170.00 | |
| | Total 2016 Funds Available | | | \$ | 2,103,179.39 | |
| Less: | 2016 Bond Principle 2010 Series | \$ | 135,000.00 | \$ | 135,000.00 | |
| Less: | 2016 Interest 2010 Series Bond | \$ | 38,700.00 | \$ | 38,700.00 | |
| Less: | Capital Expenditures: | \$ | 754,694.57 | \$ | 754,694.57 | |
| Less: | 2016 Bond Principle 2016 Series | \$ | - | \$ | - | |
| Less: | 2016 Interest Bond 2016 Series | \$ | - | \$ | - | |
| | | \$ | | \$ | - | |
| | | | | | | |

2016 ENDING NET ASSETS

Lafourche Parish Communications District 2016 Amended Budget Adoption Instrument

| At the scheduled meeting of the Lafourche Parish Communications District on on a Motion by, seconded by and on a unanimous vote, the proposed amended budget for 2016 was adopted giving the Treasurer and the Administrator authority to adjust amounts within the line items without changing the total expenditures. |
|--|
| The Board of Commissioners may make any changes they deem necessary. If any of these changes increase the proposed spending by an amount greater than five percent (5%), an amended budget must be adopted and forwarded to the proper agencies. These agencies are Lafourche Parish Council, and the State of Louisiana Legislative Auditor. 11/3/2016 |
| Katie Zeringue, Administrator Date |
| Lafourche Parish Communications District |
| Post Office Box 1157 |
| Raceland, LA 70394 |
| (985)435-2105 |

| | | Projected | | Amended | | Projected | | Amended | | Amended | | Projected | | Projected | | Projected | | Projected | |
|---|----------|---------------------|-----|----------------------|-----|---------------------|--------|---------------------|------|------------------------|----|----------------------|----|----------------------|----|----------------------|----|-------------------------|--|
| Income | | 2015 Budget | | 2015 Budget | 2 | 016 Budget | | 2016 Budget | | 2016 Budget | | 2017 Budget | | 2018 Budget | | 2019 Budget | | 2020 Budget | |
| Interest Earnings | \$ | 1,500.00 | \$ | 1,000.00 | \$ | 1,000.00 | \$ | 600.00 | \$ | 500.00 | \$ | 1,000.00 | 5 | 1,000.00 | • | 1,000.00 | 5 | 1,000.00 | |
| Miscellaneous Income | • | 1,000.00 | 5 | 9,890.39 | S | 1,000.00 | \$ | | \$ | 22,918.47 | 4 | 1,000.00 | • | 1,000.00 | 4 | 1,000.00 | • | 1,000.00 | |
| Bond Proceeds 2016 | | | | | \$ | 600,000.00 | 1,1165 | | \$ | 600,000.00 | | | | | | | | | |
| Service Charge- Post Wireless | \$ | 790,000.00 | \$ | 761,000.00 | \$ | 790,000.00 | \$ | 650,000.00 | \$ | 729,500.00 | \$ | 730,000.00 | \$ | 730,000.00 | \$ | 730,000.00 | \$ | 730,000.00 | |
| Service Charge- Pre Wireless | | | | | | | \$ | 132,600.00 | \$ | 129,800.00 | \$ | 260,000.00 | \$ | 260,000.00 | \$ | 260,000.00 | \$ | 260,000.00 | |
| Service Charge-Wireline | \$ | 275,000.00 | \$ | 330,000.00 | \$ | 348,000.00 | \$ | 395,000.00 | \$ | 498,700.00 | \$ | 480,000.00 | \$ | 470,000.00 | \$ | 460,000.00 | \$ | 450,000.00 | |
| Total Income | \$ | 1,066,500.00 | \$ | 1,101,890.39 | \$ | 1,739,000.00 | \$ | 1,178,200.00 | \$ | 1,981,418.47 | \$ | 1,471,000.00 | \$ | 1,461,000.00 | \$ | 1,451,000.00 | \$ | 1,441,000.00 | |
| Expense | | | | | | | | | | | | | | | | | | | |
| Accounting/Auditing Fees | \$ | 12,000.00 | \$ | 12,000.00 | \$ | 12,000.00 | \$ | 12,000.00 | \$ | 9,000.00 | \$ | 12,000.00 | \$ | 12,000.00 | \$ | 12,000.00 | \$ | 12,000.00 | |
| Advertising | \$ | 1,000.00 | \$ | | \$ | 1,000.00 | \$ | 1,000.00 | \$ | 1,500.00 | \$ | 1,000.00 | \$ | 1,000.00 | \$ | 1,000.00 | \$ | 1,000.00 | |
| Building Expense & Maintenance | \$ | 80,000.00 | | 60,000.00 | \$ | 70,000.00 | 29037 | | \$ | 83,000.00 | \$ | 85,000.00 | \$ | 85,000.00 | \$ | 85,000.00 | \$ | 85,000.00 | |
| Capital Expenditures | \$ | 668,604.00 | \$ | 193,684.40 | \$ | 778,604.00 | 100 | | \$ | 754,694.57 | \$ | 559,884.00 | \$ | 103,604.00 | | 88,604.00 | | 463,604.00 | |
| Employee Uniforms | \$ | 1,000.00 | | | \$ | 1,000.00 | \$ | 1,000.00 | \$ | 1,000.00 | \$ | 1,000.00 | \$ | 1,000.00 | \$ | 1,000.00 | | 1,000.00 | |
| Equipment Maintenance Gas/Mile/Auto Maintenance | \$ \$ | 6,000.00 | | 6,000.00 | \$ | 6,000.00 | \$ | | \$ | 20,000.00 | \$ | 10,000.00 | \$ | 10,000.00 | \$ | 10,000.00 | | 10,000.00 | |
| Health Insurance | \$ | 500.00 60,000.00 | 5 | 500.00 81,210.00 | \$ | 500.00 82,000.00 | \$ | 500.00 82,000.00 | \$ | 3,500.00 | \$ | 4,000.00 | \$ | 4,000.00 | \$ | 4,000.00 | \$ | 4,000.00 | |
| Legal | \$ | 1,000.00 | | 01,210.00 | \$ | 500.00 | \$ | | \$ | 108,500.00 9,500.00 | 5 | 110,000.00 500.00 | 5 | 110,000.00 500.00 | \$ | 110,000.00 500.00 | 5 | 110,000.00 500.00 | |
| Liability Insurance | \$ | 40,000.00 | \$ | 45,000.00 | \$ | 45,000.00 | \$ | 45,000.00 | \$ | 46,630.08 | 5 | 50,000.00 | \$ | 50,000.00 | 5 | 50,000.00 | | 50,000.00 | |
| Long Term Liabilities Bond | \$ | 174,290.00 | S | 174,290.00 | \$ | 173,700.00 | \$ | 173,700.00 | \$ | 173,700.00 | \$ | 231,203.33 | \$ | 240,075.00 | \$ | 247,215.00 | \$ | 248,762.50 | |
| Maintenance Contracts | \$ | 26,000.00 | \$ | 60,000.00 | \$ | 26,000.00 | \$ | 26,000.00 | \$ | 32,000.00 | \$ | 35,000.00 | \$ | 35,000.00 | \$ | 35,000.00 | \$ | 35,000.00 | |
| Mapping | \$ | 5,000.00 | \$ | 5,000.00 | \$ | 5,000.00 | \$ | 5,000.00 | \$ | 5,000.00 | \$ | 5,000.00 | \$ | 5,000.00 | | 5,000.00 | | 5,000.00 | |
| Medical Expenses | \$ | 1,000.00 | \$ | 300.00 | \$ | 1,000.00 | \$ | 1,000.00 | \$ | 300.00 | \$ | 1,000.00 | \$ | 1,000.00 | \$ | 1,000.00 | \$ | 1,000.00 | |
| Memberships/dues/subscriptions | \$ | 1,000.00 | \$ | 1,000.00 | \$ | 1,000.00 | \$ | 1,000.00 | \$ | 1,200.00 | \$ | 1,200.00 | \$ | 1,200.00 | \$ | 1,200.00 | \$ | 1,200.00 | |
| Miscellaneous | \$ | 1,000.00 | \$ | - | \$ | 500.00 | \$ | 500.00 | \$ | 5,000.00 | \$ | 500.00 | \$ | 500.00 | \$ | 500.00 | \$ | 500.00 | |
| Oper/Clean supplies | \$ | 10,000.00 | \$ | 11,500.00 | \$ | 10,000.00 | \$ | 10,000.00 | \$ | 11,500.00 | \$ | 11,500.00 | \$ | 11,500.00 | \$ | 11,500.00 | \$ | 11,500.00 | |
| Payroll Expenses | \$ | 555,000.00 | 5 | 540,000.00 | S | 555,000.00 | \$ | | \$ | 565,000.00 | \$ | 650,000.00 | \$ | 665,000.00 | \$ | 675,000.00 | \$ | 690,000.00 | |
| Postage and Freight | \$ | 1,000.00 | | 500.00 | \$ | 500.00 | \$ | | \$ | 500.00 | \$ | 500.00 | \$ | | \$ | 500.00 | \$ | 500.00 | |
| Professional Fees Public Education | \$ | | \$ | 11,000.00 | \$ | 40,000.00 | \$ | | \$ | 30,000.00 | \$ | 4,000.00 | \$ | 4,000.00 | | 4,000.00 | | 4,000.00 | |
| Rental Equipment | \$ | 1,000.00 | \$ | 3,600.00 2,200.00 | \$ | 1,000.00 | \$ | 1,000.00 | \$ | 1,000.00 | \$ | 1,000.00 | \$ | 1,000.00 | | 1,000.00 | | 1,000.00 | |
| Telephone Network Service Charge | \$ | 125,000.00 | \$ | | S | 110,000.00 | \$ | | \$ | 2,700.00 | 5 | 2,200.00 | \$ | 2,000.00 | \$ | 2,000.00 | \$ | 2,000.00 | |
| Travel and Training | S | 10,000.00 | | 3,000.00 | S | 6,000.00 | \$ | 6,000.00 | \$ | 7,500.00 | \$ | 10,000.00 | \$ | 10,000.00 | \$ | 10,000.00 | | 10,000.00 | |
| Wireless Phase I | \$ | 10,000.00 | s | 10,000.00 | s | 10,000.00 | \$ | 10,000.00 | \$ | 10,000.00 | 5 | 10,000.00 | 5 | 10,000.00 | \$ | 10,000.00 | \$ | 10,000.00 | |
| Total Expenses | \$ | 1,803,194.00 | \$ | | \$ | 1,938,504.00 | \$ | | 1880 | 2,046,724.65 | | | | | | 1,466,019.00 | | 1,857,566.50 | |
| Net Income | \$ | (736,694.00) | \$ | (254,894.01) | \$ | (199,504.00) | \$ | (709,307.00) | \$ | (65,306.18) | \$ | (435,487.33) | \$ | (2,879.00) | \$ | (15,019.00) | \$ | (416,566.50) | |
| Unrestricted Beginning Net Assets | \$ | 1,572,358.78 | \$ | 1,533,676.00 | \$ | 1,278,781.99 | \$ | 1,240,091.00 | \$ | 1,240,091.00 | \$ | 1,174,784.82 | \$ | 739,297.49 | \$ | 736,418.49 | \$ | 721,399.49 | |
| Ending Net Assets | \$ | 835,664.78 | \$ | 1,278,781.99 | \$ | 1,079,277.99 | \$ | 530,784.00 | \$ | 1,174,784.82 | \$ | 739,297.49 | \$ | 736,418.49 | \$ | 721,399.49 | \$ | 304,832.99 | |
| | | 2015 | | 2015 amend | | 2016 | | 2016 | | 2016 | | 2017 | | 2040 | | 2040 | | 2022 | |
| Long Term Liabilities | | 2010 | | 2010 amend | | 2010 | | 2010 | | 2016 | | 2017 | | 2018 | | 2019 | | 2020 | |
| Bond Debt Interest 2010 | \$ | 44,290.00 | \$ | 44,290.00 | \$ | 38,700.00 | \$ | 38,700.00 | \$ | 38,700.00 | \$ | 32,895.00 | \$ | 26,875.00 | 5 | 20,640.00 | \$ | 13,975.00 | |
| Bond Debt Principal 2010 | \$ | 130,000.00 | \$ | 130,000.00 | \$ | 135,000.00 | \$ | | \$ | 135,000.00 | \$ | 140,000.00 | \$ | 145,000.00 | | 155,000.00 | | 160,000.00 | |
| Bond Debt Interest 2016 | | | | | 100 | | | | | | \$ | 18,308.33 | \$ | 18,200.00 | | 16,575.00 | \$ | 14,787.50 | |
| Bond Debt Principal 2016 | | | | | | | | | | | \$ | 40,000.00 | \$ | 50,000.00 | \$ | 55,000.00 | \$ | 60,000.00 | |
| 10% Budget Retainer for Bond | UA ass | <u> 20</u> 20/2007 | 25 | | | | | | | | \$ | | \$ | | | | | | |
| Total Long Term Liabilities | \$ | 174,290.00 | \$ | 174,290.00 | \$ | 173,700.00 | \$ | 173,700.00 | \$ | 173,700.00 | \$ | 231,203.33 | \$ | 240,075.00 | \$ | 247,215.00 | \$ | 248,762.50 | |
| | | 2015 | | 101E am d - ' | | 2010 | 11. | 2042 | | 2042 | | 204- | | | | **** | | | |
| Capital Outlay | | 2015 | 2 | 2015 amended | | 2016 | | 2016 | | 2016 | | 2017 | | 2018 | | 2019 | | 2020 | |
| 911 CPE Equipment & Upgrades | \$ | 100,000.00 | • | 110,000.00 | | | \$ | 21,000.00 | | 21,000.00 | e | 50.000.00 | • | 25,000.00 | • | 25,000.00 | • | 200 000 00 | |
| Intrado/ West Smart 911 | \$ | | 5 | 39,004.00 | \$ | 39,004.00 | \$ | 39,004.00 | | 39,004.00 | | | \$ | 39,004.00 | | 39,004.00 | | 200,000.00 39,004.00 | |
| Intrado / West Txt 2 911 | \$ | 9,600.00 | | 9,600.00 | \$ | 9,600.00 | | 9,600.00 | | 9,600.00 | | | \$ | 9,600.00 | | 9,600.00 | | 9,600.00 | |
| Building Improvements | | | \$ | 7,608.00 | | | | | | | \$ | 400,000.00 | 7 | -,300.00 | - | -,,,,,,,, | \$ | 200,000.00 | |
| Voice Logger | \$ | - | | | \$ | 30,000.00 | \$ | 30,000.00 | \$ | 35,587.57 | | | \$ | | \$ | - | \$ | 10 the 10 to | |
| Camera System | | | | | | | | | | | \$ | 25,000.00 | | | | | | | |
| GPS Ortho Imagery Pictometry | \$ | - | \$ | 15,372.40 | | | \$ | 15,000.00 | \$ | 15,000.00 | \$ | 16,280.00 | \$ | 15,000.00 | \$ | 15,000.00 | \$ | 15,000.00 | |
| Office Computers network tv | \$ | 10,000.00 | \$ | 6,000.00 | | | | | \$ | • | | | \$ | 15,000.00 | | | | | |
| Office Furniture | \$ | 10,000.00 | \$ | 6,100.00 | | | | | \$ | 16,500.00 | \$ | 20,000.00 | | | | | | | |
| Training Videos Radio System | 5520 | | 100 | | | | | | \$ | 16,500.00 | | | | | | | | | |
| Radio System & Tower | \$ | | | 103 604 40 | \$ | 700,000.00 | \$ | | \$ | 601,503.00 | | FF0 C0 1 5- | | 400 65 1 5 | | 00.021.2- | | 400.00: | |
| Total Capital Expenses | \$ | 668,604.00 | \$ | 193,684.40 | \$ | 778,604.00 | \$ | 717,607.00 | \$ | 754,694.57 | \$ | 559,884.00 | \$ | 103,604.00 | \$ | 88,604.00 | \$ | 463,604.00 | |
| | | | | | | | | | | | | | | | | | | | |

Lafourche Parish Communications District Proposed 2016 Amended Budget Adopted :

| Revenue | | | | | |
|------------------------------------|---------------------------------|---------|--------------|----|--------------|
| Telephone Service Charge | | \$ | 1,381,418.47 | | |
| (wireline, wireless, interest) | | | | | |
| 2016 Series Bond Proceeds | | \$ | 600,000.00 | | |
| Total Revenue | | | | \$ | 1,981,418.47 |
| Administrative & Operating Expense | | | | | |
| Accounting/Auditing Fees | | \$ | 9,000.00 | | |
| Advertising | | \$ | 1,500.00 | | |
| Building Expense | | \$ | 83,000.00 | | |
| Employee Uniforms | | \$ | 1,000.00 | | |
| Equipment Maintenance | | \$ | 20,000.00 | | |
| Gas/mileage | | \$ | 3,500.00 | | |
| Health Insurance | | \$ | 108,500.00 | | |
| Legal | | \$ | 9,500.00 | | |
| Liability Insurance | | \$ | 46,630.08 | | |
| Maintenance Contracts | | \$ | 32,000.00 | | |
| Mapping | | \$ | 5,000.00 | | |
| Medical Expense | | \$ | 300.00 | | |
| Member/dues/subscriptions | | \$ | 1,200.00 | | |
| Miscellaneous/Professional Fees | | \$ | 35,000.00 | | |
| Oper/Clean Supply | | \$ | 11,500.00 | | |
| Payroll Expense | | \$ | 565,000.00 | | |
| Postage/Freight | | \$ | 500.00 | | |
| Public Education | | \$ | 1,000.00 | | |
| Rental Equipment | | \$ | 2,700.00 | | |
| Telephone Service Charge | | \$ | 164,000.00 | | |
| Travel / Training | | \$ | 7,500.00 | | |
| Wireless Phase I | | \$ | 10,000.00 | | |
| Total Operating Expenses | | \$ | 1,118,330.08 | \$ | 1,118,330.08 |
| | NET INCOME 2016 | | | \$ | 863,088.39 |
| | NET MOOME 2010 | | | • | 000,000.03 |
| 2016 BEGINNING UNRESTRICTED NET | ASSETS | | | \$ | 1,240,091.00 |
| | 2016 Operating Funds Available | | | \$ | 2,103,179.39 |
| | Total Fund | s Avail | able | \$ | 2,103,179.39 |
| Less: | 2016 Bond Principle 2010 Series | \$ | 135,000.00 | \$ | 135,000.00 |
| Less: | 2016 Interest Bond 2010 Series | \$ | 38,700.00 | \$ | 38,700.00 |
| Less: | Capital Expenditures: | \$ | 754,694.57 | \$ | 754,694.57 |
| Less: | 2016 Bond Principle 2016 Series | \$ | - | \$ | - |
| Less: | 2016 Interest Bond 2016 Series | \$ | - | \$ | - |
| | | \$ | - | \$ | • |
| | | | | | |
| | | | | | |

2016 ENDING NET ASSETS \$ 1,174,784.82

Lafourche Parish Communications District 2016 Amended Budget Message

Members of the Board of Commissioners:

I have submitted to you the proposed amended Budget for the calendar year 2016. The budget is fiscally conservative and expenditures are budgeted within anticipated revenues. The budget document attached includes anticipated revenues and expenditures, on a modified accrual basis. There are certain significant aspects of the budget, which are detailed below.

Revenues

Revenues are received from money assessed telephone wireline and wireless subscribers in Lafourche Parish and pre-paid wireless submitted to the Louisiana Department of Revenue and disbursed to the parishes quarterly based on population. In April 2016 the board approved the increase on landline service charge to 5% on residential which is \$ 1.25 and 3.7% on business lines which is \$3.50. In the 2016 Regular Session HB 805 Act 665 and HB 678 Act 590 were approved to increase post paid wireless to \$1.25 and prepaid wireless from 2 % to 4%.

Expenditures

Expected expenditures are mainly made up of telephone service charges, payroll and building maintenance This is the twenty second year we experience a payroll and it's expenses. This year we have budgeted professional fees for consulting services for installing a radio and tower for backup parish communications. Normal administrative and operations cost make up the remainder of the expenses.

Summary

The budget is presented in a manner designed to assist in formulating a financial plan for the coming year. The ending fund balance consists of individual funds set aside for equipment upgrades.

Sincerely,

Katie Zeringue

Lafourche Parish Communications District 2017 Budget Message

Members of the Board of Commissioners:

I have submitted to you the proposed amended Budget for the calendar year 2017. The budget is fiscally conservative and expenditures are budgeted within anticipated revenues. The budget document attached includes anticipated revenues and expenditures, on a modified accrual basis. There are certain significant aspects of the budget, which are detailed below.

Revenues

Revenues are received from money assessed telephone wireline and wireless subscribers in Lafourche Parish and pre-paid wireless submitted to the Louisiana Department of Revenue and disbursed to the parishes quarterly based on population. In April 2016 the board approved the increase on landline service charge to 5% on residential which is \$ 1.25 and 3.7% on business lines which is \$3.50. In the 2016 Regular Session HB 805 Act 665 and HB 678 Act 590 were approved to increase post paid wireless to \$1.25 and prepaid wireless from 2 % to 4%.

Expenditures

Expected expenditures are mainly made up of telephone service charges, payroll and building maintenance This is the twenty second year we experience a payroll and it's expenses.

Normal administrative and operations cost make up the remainder of the expenses.

Summary

The budget is presented in a manner designed to assist in formulating a financial plan for the coming year. The ending fund balance consists of individual funds set aside for equipment upgrades.

Katie Zeringue

Administrator

Lafourche Parish Communications District Proposed 2017 Budget Adopted :

| Revenue | | | | | |
|------------------------------------|--------------------------------|--------------------|-------------------|----|--------------|
| Telephone Service Charge | | \$ | 1,471,000.00 | | |
| (wireline, wireless, interest) | | | | | |
| 2016 Series Bond Proceeds | | <u>\$</u> | | | |
| Total Revenue | | | | \$ | 1,471,000.00 |
| | | | | | |
| Administrative & Operating Expense | | _ | | | |
| Accounting/Auditing Fees | | \$ | 12,000.00 | | |
| Advertising | | \$ | 1,000.00 | | |
| Building Expense | | \$ | 85,000.00 | | |
| Employee Uniforms | | \$ | 1,000.00 | | |
| Equipment Maintenance | | \$ | 10,000.00 | | |
| Gas/mileage | | \$ | 4,000.00 | | |
| Health Insurance | | \$ | 110,000.00 | | |
| Legal | | \$ | 500.00 | | |
| Liability Insurance | | \$ | 50,000.00 | | |
| Maintenance Contracts | | \$ | 35,000.00 | | |
| Mapping | | \$ | 5,000.00 | | |
| Medical Expense | | \$ | 1,000.00 | | |
| Member/dues/subscriptions | | \$ | 1,200.00 | | |
| Miscellaneous/Professional Fees | | \$ | 4,500.00 | | |
| Oper/Clean Supply | | \$ | 11,500.00 | | |
| Payroll Expense | | \$ | 650,000.00 | | |
| Postage/Freight | | \$ | 500.00 | | |
| Public Education | | \$ | 1,000.00 | | |
| Rental Equipment | | \$ | 2,200.00 | | |
| Telephone Service Charge | | \$ | 110,000.00 | | |
| Travel / Training | | \$ | 10,000.00 | | |
| Wireless Phase I | | \$ | 10,000.00 | | |
| Total Operating Expenses | | \$ | 1,115,400.00 | \$ | 1,115,400.00 |
| | | | | | |
| | NET INCOME 2017 | | | \$ | 355,600.00 |
| 2017 BEGINNING UNRESTRICTED NET | ASSETS | | | \$ | 1,174,784.82 |
| | | | | | |
| | 2017 Operating Funds Available | le | | \$ | 1,530,384.82 |
| | | Takal Francis Aras |) _1_1_ | • | 4 500 004 00 |
| | | Total Funds Avai | IADI O | \$ | 1,530,384.82 |
| Less: | Bond Principle 2010 Series | \$ | 140,000.00 | \$ | 140,000.00 |
| Less: | Interest Bond 2010 Series | \$ | 32,895.00 | \$ | 32,895.00 |
| Less: | Capital Expenditures: | \$ | 559,884.00 | \$ | 559,884.00 |
| Less: | Bond Principle 2016 Series | \$ | 40,000.00 | \$ | 40,000.00 |
| Less: | Interest Bond 2016 Series | \$ | 18,308.33 | \$ | 18,308.33 |
| | | | - | \$ | - |
| | | | | | |
| | | | | | |

2017 ENDING NET ASSETS \$ 739,297.49

| | | Projected | | Amended | Projected | | | Amended | | Amended | Projected | | Projected | | | Projected | | Projected |
|---|----|-----------------------|-----|--------------|-----------|----------------------|----|--------------------------|----|--------------------------|-----------|--------------------------|-----------|---|----|--------------------------|-----|--------------------------|
| | 2 | 015 Budget | | 2015 Budget | B | 2016 Budget | | 2016 Budget | : | 2016 Budget | | 2017 Budget | : | 2018 Budget | | 2019 Budget | 2 | 2020 Budget |
| Income | | | | | | | | | | | | | | | | | | |
| Interest Earnings | \$ | 1,500.00 | \$ | 1,000.00 | \$ | 1,000.00 | \$ | 600.00 | \$ | 500.00 | \$ | 1,000.00 | \$ | 1,000.00 | \$ | 1,000.00 | \$ | 1,000.00 |
| Miscellaneous Income | | | \$ | 9,890.39 | \$ | | \$ | | \$ | 22,918.47 | | | | | | | | |
| Bond Proceeds 2016 | | 700 000 00 | | 704 000 00 | \$ | 600,000.00 | \$ | - | \$ | 600,000.00 | • | 700 000 00 | • | 700 000 00 | • | 700 000 00 | • | 700 000 00 |
| Service Charge- Post Wireless | \$ | 790,000.00 | \$ | 761,000.00 | \$ | 790,000.00 | \$ | 650,000.00 | \$ | 729,500.00 | \$ | 730,000.00 | \$ | 730,000.00 | \$ | 730,000.00 | \$ | 730,000.00 |
| Service Charge- Pre Wireless Service Charge-Wireline | \$ | 275.000.00 | \$ | 330,000.00 | \$ | 348,000.00 | \$ | 132,600.00 395,000.00 | \$ | 129,800.00 498,700.00 | \$ | 260,000.00 480,000.00 | \$ | | 5 | 260,000.00 460,000.00 | 5 | 260,000.00 450,000.00 |
| Service Charge-Wireline | Þ | 275,000.00 | Ф | 330,000.00 | * | 348,000.00 | * | 398,000.00 | * | 498,700.00 | Þ | 460,000.00 | Þ | 470,000.00 | Ф | 460,000.00 | Þ | 450,000.00 |
| Total Income | \$ | 1,066,500.00 | \$ | 1,101,890.39 | \$ | 1,739,000.00 | \$ | 1,178,200.00 | \$ | 1,981,418.47 | \$ | 1,471,000.00 | \$ | 1,461,000.00 | \$ | 1,451,000.00 | \$ | 1,441,000.00 |
| Expense | | | | | | | | | | | | | | | | | | |
| Accounting/Auditing Fees | \$ | 12,000.00 | \$ | 12,000.00 | \$ | 12,000.00 | \$ | 12,000.00 | \$ | 9,000.00 | \$ | 12,000.00 | \$ | 12,000.00 | \$ | 12,000.00 | \$ | 12,000.00 |
| Advertising | \$ | 1,000.00 | \$ | 1,000.00 | \$ | 1,000.00 | \$ | 1,000.00 | \$ | 1,500.00 | \$ | 1,000.00 | \$ | 1,000.00 | \$ | 1,000.00 | \$ | 1,000.00 |
| Building Expense & Maintenance | \$ | 80,000.00 | \$ | 60,000.00 | \$ | 70,000.00 | \$ | 70,000.00 | \$ | 83,000.00 | \$ | 85,000.00 | \$ | 85,000.00 | \$ | 85,000.00 | \$ | 85,000.00 |
| Capital Expenditures | \$ | 668,604.00 | \$ | 193,684.40 | \$ | 778,604.00 | \$ | 717,607.00 | \$ | 754,694.57 | | 559,884.00 | \$ | | \$ | | \$ | 463,604.00 |
| Employee Uniforms | \$ | 1,000.00 | \$ | | \$ | 1,000.00 | \$ | 1,000.00 | \$ | 1,000.00 | \$ | 1,000.00 | \$ | 1,000.00 | | | \$ | 1,000.00 |
| Equipment Maintenance | \$ | 6,000.00 | | 6,000.00 | \$ | 6,000.00 | \$ | 6,000.00 | \$ | 20,000.00 | \$ | 10,000.00 | \$ | 10,000.00 | | 10,000.00 | | 10,000.00 |
| Gas/Mile/Auto Maintenance | \$ | 500.00 | \$ | 500.00 | \$ | 500.00 | \$ | 500.00 | \$ | 3,500.00 | \$ | 4,000.00 | \$ | 4,000.00 | \$ | 4,000.00 | \$ | 4,000.00 |
| Health Insurance | \$ | 60,000.00 | \$ | 81,210.00 | \$ | 82,000.00 | \$ | 82,000.00 | \$ | 108,500.00 | \$ | 110,000.00 | \$ | 110,000.00 | \$ | | \$ | 110,000.00 |
| Legal | \$ | | \$ | | \$ | 500.00 | \$ | 500.00 | \$ | 9,500.00 | | 500.00 | \$ | | \$ | | \$ | 500.00 |
| Liability Insurance | \$ | 40,000.00 | \$ | 45,000.00 | \$ | 45,000.00 | \$ | 45,000.00 | \$ | 46,630.08 | \$ | 50,000.00 | \$ | | \$ | | \$ | 50,000.00 |
| Long Term Liabilities Bond | \$ | 174,290.00 | \$ | 174,290.00 | \$ | 173,700.00 | \$ | 173,700.00 | \$ | 173,700.00 | \$ | 231,203.33 | \$ | 240,075.00 | \$ | 247,215.00 35.000.00 | \$ | 248,762.50 |
| Maintenance Contracts | \$ | 26,000.00 5.000.00 | \$ | 5.000.00 | \$ 5 | 26,000.00 | \$ | 26,000.00 | \$ | 32,000.00 | \$ | 35,000.00 5,000.00 | \$ | 35,000.00 5,000.00 | \$ | | 5 | 35,000.00 5,000.00 |
| Mapping | \$ | | 5 | 300.00 | 4 | 5,000.00 1,000.00 | \$ | 5,000.00 1,000.00 | \$ | 5,000.00 300.00 | \$ | 1,000.00 | \$ | 10.4 | 5 | | \$ | 1,000.00 |
| Medical Expenses Memberships/dues/subscriptions | \$ | 1,000.00 | 5 | 1,000.00 | 9 5 | 1,000.00 | \$ | 1,000.00 | \$ | 1,200.00 | | 1,200.00 | 5 | | 5 | | \$ | 1,000.00 |
| Miscellaneous | \$ | | \$ | 1,000.00 | 5 | 500.00 | \$ | 500.00 | \$ | 5.000.00 | | 500.00 | 5 | 500.00 | | | 5 | 500.00 |
| Oper/Clean supplies | 5 | 10,000.00 | 5 | 11,500.00 | 5 | 10,000.00 | \$ | 10,000.00 | \$ | 11,500.00 | \$ | 11,500.00 | 5 | 11,500.00 | 5 | 11,500.00 | S | 11,500.00 |
| Payroll Expenses | S | 555.000.00 | 5 | 540,000.00 | S | 555,000.00 | \$ | 575,000.00 | \$ | 565,000.00 | \$ | 650,000.00 | 5 | 665,000.00 | 5 | 675,000.00 | 5 | 690,000.00 |
| Postage and Freight | \$ | 1,000.00 | 5 | 500.00 | 5 | 500.00 | \$ | 500.00 | \$ | 500.00 | 5 | 500.00 | 5 | 500.00 | 5 | | \$ | 500.00 |
| Professional Fees | 5 | 11.000.00 | | 11,000.00 | s | 40,000.00 | \$ | 30,000.00 | \$ | 30,000.00 | | 4,000.00 | 5 | 4,000.00 | | | \$ | 4,000,00 |
| Public Education | \$ | 1,000.00 | \$ | 3,600.00 | \$ | 1,000.00 | \$ | 1,000.00 | \$ | 1,000.00 | \$ | 1,000.00 | \$ | 1,000.00 | | 1,000.00 | \$ | 1,000.00 |
| Rental Equipment | \$ | 1,800.00 | | 2,200.00 | \$ | 2,200.00 | \$ | 2,200.00 | \$ | | \$ | 2,200.00 | \$ | 2,000.00 | \$ | 2,000.00 | \$ | 2,000.00 |
| Telephone Network Service Charge | \$ | 125,000.00 | \$ | 135,000.00 | s | 110,000.00 | \$ | 110,000.00 | \$ | 164,000.00 | \$ | 110,000.00 | \$ | 100,000.00 | \$ | 100,000.00 | \$ | 100,000.00 |
| Travel and Training | \$ | 10,000.00 | \$ | 3,000.00 | \$ | 6,000.00 | \$ | 6,000.00 | \$ | 7,500.00 | \$ | 10,000.00 | \$ | 10,000.00 | \$ | 10,000.00 | \$ | 10,000.00 |
| Wireless Phase I | \$ | 10,000.00 | \$ | 10,000.00 | \$ | 10,000.00 | \$ | 10,000.00 | \$ | 10,000.00 | \$ | 10,000.00 | \$ | 10,000.00 | \$ | 10,000.00 | \$ | 10,000.00 |
| Total Expenses | \$ | 1,803,194.00 | \$ | 1,356,784.40 | \$ | 1,938,504.00 | \$ | 1,887,507.00 | \$ | 2,046,724.65 | \$ | 1,906,487.33 | \$ | 1,463,879.00 | \$ | 1,466,019.00 | \$ | 1,857,566.50 |
| | | | | | T. | | | | | | | | | | | | | |
| Net Income | \$ | (736,694.00) | \$ | (254,894.01) | 100 | (199,504.00) | \$ | (709,307.00) | \$ | (65,306.18) | \$ | (435,487.33) | \$ | (2,879.00) | \$ | (15,019.00) | \$ | (416,566.50) |
| Unrestricted Beginning Net Assets | \$ | 1,572,358.78 | \$ | 1,533,676.00 | \$ | | \$ | 1,240,091.00 | \$ | 1,240,091.00 | \$ | 1,174,784.82 | \$ | 739,297.49 | \$ | 736,418.49 | \$ | 721,399.49 |
| Ending Net Assets | \$ | 835,664.78 | \$ | 1,278,781.99 | \$ | 1,079,277.99 | \$ | 530,784.00 | \$ | 1,174,784.82 | \$ | 739,297.49 | \$ | 736,418.49 | \$ | 721,399.49 | \$ | 304,832.99 |
| | | | | | | | | | | | | | | | | | | |
| | | 2015 | - 9 | 2015 amend | | 2016 | | 2016 | | 2016 | | 2017 | | 2018 | | 2019 | | 2020 |
| Long Term Liabilities | | | | | | | | | | | | | | | | | | |
| Bond Debt Interest 2010 | \$ | 44,290.00 | \$ | 44,290.00 | \$ | 38,700.00 | \$ | 38,700.00 | \$ | 38,700.00 | \$ | 32,895.00 | \$ | | \$ | | \$ | 13,975.00 |
| Bond Debt Principal 2010 | \$ | 130,000.00 | \$ | 130,000.00 | \$ | 135,000.00 | \$ | 135,000.00 | \$ | 135,000.00 | \$ | 140,000.00 | \$ | , | \$ | | \$ | 160,000.00 |
| Bond Debt Interest 2016 | | | | | | | | | | | \$ | 18,308.33 | \$ | | \$ | 16,575.00 | \$ | 14,787.50 |
| Bond Debt Principal 2016 | | | | | | | | | | | \$ | 40,000.00 | \$ | 50,000.00 | \$ | 55,000.00 | \$ | 60,000.00 |
| 10% Budget Retainer for Bond | | 174 200 00 | | 174 200 00 | | 470 700 00 | | 470 700 00 | | 470 700 00 | \$ | 231,203.33 | \$ | | | 047 045 00 | | 040 700 50 |
| Total Long Term Liabilities | \$ | 174,290.00 | Þ | 174,290.00 | * | 173,700.00 | 3 | 173,700.00 | * | 173,700.00 | > | 231,203.33 | Þ | 240,075.00 | Þ | 247,215.00 | \$ | 248,762.50 |
| | | | | | | | | | | | | | | | | | | |
| | | 2015 | 2 | 015 amended | | 2016 | | 2016 | | 2016 | | 2017 | | 2018 | | 2019 | | 2020 |
| Capital Outlay | | 10.1701.70 | - | | | | | | | | | | | 2010 | | | | 2020 |
| 911 CPE Equipment & Upgrades | \$ | 100,000.00 | \$ | 110,000.00 | \$ | | \$ | 21,000.00 | \$ | 21,000.00 | \$ | 50,000.00 | \$ | 25,000.00 | 5 | 25,000.00 | \$ | 200,000.00 |
| Intrado/ West Smart 911 | \$ | 39,004.00 | | 39,004.00 | \$ | 39,004.00 | \$ | 39,004.00 | \$ | 39,004.00 | | 39,004.00 | \$ | 39,004.00 | | 39,004.00 | | 39,004.00 |
| Intrado / West Txt 2 911 | \$ | 9,600.00 | \$ | 9,600.00 | \$ | 9,600.00 | \$ | 9,600.00 | \$ | 9,600.00 | | 9,600.00 | | 9,600.00 | | 9,600.00 | | 9,600.00 |
| Building Improvements | | | \$ | 7,608.00 | | | | | | | \$ | 400,000.00 | | | | | \$ | 200,000.00 |
| Voice Logger | \$ | | | | \$ | 30,000.00 | \$ | 30,000.00 | \$ | 35,587.57 | \$ | | \$ | | \$ | - | \$ | |
| Camera System | | | | | | | | | | | \$ | 25,000.00 | | | | | | |
| GPS Ortho Imagery Pictometry | \$ | | \$ | 15,372.40 | | | \$ | 15,000.00 | \$ | 15,000.00 | \$ | 16,280.00 | \$ | 15,000.00 | \$ | 15,000.00 | \$ | 15,000.00 |
| Office Computers network tv | \$ | 10,000.00 | \$ | 6,000.00 | | | | | \$ | | | | \$ | 15,000.00 | | | | |
| Office Furniture | \$ | 10,000.00 | \$ | 6,100.00 | | | | | \$ | 16,500.00 | \$ | 20,000.00 | | | | | | |
| Training Videos Radio System | | | | | | | | | \$ | 16,500.00 | | | | | | | | |
| Radio System & Tower | \$ | 500,000.00 | | | \$ | 700,000.00 | \$ | 603,003.00 | \$ | 601,503.00 | 3.0 | 1222 | | 700000000000000000000000000000000000000 | 99 | 22.8 | 233 | |
| Total Capital Expenses | \$ | 668,604.00 | \$ | 193,684.40 | \$ | 778,604.00 | \$ | 717,607.00 | \$ | 754,694.57 | \$ | 559,884.00 | \$ | 103,604.00 | \$ | 88,604.00 | \$ | 463,604.00 |
| | | | | | | | | | | | | | | | | | | |

Lafourche Parish Communications District 2017 Budget Adoption Instrument

| | At the scheduled meeting of the Lafourche Parish Communications District on on a Motion by, seconded by and on a unanimous vote, the proposed budget for 2017 was adopted giving the Treasurer and the Administrator authority to adjust amounts within the line items without changing the total expenditures. |
|---|---|
| | The Board of Commissioners may make any changes they deem necessary. If any of these changes increase the proposed spending by an amount greater than five percent (5%), an amended budget must be adopted and forwarded to the proper agencies. These agencies are Lafourche Parish Council, and the State of Louisiana Legislative Auditor. |
|) | Katie Zeringue, Administrator Date |
| | Lafourche Parish Communications District |
| | Post Office Box 1157 |
| | Raceland, LA 70394 |
| | (985)435-2105 |

Lafourche Parish Communications District NOTICE OF COMPLETION 2017 Budget

| | ed amended budget for Fiscal Period Janu | - | | | | trict |
|--------------|---|--------|-------------------|----------------|---------------------------------------|--------|
| | prepared in conformance with provisions o | | | - | | 0047 |
| | by | tne | following amended | budget for the | period January 1, 2017 to December 31 | , 2017 |
| - | ed | | 4 2047 to Docomb | 24 2047 | | |
| Following | is a summary of the adopted budget for Ja | inuary | 1, 2017 to Decemb | er 31, 2017 | | |
| Revenue | | | | | | |
| Telephone | e Service Charge | \$ | 1,471,000.00 | | | |
| (wireline, v | vireless, interest) | | | | | |
| 2016 Serie | es Bond Proceeds | \$ | - | | | |
| Total Rev | enue | | | \$ | 1,471,000.00 | |
| Administr | rative & Operating Expense | | | | | |
| Accounting | g/Auditing Fees | \$ | 12,000.00 | | | |
| Advertising | g | \$ | 1,000.00 | | | |
| Building E | xpense | \$ | 85,000.00 | | | |
| Employee | Uniforms | \$ | 1,000.00 | | | |
| Equipmen | t Maintenance | \$ | 10,000.00 | | | |
| Gas / mile | age | \$ | 4,000.00 | | | |
| Health Ins | urance | \$ | 110,000.00 | | | |
| Legal | | \$ | 500.00 | | | |
| Liability In | surance | \$ | 50,000.00 | | | |
| Maintenan | ace Contracts | \$ | 35,000.00 | | | |
| Mapping | | \$ | 5,000.00 | | | |
| Medical Ex | xpense | \$ | 1,000.00 | | | |
| Member/d | ues/subscriptions | \$ | 1,200.00 | | | |
| Miscellane | eous/Professional Fees | \$ | 4,500.00 | | | |
| Oper/Clea | n Supply | \$ | 11,500.00 | | | |
| Payroll Ex | pense | \$ | 650,000.00 | | | |
| Postage/F | reight | \$ | 500.00 | | | |
| Public Edu | ucation | \$ | 1,000.00 | | | |
| Rental Eq | uipment | \$ | 2,200.00 | | | |
| Telephone | e Service Charge | \$ | 110,000.00 | | | |
| Travel / Tr | raining | \$ | 10,000.00 | | | |
| Wireless F | Phase I | \$ | 10,000.00 | | | |
| Total Ope | erating Expenses | \$ | 1,115,400.00 | \$ | 1,115,400.00 | |
| | NET INCOME 2017 | Ť | | \$ | 355,600.00 | |
| 2017 REG | EINNING UNRESTRICTED NET ASSETS | | | \$ | 1,174,784.82 | |
| LOTT DEC | 2017 Operating Funds Available | | | * | 1,530,384.82 | |
| | 2017 Operating Funds Available | | | • | 1,030,304.02 | |
| | Total 2017 Funds Available | | | \$ | 1,530,384.82 | |
| Less: | Bond Principle 2010 Series | \$ | 140,000.00 | \$ | 140,000.00 | |
| Less: | 2017 Interest 2010 Series Bond | \$ | 32,895.00 | \$ | 32,895.00 | |
| Less: | Capital Expenditures: | \$ | 559,884.00 | \$ | 559,884.00 | |
| Less: | 2017 Bond Principle 2016 Series | \$ | 40,000.00 | \$ | 40,000.00 | |
| Less: | 2017 Interest Bond 2016 Series | \$ | 18,308.33 | \$ | 18,308.33 | |
| | | \$ | <u> </u> | \$ | - | |
| | | _ | | | | |
| | | | | | | |

739,297.49

2017 ENDING NET ASSETS



September 06, 2016

Lafourche Parish Communications District Attn: Katie Zeringue 111 Dunkleman Drive Raceland, LA. 70394

TUSA Consulting Services 75757 Hwy. 1082 Covington, LA. 70435 (717) 557-9742

Subject: Lafourche Dispatch Training Videos Quote

Dear Katie:

TUSA Consulting Services (TUSA) is pleased to present the following proposal for consideration by Lafourche Parish. This submittal includes a scope of work to create a collection of short videos that can sit on the dispatcher's computer and can be played at any time on a wide variety of console topics.

TUSA looks forward to working with Lafourche Parish in the development of these videos. After reviewing the scope of work, if you have any questions or comments, please let us know.

Sincerely,

Dennis Ward

Tusa Consulting Services

(717) 557-9742



Dispatch Training Videos Scope of Work

TUSA will create a series of dispatcher training videos that highlight the various features and operations of the console.

- 1. TUSA will create a series of video clips on a wide range of topics. The total run time of all video clips will be between 10-15minutes.
- 2. TUSA will work directly with Lafourche Parish Communications District to develop a script that will serve as the blue print for the entire project. The script will include dialogue that will be read by a narrator and include a high level description of what will be shown in the final video clips.
- 3. TUSA will spend one day on site observing the dispatcher's current operations, as well as use of the consoles.
- 4. TUSA will spend two (2) production days onsite filming footage that will be incorporated into the final video. This footage may include:
 - a. Various shots of the dispatchers
 - b. Various screen shots of the consoles
 - c. Various shots of public safety personnel
- 5. TUSA will professionally edit the footage to include:
 - a. Professional Narration
 - b. Music Tracks
 - c. Titles and Graphics
 - d. Animation
 - e. Stock Footage

Deliverables

TUSA will provide digital copies of the individual videos on a thumb drive so they can be placed on the dispatcher's computers. TUSA will deliver the files in MP4 format. If Lafourche requires them in other digital formats (AVI, MPG, WMV), we will deliver those as well.



Project Support:

TUSA will provide, free of charge, six months of video maintenance to allow Lafourche Parish to adjust the final product. This includes any text-based changes, graphic-based changes, and/or editing adjustments. If changes are required to the actual narration, TUSA will edit those changes for free, but Lafourche Parish will need to pay for the narration services.

Estimated Timeframe for Completion of Work:

After each individual script has been approved, and all video footage shot, TUSA will provide a rough draft version within 30 days.

Pricing:

TUSA will conduct the work contained in this scope of work for \$16,500 (sixteen thousand five hundred dollars).

Terms and Conditions:

- This quote is presented by Tusa Consulting Services II, LLC and is valid for 120 days.
- A production day is defined as an eight-hour day. The production company at its sole and absolute discretion can elect to film past eight hours. Should they elect this option there shall be no additional cost charged to Lafourche Parish
- During a production day, the production team is allowed to stop production for one hour for lunch/dinner. This work stoppage does not count towards the eight-hour production and the eight hours of production time will resume when production resumes.
- Lafourche Parish will be responsible for arranging and coordinating access for all filming.
- If Lafourche Parish requires changes to the narration after the script has been approved, TUSA will allow them to make a one-time change. Additional changes to the narration will be billed at the actual narrator rates. All changes must be agreed to in writing.
- The pricing listed above includes three revisions to the video prior to customer approval.



October 28, 2016

Katie Zeringue Lafourche Parish Communications District 111 Dunkleman Drive Raceland, LA. 70394

Subject: Consultant Services Retainer

Dear Katie,

Per our discussion, the following describes Tusa Consulting Services' (TCS) normal fee structure for technical and support services that are performed on a time and expenses basis. For projects of a large scope, the cost for services varies depending upon the project's duration, breadth of services required and economy of scale. Travel times are charged at the same hourly rate.

| Technical Resource, TCS Radio | Hourly Rate |
|-------------------------------|--------------------|
| Project Principal/Advisor | \$185 |
| Project Manager | \$165 |
| Senior Consultant | \$155 |
| Spectrum Planning | \$150 |
| Drafting | \$ 65 |
| Administrator | \$ 60 |

Travel expenses for TCS' consultants, on time-based projects, are normally invoiced at actual cost, without escalation.

Throughout Tusa Consulting's experience, it has been proven to be more advantageous to the customer to secure radio consulting services via a retainer having an allocated maximum number of consulting hours approved per month. If more time was needed to complete a given task, the Agency could either approve additional time or allow the work to spread over a longer period. That approach allows the customer to secure our services on an as-needed basis where the actual time invoiced would correlate to the work requested.

If this sort of agreement is now desired, TCS would agree to normalize the fees for Principal, Manager and Senior Consultant to the same \$155/hour rate level. We would further

recommend that the allowable number of task hours per month be established at no less than 160.

Those hours were formulated by the following tasks:

- Consulting services with development of SOP's (Standard Operating Procedures)
- Consulting services with development of MOU's (Memorandum of Understanding)
- Meet with agencies
- Data Gathering
- Discussion with individual agencies on their processes and procedures

Katie, please review this proposed retainer concept and advise if further information or refinement is desired.

| Sincerely, | |
|---------------------------------|--|
| Dominic F. Tusa | |
| Customer: Authorized Signature: | |
| Name: | |
| Title: | |
| Agreed: Authorized Signature: | |
| Name: | |
| Title: | |

Bryan's Carpentry & General Repairs, LLC 135 Catherine St Lockport, LA 70374 (985) 856-7630 Estimate

September 19, 2016

Estimate # 091916

Lafourche Parish Communications 111 Dunkleman Drive Raceland, LA 70394

Pressure washed approximately 40,000 square feet of building and parking lot.

Labor & Material: \$8,100.00

Bryan's Carpentry & General Repairs, LLC 135 Catherine St Lockport, LA 70374 (985) 856-7630 ESTIMATE

October 27, 2016

Lafourche Parish Communications 111 Dunkleman Drive Raceland, LA 70394

Wash, prep, prime, and paint all exterior doors with Sherwin Williams' products.

LABOR AND MATERIAL: \$3,470.90

Adrian J. Chauvin Building Construction

203 Fantastic Boulevard Raceland, LA 70394 <u>License</u> BC# 29755 RBC# 80270

(985)637-7096

(985) 532-5705

E-911

Lafourche Parish Communications District P.O. Box 1157 Raceland, La. 70394

SEPT. 20, 2016

Description

Price

Grade existing dirt, fill in holes and grade level.

Remove cement, labor and equipment \$ 125.00 per hour (4-hour minimum)

Labor and equipment

\$ 500.00

DIRT NOT INCLUDED

Katie Zeringue

From:

Lena Bourgeois <clerk03@statwss.com>

Sent:

Wednesday, September 21, 2016 1:49 PM

To: Subject: laf911@triparish.net Lafourche Parish Communication District Renewal Agreement 2016

Attachments:

MASTER!!! 2016 O&M Program Agreement Revised 3-19-13.pdf; Lafourche Parish

Comm. District Renewal Agreement 2016.pdf; STAT Customer Information Form (Adobe

PDF).pdf

Good Evening,

Attached you will find the Renewal for the Routine Operation and Maintenance Agreement, that you currently have with S.T.A.T Waste Stream Services. Your contract is scheduled for renewal in November 2016. Please sign the Renewal form and the Agreement (pg.1). I have also included a customer information sheet so that we can update your file.

If you have any questions or concerns, please give us a call at the office.

Thank you Administrative Assistant

P.O. Box 107 Houma, LA 70361 Phone: (985) 223-0907

Fax: (985) 223-3687

Email:clerk03@statwss.com

S.T.A.T. Waste Stream Services, Inc.

P.O. Box 107 / Houma, LA 70361 Office: (985)223-0907 Fax: (985)223-3687

stat@statwss.com

ROUTINE OPERATION AND MAINTENANCE PROGRAM AGREEMENT

S.T.A.T. Waste Stream Services, Inc. will provide our standard routine operation and maintenance (O&M) program services to include facility inspections, operation adjustments, routine and preventive maintenance, sampling, testing, and reporting. (See further details in the attached appendix "A" of this document.)

All materials such as belts, air filters, chemicals, extra disinfection products over the allotted program estimate, replacement parts, etc. and/or labor associated with any work outside this program including 24-hr emergency call outs, vacuum truck services, and vegetation control, etc. is not included in cost and will be invoiced on a services rendered basis per current rate schedule.

All work orders will be submitted to the owner for approval prior to commencing any work and will be invoiced accordingly unless specified otherwise in the comment Section C of the appendix made part of this agreement.

| The O&N | I program costs have been calculated | | |
|---|---|--|---|
| | Total Annual Cost \$1,873.85 | invoiced annu | • |
| Owner/Compa | any: Lafourche Parish Communications | | Lafourche Parish Communications |
| Billing Addr | ess: P.O. Box 1157 | Facility Address: | 111 Dunkleman Drive |
| | Raceland, LA 70394 | | Raceland, LA 70394 |
| Cont | act: Katie Zeringue | Facility Contact: | Katie Zeringue |
| Pho | one: 985-435-2105 | Phone: | 985-435-2105 |
| 1 | Fax: 985-537-6906 | Fax: | 985-537-6906 |
| En | nail: laf911@triparish.net | Email: | laf911@triparish.net |
| | | Parish: | Lafourche |
| the terms of Net 3 necessary to place agrees that if timel Client also agrees to the past due bal During the ter agrees that it will r employee of STAT | rm of this agreement and for the one yea not, directly or indirectly, employ or other Γ in the specific parishes containing clier | e specified in Section C is to pay all collection contention can terminate this applying a periodic monar period following the termise utilize the services at's facilities that are to be | of Appendix. Should it be sts and attorney fees. Client s contract without written notice. thly rate of 1.5% or 18% annually ermination of this agreement, client s of any employee or former |
| renewed annually | ent shall be for a term of one year beginr on the anniversary date of this agreeme cordingly by an amendment and a copy | ent, at which time prior to | |
| Either party manniversary date. | nay terminate this agreement at the end This instrument may be executed in mu ut all of which shall constitute but one ar | of a term with a thirty (3 Itiple counterparts, each | 80) day written notice prior to the not of which shall be deemed an original |
| | Operator/Contractor | | Authorized Company Rep/Owner |
| Signed: | | Signed: | Lake Gerengue |
| Print: | Timothy P. Champagne | Print: | 7 |
| Title: | President / General Manager | Title: | Administrator |
| Date: | | Data | A A |

Commercial License #00-540 & Combination License #30123 & Maintenance License #31291

STAT O&M APPENDIX

Appendix "A"

A.) FACILITY INSPECTIONS, OPERATION ADJUSTMENTS, ROUTINE & PREVENTATIVE MAINTENANCE:

- 1. Inspect fluid levels, level switches, wastewater & structure conditions, operations of piping, valves, fittings, sludge condition, v-belts for tension & wear, and air filters.
- 2. Inspect electrical components for proper output and automatic operations of all pumps, blowers, and motors.
- 3. Inspect aeration chamber for proper mixing, color, odor, dissolve oxygen, pH, and settleability rates.
- 4. Inspect clarifier chamber for scum build up, supernatant quality, skimmer & sludge return operations.
- 5. Inspect chlorine contact chamber for solids accumulation, odor, clarity, and residual chlorine.
- 6. Inspect pond levee conditions & cross over piping.
- 7. Adjust timers to optimize aeration and energy consumption.
- 8. Adjust air distribution for proper agitation, sludge return flows and skimmer flows.
- 9. Adjust fluid level switches to accommodate proper volume flows.
- 10. Maintain the removal of non-biodegradable solids to the extent practical by hand nets and dispose appropriately.
- 11. Maintain lubrication levels and changing oil on all equipment. (lubricants included in service fee)
- *12. Maintain proper disinfection products in system. (disinfection products included in service fee)

NOTE: (Estimated chlorine usage is based on plant size and does not account for increased influent flow due to infiltration or other.)

- 13. Maintain brushing down the clarifier walls, and weirs.
- 14. Maintain the washing of the treatment plant inner walls and piping according to the inspection frequency, but no more than twice a month. NOTE: (Owner must provide tap water and hoses to the facility)

B.) REGULATORY SAMPLING, TESTING, & REPORTING (DMR'S):

*(Check if Permit is in Pending Status)

- 1. Preparation of sample containers & chain of custody's; sampling, field pH measurement, recording flow, residual chlorine by test strips, preserving, and transportation of samples to lab as per regulatory protocols.
- 2. Third party certified lab cost.
- 3. DMR reports are generated and required as per your La. Discharge permit along with, if applicable a non-compliance form for any excursions. These documents will be prepared and submitted to the designated facility representative for review, signing and submittal to the governing authority (DEQ).
- 4. Sewage sludge/Biosolids use & disposal annual report as per DEQ Regulation.

NOT included in program service fee:

- 5. Each additional sampling, testing or reporting is an additional charge. (as per current rate schedule)
- 6. Due to circumstances of intermittent flows; chlorine and/or sampling & testing will be invoiced on a service rendered basis and should be indicated as so in Section C below.
- 7. If permit pending status applies, items 1-4 in section B may need adjusting upon issuance of permit. The adjusted associated fees will be implemented in an amendment and made part of this agreement.

*If any chlorine or sampling/testing was not used within the term period, a credit to your account will be applied.

| C. | SF | PECI | AL | CO | MN | IEN | TS: |
|----|----|------|----|----|----|-----|-----|
| • | | | | | | | |

D.) FACILITY INFORMATION IN RELATIONS TO THIS AGREEMENT:

| STAT Job#: OMS634 | | DEQ Permit #: LAG533554 | | | Agency Interest #: 171803 | | | |
|-------------------|--------------------|-------------------------|----------------|------------|---------------------------|----------------------|--------------|-----------------------|
| System Type | # / type of L/S | Disinfection Type | Facility ID | STAT ID | DHH Permit # | Service Frequency | Outfall # | Sampling Frequency |
| EAU | 1-INF | ✓ H □ S | | | | Monthly | 001 | Annual |
| | | □ н □ s | | | | | | |
| | | □ н □ ѕ | | | | | | |
| | | н П | | | | | | |
| | | □ H □ S | | | | | | |

Total quantity of disinfection products for all systems HYPO 1 45# pails SODI 0 5 gallons



S. T. A. T. Waste Stream Services, Inc.

Strategic Technologies Applied To

Servicing Sanitary & Petroleum Waste Streams

1809 Grand Caillou Road Houma, LA 70363 P.O. Box 107; Houma, LA 70361 Office: (985) 223-0907 Fax: (985) 223-3687 E-mail: stat@statwss.com

Customer Information Form

| BILLING |
|---|
| Owner/Company: Latourche Parish Communications District (Same) |
| Billing Address: P.D. Box 1157 Facility Address: 111 Dunkleman DR |
| Raceland, UA 70394 Raceland, LA 70394 |
| Federal Tax ID# 72 1171281 Parish: Latourche |
| Phone: 485-435-2105 Phone: 985-435-2103 |
| Fax: 985-537-6906 Fax: 985-537-6906 |
| Email: lafalle-triparish net Email: lafalle triparish ne |
| Contact Name: Katie Zeringue |
| |
| Purchase Order Number required for Annual O&M program?YESNo |
| Purchase Order Number required for work orders?YESNo |
| Taxable?YESNo* |
| *Please include a current exemption certificate. (If applicable) |
| Accounts Payable Contact Name: <u>Ratie Zeringue</u> |
| Phone: 485-435-2105 |
| |
| *Additional Invoice Delivery Method: Fax to |
| Email to lafalle triparish net |
| *All original invoices are mailed. |

Please return form to:

Fax to: (985) 223-3687 or Email to: stat@statwss.com



Certificate of Sales/Use Tax Exemption/ Exclusion of Purchases by Political Subdivisions of the State of Louisiana Louisiana R.S. 47:301(8)(c)

PLEASE PRINT OR TYPE.

| Political Subdivision | Louisia | na Dept. of Revenue Registration No. (if applicable) |
|---|---------|--|
| Lafourche Parish Communications District | | |
| Address | | |
| P.O. Box 1157 | | |
| City | State | ZIP |
| Raceland | LA | 70394 |
| | | |
| The above referenced entity does hereby certify that the entity is a puas one of the following: | blic ag | ency of the State of Louisiana with legal status |
| ☐ State agency, board or commission | | |
| ☐ Municipal government or instrumentality thereof | | |
| ☐ Public Charter School (R.S. 17:3971-4001) | | |
| ☐ Hospital service district | | |
| ☐ Public housing authority | | |
| ☑ Parish government or instrumentality thereof | | |
| ☐ Parish school board or public school | | |
| ☐ Law enforcement district | | |
| □ Waterworks district | | |
| ☐ Parish and municipal libraries | | |
| ☐ Other | _ | |

Purchases of tangible personal property and taxable services, and/or leases and rentals of tangible personal property by the above referenced political subdivision are totally exempted from the sales tax levied by the State as provided by R.S. 47:301(8)(c). The Louisiana Constitution, Article VI, §44(2) defines a political subdivision as "a parish, municipality, and any other unit of local government, including a school board and a special district, authorized by law to perform governmental functions".

The authorized person for the political subdivision certifies that the entity meets the criteria for the sales tax exclusion under R.S. 47:301(8)(c), and if sales tax is later found to be due, the entity will be responsible for any tax liabilities.

| Signature of Authorized Agent | | | | | | |
|-------------------------------|-------------------|--|--|--|--|--|
| Authorized Agent | Title | | | | | |
| Katie Zeringue | Administrator | | | | | |
| Signature | Date (mm/dd/yyyy) | | | | | |
| Xall Zingu | 09/23/2016 | | | | | |



ROUTINE OPERATION & MAINTENANCE PROGRAM AGREEMENT RENEWAL and REVISION FORM

| Date: 9/6/16 |
|--|
| Job No. (s): 0M5 634 |
| Facility Name: Lafourche Parish Communications |
| Facility Contact: Katie Zeringhe |
| Address: 111 Dunkleman Drive |
| Raceland, LA 70394 |
| Phone (985) 435-2105 Fax: (985) 537-6906 |
| A.) INSPECTIONS, OPERATION ADJUSTMENTS, ROUTINE & PREVENTATIVE MAINTENANCE: |
| Revision: Yes No Renewal: Yes No |
| Comments/ Reason why service was revised or renewed: Effective Date: |
| Change of Service Frequency \$(Yrly.) Change of Equipment to be serviced \$(Yrly.) |
| Renewal with General Operation Price Change \$(Yrly.) |
| B.) REGULATORY SAMPLING & TESTING: Permit # LAUS SAMPLING & TESTING: |
| Revision Yes No \$(Yrly.) Renewal: Yes No |
| Permit Revision Attached Yes No See EMDS DEQ Website |
| C.) REPORTING: |
| Revision: Yes No Renewal: Yes No |
| DMR's \$(Yrly.) |
| Comments/ Reason why reporting was revised or renewed: Effective Date: |
| Previous Total Annual Contract Amount: \$\\\\\\\\\\\\\\\\\\\\\\\\\\\\\\\\\\\\ |
| Total monthly cost adjustment to amendment of agreement: \$(Annual |
| D.) NOTIFICATION OF ACCOUNT CHANGES TO CLIENT: |
| Letter sent out to client: Yes No Email with return receipt: Yes No |
| Comments/ Reason why notification letter was sent: |
| Client's Signature Date: |
| S.T.A.T. Representative Date: |



Third Party IP Recording Interface for

Lafourche Parish, LA (Direct Sale)

Quote Number: 14470

Version: 1

The applicable terms and conditions located at https://www.west.com/legal-privacy/terms-conditions will apply to this Quote, unless (i) the parties have entered into a separate mutually executed agreement relating to the products or services under this Quote, or Customer is purchasing under a cooperative purchasing agreement referenced in this Quote. Customer's issuance of a purchase order for any or all of the items described in this Quote will constitute acknowledgement and acceptance of such terms. The terms of this Quote will govern any conflict with any of the foregoing or any Customer purchase order, and no additional terms in Customer's purchase order will apply.

Summary - Lafourche Parish

| Item | Cost |
|-----------------------|------------|
| VIPER | \$2,491.25 |
| IWS Hardware | \$1,450.00 |
| Professional Services | \$2,000.00 |
| Total: | \$5.941.25 |

Configuration Parameters - Lafourche Parish

| Model# | Description | Qty | List Price | Selling Price | Total |
|---------------|------------------------------------|-----|------------|---------------|------------|
| VIPER | | | | | |
| P10008 | License to Connect Non-Intrado | 1 | | | |
| . 10000 | Recording Device | - | | | |
| P10040 | Span Port Set | 1 | | | |
| | | | | Subtotal | \$2,491.25 |
| Network Equip | oment | | | | |
| 914148 | Call Handling Firewall Appliance | 1 | | | |
| 914148/CD | Call Handling Firewall - Media Set | 1 | | | |
| · | J | | | Subtotal | \$1,450.00 |
| Installation | | | | | |
| 950104 | Professional Services (per Day) | 1 | | | |
| | | | | Subtotal | \$1,500.00 |
| Project Manag | ement Services | | | | |
| 950510 | Project Management Services | 1 | | | |
| | | | | Subtotal | \$500.00 |
| | | | | Total | \$5,941.25 |

Notes

1 Quote assumes that the site has CISCO 3750 switches, and that a West certified onsite technician will perform the installation.

The 3rd Party Recorder Interface Kit provides the following:

- 1) Physical IP packet-capture solution. This is the mechanism by which the VIPER SIP and RTP packets are securely shared with the 3rd party recorder.
- 2) VIPER 3rd party recording license. This is the VIPER-side license that enables a 3rd party recorder to have a one-way IP connection to VIPER. One is needed per VIPER node.
- 3) Packet description document. This document details all of the VIPER SIP/RTP messages that are relevant for a 3rd party recorder.

Please note that in all cases, West Safety Solutions Corp will not be responsible for the support or provisioning of the 3rd party recorder.

Terms

SUBMIT P.O. <u>ordermanagement@intrado.com</u>

PRICING All prices are in USD

Taxes, if applicable, are extra.

Shipping charges are extra unless specified on the quote.

SHIPPING TERMS FCA (Montreal), INCOTERMS 2010

PAYMENT Per Contract

DELIVERY TBD

VALIDITY Quote is valid for **120 Days**. However, part numbers beginning with Q, such as QXXXXX,

constitute unique third-party components. These components, including model and price, (i) may be subject to change at any time; and (ii) are non-cancellable, non-refundable, and

non-exchangeable at any time.

The information contained in this document is proprietary to West Safety Solutions Corp and is offered solely for the purpose of evaluation. Copyright 2016 West Safety Solutions Corp CONFIDENTIAL 14470 v1- Lafourche Parish, LA

Revision History

| Revision Level | Proposal Writer | Notes | Date Revised |
|----------------|------------------------|----------|--------------------|
| 1 | RSOOR | Original | September 14, 2016 |



Tomba Communications and Electronics, Inc. 718 Barataria Blvd Marrero, LA 70072

Sales Quote

(504) 340-2448 FAX (50

FAX (504) 349-4032 Date Customer PO#

| (Acct #) | | 10.27.16 | |
|--|----------|----------|--|
| Sold To: 10541 | Ship To: | | |
| Lafourche Parish Communications District | | | |
| Attention: Katie Zeringue, Admistrator | | | |
| | | | |
| | | | |
| | | | |

| 985-435-210 | 5 katiez@la | afourche911.com | | | |
|----------------|----------------|--|-----------------------------|---------------|----------------|
| Sales Person | | Customer POC | Customer POC Ship Via | | Ticket # |
| Qty Ordered | Qty Shipped | Descriptio | n | Unit Price | Amount |
| 1 | | Concept Seating Chair: List: \$2,9 | 71.00 | \$2,005.00 | \$ 2,005.00 |
| | | 3142r1 High Back – Black Alt. Leat (Standard) | her – C Loop Arms | | |
| 1 | | Swing arm set up | | \$ 25.00 | \$ 25.00 |
| | | | | 1. | |
| 2 | | Concept Seating Chair: List \$3,11 3150HR Operator – Black Alt. Leath | | \$2,102.00 | \$ 4,204.00 |
| | | Loop Arms (Standard) | lei – Articulating III. – C | <u></u> | |
| 2 | | Swing arm set up | | \$ 25.00 | \$ 50.00 |
| | | | | | |
| 3 | | Shipping for 3 chairs | | \$ 245.00 | \$ 735.00 |
| | | | | | |
| 1 | | Set up charge for the 3 chairs for T | omba Technician | \$ 340.00 | \$ 340.00 |
| | | | | | |
| | | | | | |
| | | | | | |
| | | | | | |
| | | | | | |
| Receiv | ved By | Special Instructions: | Shipping & F | landling | |
| | | | Tax rate: | Tax | \$ - |
| | | | | Total | \$ 7,359.00 |

Lafourche Parish Communications District

Call Volume per Month


From:

07/01/2016 00:00:00

Line Group/Pool:

To: 07/31/2016 23:59:59 LG - 9-1-1, LG - Admin, LG - Intercom, LG - POTS, LP - AdminM

Number of Calls: 8,218



| <u>Month</u> | Number of Calls | Percentage (%) | Cumulative (%) |
|--------------|-----------------|----------------|----------------|
| 2016 - July | 8,218 | 100.00 | 100.00 |
| | 8,218 | 100.00 | |

Call Volume per Month

From:


07/01/2016 00:00:00

Line Group/Pool:

LG - 9-1-1

To: 07/31/2016 23:59:59

Number of Calls: 4,338



| <u>Month</u> | Number of Calls | Percentage (%) | Cumulative (%) |
|--------------|-----------------|----------------|----------------|
| 2016 - July | 4,338 | 100.00 | 100.00 |
| | 4.338 | 100.00 | |


Call Volume per Month

From: Line Group/Pool: 07/01/2016 00:00:00 LG - 9-1-1

Class of Service: VOIP, WPH2, WRLS

To: 07/31/2016 23:59:59

Number of Calls: 3,944



| <u>Month</u> | Number of Calls | Percentage (%) | Cumulative (%) |
|--------------|-----------------|----------------|----------------|
| 2016 - July | 3,944 | 100.00 | 100.00 |
| | 3,944 | 100.00 | |

Call Volume per Month


From: Line Group/Pool: 07/01/2016 00:00:00

LG - 9-1-1

Class of Service: WRLS

To: 07/31/2016 23:59:59

Number of Calls: 1,407




| Month | Number of Calls | Percentage (%) | Cumulative (%) |
|-------------|-----------------|----------------|----------------|
| 2016 - July | 1,407 | 100.00 | 100.00 |
| | 1,407 | 100.00 | |

Call Volume per Month

From: Line Group/Pool: Class of Service: 07/01/2016 00:00:00

LG - 9-1-1 WPH2 To: 07/31/2016 23:59:59

Number of Calls: 2,494



| Month | Number of Calls | Percentage (%) | Cumulative (%) |
|-------------|-----------------|----------------|----------------|
| 2016 - July | 2,494 | 100.00 | 100.00 |
| | 2,494 | 100.00 | |

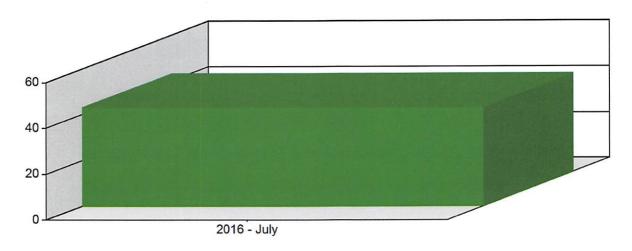
Call Volume per Month

From: Line Group/Pool: Class of Service: 07/01/2016 00:00:00 LG - 9-1-1

vice: VOIP

To: 07/31/2016 23:59:59

Number of Calls: 43



| Month | Number of Calls | Percentage (%) | Cumulative (%) |
|-------------|-----------------|----------------|----------------|
| 2016 - July | 43 | 100.00 | 100.00 |
| | 43 | 100.00 | |



Call Transfer Volume per Agency

From: 07/01/2016 00:00:00 To: 07/31/2016 23:59:59

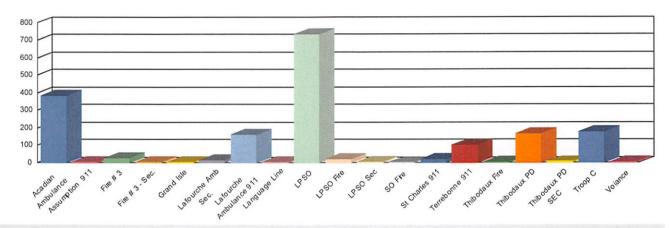
Agency:

Acadian Ambulance, Acadian Ambulance Secondary, Assumption 911, Fire # 3, Fire # 3 Sec., Grand Isle, LPSO, LPSO Fire, LPSO Sec, Lafourche Amb Sec., Lafourche Ambulance
911, Language Line, Port Commission - Harbor, SO Fire, St Charles 911, Terrebonne 911,

Thibodaux Fire, Thibodaux Fire SEC, Thibodaux PD, Thibodaux PD SEC, Troop C, Troop C

Secondary, Voiance

Number of Call Transfers: 1,835



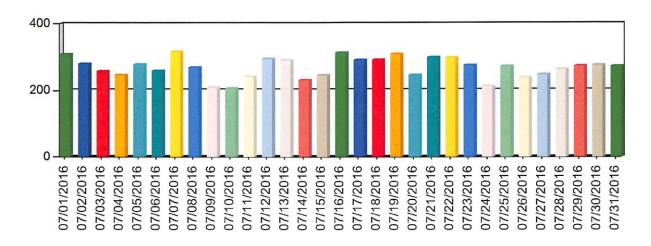
| Agency | Transferred | Percentage (%) |
|-------------------------|-------------|----------------|
| Acadian Ambulance | 384 | 20.93 |
| Assumption 911 | 2 | 0.11 |
| Fire # 3 | 24 | 1.31 |
| Fire # 3 - Sec. | 4 | 0.22 |
| Grand Isle | 5 | 0.27 |
| Lafourche Amb Sec. | 14 | 0.76 |
| Lafourche Ambulance 911 | 162 | 8.83 |
| Language Line | 2 | 0.11 |
| LPSO | 732 | 39.89 |
| LPSO Fire | 18 | 0.98 |
| LPSO Sec | 6 | 0.33 |
| SO Fire | 1 | 0.05 |
| St Charles 911 | 19 | 1.04 |
| Terrebonne 911 | 100 | 5.45 |
| Thibodaux Fire | 6 | 0.33 |
| Thibodaux PD | 168 | 9.16 |
| Thibodaux PD SEC | 7 | 0.38 |
| Troop C | 178 | 9.70 |
| Voiance | 3 | 0.16 |
| | 1,835 | |

Lafourche Parish Communications District E-9-1 S Y S T E M From: 07/01/2016 00:00:00

Call Volume per Day

To: 07/31/2016 23:59:59

Number of Calls: 8,288



| Day | Number of Calls | Percentage (%) | Cumulative (%) |
|------------|-----------------|----------------|----------------|
| 07/01/2016 | 307 | 3.70 | 3.70 |
| 07/02/2016 | 279 | 3.37 | 7.07 |
| 07/03/2016 | 257 | 3.10 | 10.17 |
| 07/04/2016 | 246 | 2.97 | 13.14 |
| 07/05/2016 | 277 | 3.34 | 16.48 |
| 07/06/2016 | 258 | 3.11 | 19.59 |
| 07/07/2016 | 316 | 3.81 | 23.41 |
| 07/08/2016 | 268 | 3.23 | 26.64 |
| 07/09/2016 | 209 | 2.52 | 29.16 |
| 07/10/2016 | 206 | 2.49 | 31.65 |
| 07/11/2016 | 241 | 2.91 | 34.56 |
| 07/12/2016 | 294 | 3.55 | 38.10 |
| 07/13/2016 | 291 | 3.51 | 41.61 |
| 07/14/2016 | 230 | 2.78 | 44.39 |
| 07/15/2016 | 245 | 2.96 | 47.35 |
| 07/16/2016 | 312 | 3.76 | 51.11 |
| 07/17/2016 | 290 | 3.50 | 54.61 |
| 07/18/2016 | 291 | 3.51 | 58.12 |
| 07/19/2016 | 308 | 3.72 | 61.84 |
| | | | |

| Day | Number of Calls | Percentage (%) | Cumulative (%) |
|------------|-----------------|----------------|----------------|
| 07/20/2016 | 245 | 2.96 | 64.79 |
| 07/21/2016 | 298 | 3.60 | 68.39 |
| 07/22/2016 | 297 | 3.58 | 71.97 |
| 07/23/2016 | 274 | 3.31 | 75.28 |
| 07/24/2016 | 212 | 2.56 | 77.84 |
| 07/25/2016 | 271 | 3.27 | 81.11 |
| 07/26/2016 | 238 | 2.87 | 83.98 |
| 07/27/2016 | 247 | 2.98 | 86.96 |
| 07/28/2016 | 263 | 3.17 | 90.13 |
| 07/29/2016 | 272 | 3.28 | 93.41 |
| 07/30/2016 | 275 | 3.32 | 96.73 |
| 07/31/2016 | 271 | 3.27 | 100.00 |
| | 8,288 | 100.00 | |

Lafourche Parish Communications District E-911 Communications District

Call Volume per Day

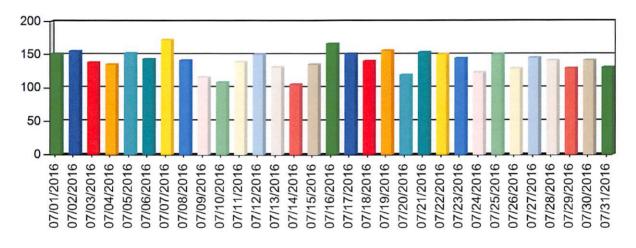
From:

07/01/2016 00:00:00

Line Group/Pool: LG - 9-1-1

To: 07/31/2016 23:59:59

Number of Calls: 4,338



| Day | Number of Calls | Percentage (%) | Cumulative (%) |
|------------|-----------------|----------------|----------------|
| 07/01/2016 | 151 | 3.48 | 3.48 |
| 07/02/2016 | 155 | 3.57 | 7.05 |
| 07/03/2016 | 138 | 3.18 | 10.24 |
| 07/04/2016 | 135 | 3.11 | 13.35 |
| 07/05/2016 | 152 | 3.50 | 16.85 |
| 07/06/2016 | 143 | 3.30 | 20.15 |
| 07/07/2016 | 172 | 3.96 | 24.11 |
| 07/08/2016 | 141 | 3.25 | 27.36 |
| 07/09/2016 | 116 | 2.67 | 30.04 |
| 07/10/2016 | 108 | 2.49 | 32.53 |
| 07/11/2016 | 139 | 3.20 | 35.73 |
| 07/12/2016 | 150 | 3.46 | 39.19 |
| 07/13/2016 | 131 | 3.02 | 42.21 |
| 07/14/2016 | 105 | 2.42 | 44.63 |
| 07/15/2016 | 135 | 3.11 | 47.74 |
| 07/16/2016 | 166 | 3.83 | 51.57 |
| 07/17/2016 | 151 | 3.48 | 55.05 |
| 07/18/2016 | 140 | 3.23 | 58.28 |
| 07/19/2016 | 156 | 3.60 | 61.87 |

| Day | Number of Calls | Percentage (%) | Cumulative (%) |
|------------|-----------------|----------------|----------------|
| 07/20/2016 | 119 | 2.74 | 64.62 |
| 07/21/2016 | 153 | 3.53 | 68.14 |
| 07/22/2016 | 150 | 3.46 | 71.60 |
| 07/23/2016 | 144 | 3.32 | 74.92 |
| 07/24/2016 | 123 | 2.84 | 77.75 |
| 07/25/2016 | 150 | 3.46 | 81.21 |
| 07/26/2016 | 129 | 2.97 | 84.19 |
| 07/27/2016 | 145 | 3.34 | 87.53 |
| 07/28/2016 | 141 | 3.25 | 90.78 |
| 07/29/2016 | 129 | 2.97 | 93.75 |
| 07/30/2016 | 141 | 3.25 | 97.00 |
| 07/31/2016 | 130 | 3.00 | 100.00 |
| | 4,338 | 100.00 | |

Call Volume per Month

From:


08/01/2016 00:00:00

To: 08/31/2016 23:59:59

Line Group/Pool:

LG - 9-1-1, LG - Admin, LG - Intercom, LG - POTS, LP - AdminM

Number of Calls: 8,459



| Month | Number of Calls | Percentage (%) | Cumulative (%) |
|---------------|-----------------|----------------|----------------|
| 2016 - August | 8,459 | 100.00 | 100.00 |
| | 8,459 | 100.00 | |

Call Volume per Month


From:

08/01/2016 00:00:00

Line Group/Pool: LG - 9-1-1

To: 08/31/2016 23:59:59

Number of Calls: 4,504



| <u>Month</u> | Number of Calls | Percentage (%) | Cumulative (%) |
|---------------|-----------------|----------------|----------------|
| 2016 - August | 4,504 | 100.00 | 100.00 |
| | 4,504 | 100.00 | |


Call Volume per Month

From: Line Group/Pool: Class of Service: 08/01/2016 00:00:00 LG - 9-1-1

Class of Service: VOIP, WPH2, WRLS

To: 08/31/2016 23:59:59

Number of Calls: 4,110



| Month | Number of Calls | Percentage (%) | Cumulative (%) |
|---------------|-----------------|----------------|----------------|
| 2016 - August | 4,110 | 100.00 | 100.00 |
| | 4,110 | 100.00 | |


Call Volume per Month

From:

08/01/2016 00:00:00

Line Group/Pool: Class of Service: LG - 9-1-1 WRLS To: 08/31/2016 23:59:59

Number of Calls: 1,411




| <u>Month</u> | Number of Calls | Percentage (%) | Cumulative (%) |
|---------------|-----------------|----------------|----------------|
| 2016 - August | 1,411 | 100.00 | 100.00 |
| | 1,411 | 100.00 | |

Call Volume per Month

From: Line Group/Pool: Class of Service: 08/01/2016 00:00:00

l: LG - 9-1-1 e: WPH2 To: 08/31/2016 23:59:59

Number of Calls: 2,668



| Month | Number of Calls | Percentage (%) | Cumulative (%) |
|---------------|-----------------|----------------|----------------|
| 2016 - August | 2,668 | 100.00 | 100.00 |
| | 2,668 | 100.00 | |

Call Volume per Month


From:

08/01/2016 00:00:00

Line Group/Pool: Class of Service:

LG - 9-1-1 VOIP To: 08/31/2016 23:59:59

Number of Calls: 31



| <u>Month</u> | Number of Calls | Percentage (%) | Cumulative (%) |
|---------------|-----------------|----------------|----------------|
| 2016 - August | 31 | 100.00 | 100.00 |
| | 31 | 100.00 | |



Call Transfer Volume per Agency

From:

08/01/2016 00:00:00

To:

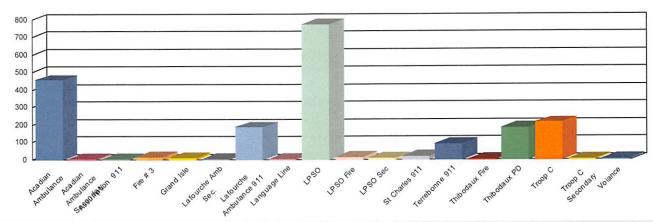
08/31/2016 23:59:59

Agency:

Acadian Ambulance, Acadian Ambulance Secondary, Assumption 911, Fire # 3, Fire # 3 - Sec., Grand Isle, LPSO, LPSO Fire, LPSO Sec, Lafourche Amb Sec., Lafourche Ambulance 911, Language Line, Port Commission - Harbor, SO Fire, St Charles 911, Terrebonne 911, Thibodaux Fire, Thibodaux Fire SEC, Thibodaux PD, Thibodaux PD SEC, Troop C, Troop C

Secondary, Voiance

Number of Call Transfers: 1,995



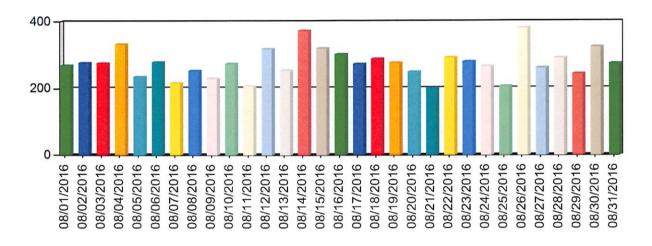
| Agency | Transferred | Percentage (%) |
|-----------------------------|-------------|----------------|
| Acadian Ambulance | 455 | 22.81 |
| Acadian Ambulance Secondary | 6 | 0.30 |
| Assumption 911 | 5 | 0.25 |
| Fire #3 | 14 | 0.70 |
| Grand Isle | 8 | 0.40 |
| Lafourche Amb Sec. | 6 | 0.30 |
| Lafourche Ambulance 911 | 185 | 9.27 |
| Language Line | 6 | 0.30 |
| LPSO | 771 | 38.65 |
| LPSO Fire | 16 | 0.80 |
| LPSO Sec | 8 | 0.40 |
| St Charles 911 | 19 | 0.95 |
| Terrebonne 911 | 89 | 4.46 |
| Thibodaux Fire | 6 | 0.30 |
| Thibodaux PD | 184 | 9.22 |
| Troop C | 212 | 10.63 |
| Troop C Secondary | 2 | 0.10 |
| Voiance | 3 | 0.15 |
| | 1,995 | |

Call Volume per Day

From: 08/01/2016 00:00:00

To: 08/31/2016 23:59:59

Number of Calls: 8,507



| Day | Number of Calls | Percentage (%) | Cumulative (%) |
|------------|-----------------|----------------|----------------|
| 08/01/2016 | 268 | 3.15 | 3.15 |
| 08/02/2016 | 276 | 3.24 | 6.39 |
| 08/03/2016 | 275 | 3.23 | 9.63 |
| 08/04/2016 | 332 | 3.90 | 13.53 |
| 08/05/2016 | 234 | 2.75 | 16.28 |
| 08/06/2016 | 278 | 3.27 | 19.55 |
| 08/07/2016 | 216 | 2.54 | 22.09 |
| 08/08/2016 | 252 | 2.96 | 25.05 |
| 08/09/2016 | 230 | 2.70 | 27.75 |
| 08/10/2016 | 273 | 3.21 | 30.96 |
| 08/11/2016 | 207 | 2.43 | 33.40 |
| 08/12/2016 | 318 | 3.74 | 37.13 |
| 08/13/2016 | 254 | 2.99 | 40.12 |
| 08/14/2016 | 372 | 4.37 | 44.49 |
| 08/15/2016 | 320 | 3.76 | 48.25 |
| 08/16/2016 | 301 | 3.54 | 51.79 |
| 08/17/2016 | 272 | 3.20 | 54.99 |
| 08/18/2016 | 288 | 3.39 | 58.38 |
| 08/19/2016 | 276 | 3.24 | 61.62 |

| Day | Number of Calls | Percentage (%) | Cumulative (%) |
|------------|-----------------|----------------|----------------|
| 08/20/2016 | 249 | 2.93 | 64.55 |
| 08/21/2016 | 200 | 2.35 | 66.90 |
| 08/22/2016 | 292 | 3.43 | 70.33 |
| 08/23/2016 | 279 | 3.28 | 73.61 |
| 08/24/2016 | 266 | 3.13 | 76.74 |
| 08/25/2016 | 206 | 2.42 | 79.16 |
| 08/26/2016 | 381 | 4.48 | 83.64 |
| 08/27/2016 | 261 | 3.07 | 86.71 |
| 08/28/2016 | 291 | 3.42 | 90.13 |
| 08/29/2016 | 243 | 2.86 | 92.98 |
| 08/30/2016 | 324 | 3.81 | 96.79 |
| 08/31/2016 | 273 | 3.21 | 100.00 |
| | 8,507 | 100.00 | |

Call Volume per Day

From:

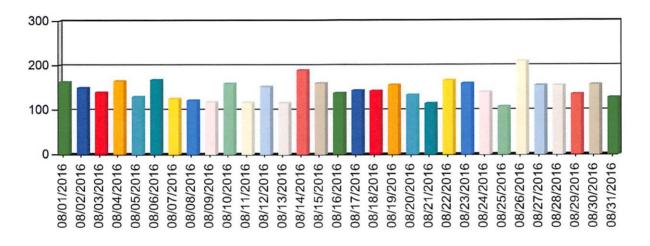
08/01/2016 00:00:00

Line Group/Pool:

LG - 9-1-1

To: 08/31/2016 23:59:59

Number of Calls: 4,504



| Day | Number of Calls | Percentage (%) | Cumulative (%) |
|------------|-----------------|----------------|----------------|
| 08/01/2016 | 162 | 3.60 | 3.60 |
| 08/02/2016 | 149 | 3.31 | 6.90 |
| 08/03/2016 | 139 | 3.09 | 9.99 |
| 08/04/2016 | 165 | 3.66 | 13.65 |
| 08/05/2016 | 129 | 2.86 | 16.52 |
| 08/06/2016 | 167 | 3.71 | 20.23 |
| 08/07/2016 | 125 | 2.78 | 23.00 |
| 08/08/2016 | 121 | 2.69 | 25.69 |
| 08/09/2016 | 118 | 2.62 | 28.31 |
| 08/10/2016 | 159 | 3.53 | 31.84 |
| 08/11/2016 | 117 | 2.60 | 34.44 |
| 08/12/2016 | 152 | 3.37 | 37.81 |
| 08/13/2016 | 116 | 2.58 | 40.39 |
| 08/14/2016 | 189 | 4.20 | 44.58 |
| 08/15/2016 | 160 | 3.55 | 48.13 |
| 08/16/2016 | 137 | 3.04 | 51.18 |
| 08/17/2016 | 143 | 3.17 | 54.35 |
| 08/18/2016 | 142 | 3.15 | 57.50 |
| 08/19/2016 | 156 | 3.46 | 60.97 |
| • | D 4 10 | | 0 |

| Day | Number of Calls | Percentage (%) | Cumulative (%) |
|------------|-----------------|----------------|----------------|
| 08/20/2016 | 133 | 2.95 | 63.92 |
| 08/21/2016 | 114 | 2.53 | 66.45 |
| 08/22/2016 | 166 | 3.69 | 70.14 |
| 08/23/2016 | 159 | 3.53 | 73.67 |
| 08/24/2016 | 140 | 3.11 | 76.78 |
| 08/25/2016 | 107 | 2.38 | 79.15 |
| 08/26/2016 | 210 | 4.66 | 83.81 |
| 08/27/2016 | 155 | 3.44 | 87.26 |
| 08/28/2016 | 155 | 3.44 | 90.70 |
| 08/29/2016 | 135 | 3.00 | 93.69 |
| 08/30/2016 | 157 | 3.49 | 97.18 |
| 08/31/2016 | 127 | 2.82 | 100.00 |
| _ | 4,504 | 100.00 | |

Call Volume per Month

From:


09/01/2016 00:00:00

To: 09/30/2016 23:59:59

Line Group/Pool:

LG - 9-1-1, LG - Admin, LG - Intercom, LG - POTS, LP - AdminM

Number of Calls: 8,083



| Month | Number of Calls | Percentage (%) | Cumulative (%) |
|------------------|-----------------|----------------|----------------|
| 2016 - September | 8,083 | 100.00 | 100.00 |
| | 8,083 | 100.00 | |

Call Volume per Month

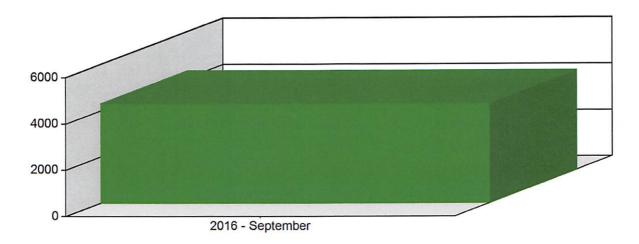
From:

09/01/2016 00:00:00

Line Group/Pool:

LG - 9-1-1

To: 09/30/2016 23:59:59



| Month | Number of Calls | Percentage (%) | Cumulative (%) |
|------------------|-----------------|----------------|----------------|
| 2016 - September | 4,298 | 100.00 | 100.00 |
| | 4,298 | 100.00 | |


Call Volume per Month

From: Line Group/Pool: 09/01/2016 00:00:00

LG - 9-1-1

Class of Service: VOIP, WPH2, WRLS

To: 09/30/2016 23:59:59




| <u>Month</u> | Number of Calls | Percentage (%) | Cumulative (%) |
|------------------|-----------------|----------------|----------------|
| 2016 - September | 3,912 | 100.00 | 100.00 |
| | 3,912 | 100.00 | |

Call Volume per Month

From: Line Group/Pool: Class of Service: 09/01/2016 00:00:00

LG - 9-1-1 WRLS To: 09/30/2016 23:59:59



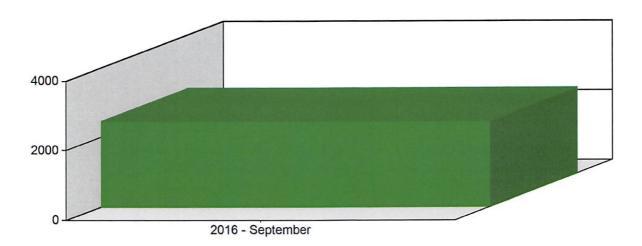
| <u>Month</u> | Number of Calls | Percentage (%) | Cumulative (%) |
|------------------|-----------------|----------------|----------------|
| 2016 - September | 1,413 | 100.00 | 100.00 |
| | 1,413 | 100.00 | |

Call Volume per Month

From: Line Group/Pool: 09/01/2016 00:00:00

LG - 9-1-1 WPH2 Class of Service:

To: 09/30/2016 23:59:59




| Month | Number of Calls | Percentage (%) | Cumulative (%) |
|------------------|-----------------|----------------|----------------|
| 2016 - September | 2,463 | 100.00 | 100.00 |
| | 2,463 | 100.00 | |

Call Volume per Month

From: Line Group/Pool: Class of Service: 09/01/2016 00:00:00

LG - 9-1-1 VOIP To: 09/30/2016 23:59:59



| Month | Number of Calls | Percentage (%) | Cumulative (%) |
|------------------|-----------------|----------------|----------------|
| 2016 - September | 36 | 100.00 | 100.00 |
| | 36 | 100.00 | |



Call Transfer Volume per Agency

From:

09/01/2016 00:00:00

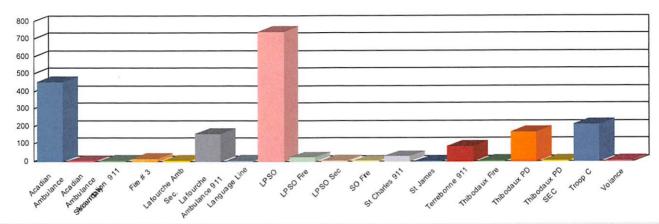
To:

09/30/2016 23:59:59

Agency:

Acadian Ambulance, Acadian Ambulance Secondary, Assumption 911, Fire # 3, Fire # 3 - Sec., Grand Isle, LPSO, LPSO Fire, LPSO Sec, Lafourche Amb Sec., Lafourche Ambulance 911, Language Line, Port Commission - Harbor, SO Fire, St Charles 911, St James, Terrebonne 911, Thibodaux Fire, Thibodaux Fire SEC, Thibodaux PD, Thibodaux PD SEC, Troop C, Troop C Secondary, Voiance

Number of Call Transfers: 1,896



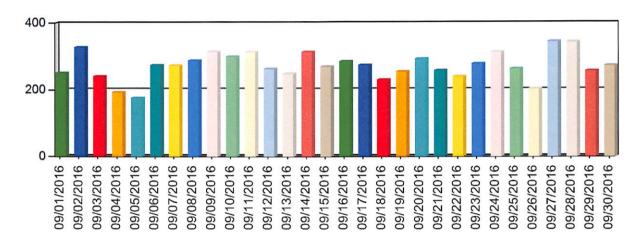
| Agency | Transferred | Percentage (%) |
|-----------------------------|-------------|----------------|
| Acadian Ambulance | 452 | 23.84 |
| Acadian Ambulance Secondary | 1 | 0.05 |
| Assumption 911 | 2 | 0.11 |
| Fire # 3 | 14 | 0.74 |
| Lafourche Amb Sec. | 2 | 0.11 |
| Lafourche Ambulance 911 | 156 | 8.23 |
| Language Line | 2 | 0.11 |
| LPSO | 738 | 38.92 |
| LPSO Fire | 23 | 1.21 |
| LPSO Sec | 6 | 0.32 |
| SO Fire | 1 | 0.05 |
| St Charles 911 | 28 | 1.48 |
| St James | 1 | 0.05 |
| Terrebonne 911 | 84 | 4.43 |
| Thibodaux Fire | 5 | 0.26 |
| Thibodaux PD | 164 | 8.65 |
| Thibodaux PD SEC | 4 | 0.21 |
| Troop C | 211 | 11.13 |
| Voiance | 2 | 0.11 |
| | 1,896 | |

Call Volume per Day

From:

09/01/2016 00:00:00

To: 09/30/2016 23:59:59



| Day | Number of Calls | Percentage (%) | Cumulative (%) |
|------------|-----------------|----------------|----------------|
| 09/01/2016 | 250 | 3.07 | 3.07 |
| 09/02/2016 | 327 | 4.02 | 7.10 |
| 09/03/2016 | 240 | 2.95 | 10.05 |
| 09/04/2016 | 192 | 2.36 | 12.41 |
| 09/05/2016 | 175 | 2.15 | 14.56 |
| 09/06/2016 | 273 | 3.36 | 17.92 |
| 09/07/2016 | 272 | 3.35 | 21.26 |
| 09/08/2016 | 287 | 3.53 | 24.79 |
| 09/09/2016 | 314 | 3.86 | 28.66 |
| 09/10/2016 | 299 | 3.68 | 32.33 |
| 09/11/2016 | 313 | 3.85 | 36.18 |
| 09/12/2016 | 262 | 3.22 | 39.40 |
| 09/13/2016 | 248 | 3.05 | 42.45 |
| 09/14/2016 | 313 | 3.85 | 46.30 |
| 09/15/2016 | 269 | 3.31 | 49.61 |
| 09/16/2016 | 284 | 3.49 | 53.11 |
| 09/17/2016 | 273 | 3.36 | 56.46 |
| 09/18/2016 | 229 | 2.82 | 59.28 |
| 09/19/2016 | 254 | 3.12 | 62.40 |

| Day | Number of Calls | Percentage (%) | Cumulative (%) |
|------------|-----------------|----------------|----------------|
| 09/20/2016 | 292 | 3.59 | 65.99 |
| 09/21/2016 | 257 | 3.16 | 69.16 |
| 09/22/2016 | 239 | 2.94 | 72.09 |
| 09/23/2016 | 277 | 3.41 | 75.50 |
| 09/24/2016 | 313 | 3.85 | 79.35 |
| 09/25/2016 | 262 | 3.22 | 82.57 |
| 09/26/2016 | 202 | 2.48 | 85.06 |
| 09/27/2016 | 344 | 4.23 | 89.29 |
| 09/28/2016 | 343 | 4.22 | 93.51 |
| 09/29/2016 | 256 | 3.15 | 96.65 |
| 09/30/2016 | 272 | 3.35 | 100.00 |
| | 8,131 | 100.00 | |

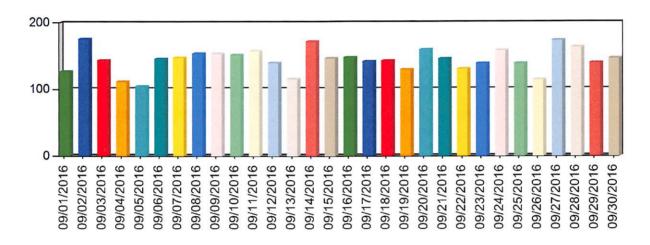
Call Volume per Day

From:

09/01/2016 00:00:00

Line Group/Pool: LG - 9-1-1

To: 09/30/2016 23:59:59




| Day | Number of Calls | Percentage (%) | Cumulative (%) |
|------------|-----------------|----------------|----------------|
| 09/01/2016 | 126 | 2.93 | 2.93 |
| 09/02/2016 | 175 | 4.07 | 7.00 |
| 09/03/2016 | 143 | 3.33 | 10.33 |
| 09/04/2016 | 111 | 2.58 | 12.91 |
| 09/05/2016 | 104 | 2.42 | 15.33 |
| 09/06/2016 | 145 | 3.37 | 18.71 |
| 09/07/2016 | 147 | 3.42 | 22.13 |
| 09/08/2016 | 153 | 3.56 | 25.69 |
| 09/09/2016 | 153 | 3.56 | 29.25 |
| 09/10/2016 | 151 | 3.51 | 32.76 |
| 09/11/2016 | 157 | 3.65 | 36.41 |
| 09/12/2016 | 139 | 3.23 | 39.65 |
| 09/13/2016 | 115 | 2.68 | 42.32 |
| 09/14/2016 | 171 | 3.98 | 46.30 |
| 09/15/2016 | 146 | 3.40 | 49.70 |
| 09/16/2016 | 147 | 3.42 | 53.12 |
| 09/17/2016 | 141 | 3.28 | 56.40 |
| 09/18/2016 | 142 | 3.30 | 59.70 |
| 09/19/2016 | 129 | 3.00 | 62.70 |

| Day | Number of Calls | Percentage (%) | Cumulative (%) |
|------------|-----------------|----------------|----------------|
| 09/20/2016 | 159 | 3.70 | 66.40 |
| 09/21/2016 | 145 | 3.37 | 69.78 |
| 09/22/2016 | 130 | 3.02 | 72.80 |
| 09/23/2016 | 138 | 3.21 | 76.01 |
| 09/24/2016 | 158 | 3.68 | 79.69 |
| 09/25/2016 | 138 | 3.21 | 82.90 |
| 09/26/2016 | 114 | 2.65 | 85.55 |
| 09/27/2016 | 173 | 4.03 | 89.58 |
| 09/28/2016 | 163 | 3.79 | 93.37 |
| 09/29/2016 | 139 | 3.23 | 96.60 |
| 09/30/2016 | 146 | 3.40 | 100.00 |
| | 4,298 | 100.00 | |

Call Volume per Month

From: 10/01/2016 00:00:00 To: 10/31/2016 23:59:59
Line Group/Pool: LG - 9-1-1, LG - Admin, LG - Intercom, LG - POTS, LP - AdminM



| Month | Number of Calls | Percentage (%) | Cumulative (%) |
|----------------|-----------------|----------------|----------------|
| 2016 - October | 7,564 | 100.00 | 100.00 |
| | 7,564 | 100.00 | |

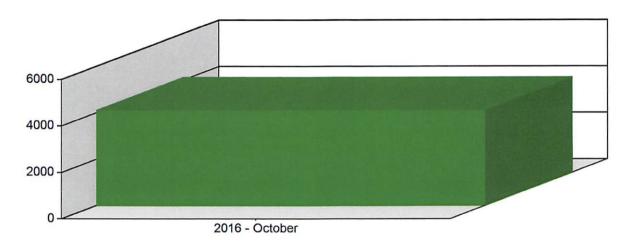
Call Volume per Month

From:

10/01/2016 00:00:00

Line Group/Pool: LG - 9-1-1

To: 10/31/2016 23:59:59



| Month | Number of Calls | Percentage (%) | Cumulative (%) |
|----------------|-----------------|----------------|----------------|
| 2016 - October | 4,097 | 100.00 | 100.00 |
| | 4.097 | 100.00 | |


Call Volume per Month

From: Line Group/Pool: 10/01/2016 00:00:00

LG - 9-1-1

Class of Service: VOIP, WPH2, WRLS

Го: 10/31/2016 23:59:59




| <u>Month</u> | Number of Calls | Percentage (%) | Cumulative (%) |
|----------------|-----------------|----------------|----------------|
| 2016 - October | 3,676 | 100.00 | 100.00 |
| | 3,676 | 100.00 | |

Call Volume per Month

From: Line Group/Pool: 10/01/2016 00:00:00

LG - 9-1-1 Class of Service: WRLS

To: 10/31/2016 23:59:59



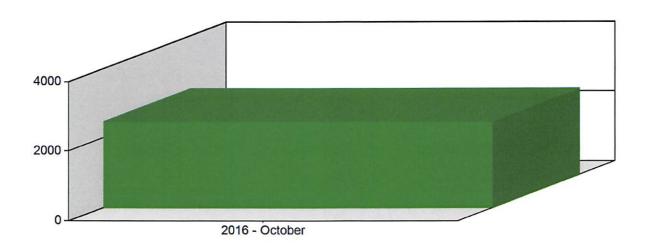
| <u>Month</u> | Number of Calls | Percentage (%) | Cumulative (%) |
|----------------|-----------------|----------------|----------------|
| 2016 - October | 1,184 | 100.00 | 100.00 |
| | 1,184 | 100.00 | |

Call Volume per Month

From: Line Group/Pool: 10/01/2016 00:00:00 LG - 9-1-1

Class of Service: WPH2

To: 10/31/2016 23:59:59




| <u>Month</u> | Number of Calls | Percentage (%) | Cumulative (%) |
|----------------|-----------------|----------------|----------------|
| 2016 - October | 2,466 | 100.00 | 100.00 |
| | 2,466 | 100.00 | |

Call Volume per Month

From: Line Group/Pool: 10/01/2016 00:00:00

LG - 9-1-1 Class of Service: VOIP

To: 10/31/2016 23:59:59



| <u>Month</u> | Number of Calls | Percentage (%) | Cumulative (%) |
|----------------|-----------------|----------------|----------------|
| 2016 - October | 26 | 100.00 | 100.00 |
| | 26 | 100.00 | |



Call Transfer Volume per Agency

From:

10/01/2016 00:00:00

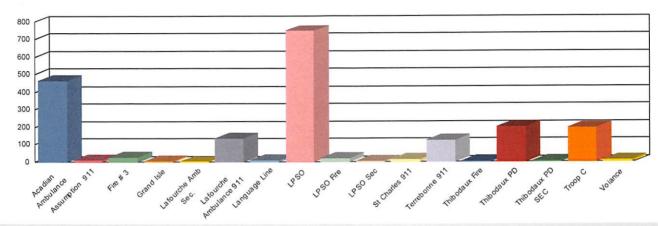
To

10/31/2016 23:59:59

Agency:

Acadian Ambulance, Acadian Ambulance Secondary, Assumption 911, Fire # 3, Fire # 3 - Sec., Grand Isle, LPSO, LPSO Fire, LPSO Sec, Lafourche Amb Sec., Lafourche Ambulance 911, Language Line, Port Commission - Harbor, SO Fire, St Charles 911, St James, Terrebonne 911, Thibodaux Fire, Thibodaux Fire SEC, Thibodaux PD, Thibodaux PD SEC, Troop C, Troop C Secondary, Voiance

Number of Call Transfers: 1,956

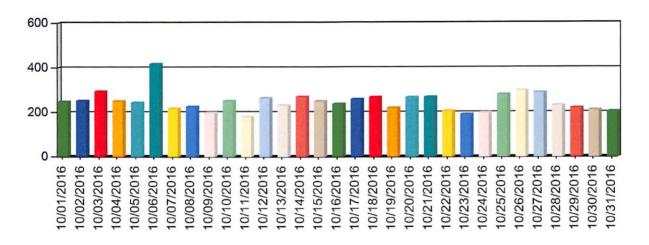


| Agency | Transferred | Percentage (%) |
|-------------------------|-------------|----------------|
| Acadian Ambulance | 462 | 23.62 |
| Assumption 911 | 8 | 0.41 |
| Fire # 3 | 24 | 1.23 |
| Grand Isle | 2 | 0.10 |
| Lafourche Amb Sec. | 1 | 0.05 |
| Lafourche Ambulance 911 | 132 | 6.75 |
| Language Line | 10 | 0.51 |
| LPSO | 747 | 38.19 |
| LPSO Fire | 19 | 0.97 |
| LPSO Sec | 2 | 0.10 |
| St Charles 911 | 16 | 0.82 |
| Terrebonne 911 | 125 | 6.39 |
| Thibodaux Fire | 4 | 0.20 |
| Thibodaux PD | 197 | 10.07 |
| Thibodaux PD SEC | 6 | 0.31 |
| Troop C | 192 | 9.82 |
| Voiance | 9 | 0.46 |
| | 1,956 | |

Call Volume per Day

From: 10/01/2016 00:00:00

To: 10/31/2016 23:59:59



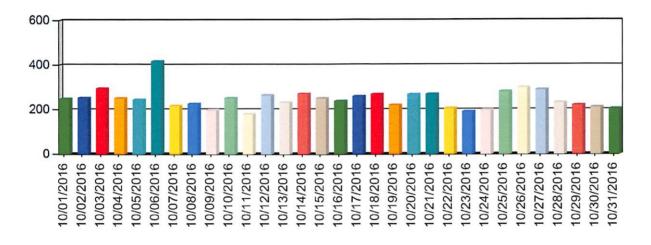
| Day | Number of Calls | Percentage (%) | Cumulative (%) |
|------------|-----------------|----------------|----------------|
| 10/01/2016 | 247 | 3.24 | 3.24 |
| 10/02/2016 | 251 | 3.29 | 6.53 |
| 10/03/2016 | 294 | 3.85 | 10.38 |
| 10/04/2016 | 250 | 3.28 | 13.65 |
| 10/05/2016 | 243 | 3.18 | 16.84 |
| 10/06/2016 | 416 | 5.45 | 22.29 |
| 10/07/2016 | 217 | 2.84 | 25.13 |
| 10/08/2016 | 225 | 2.95 | 28.08 |
| 10/09/2016 | 197 | 2.58 | 30.66 |
| 10/10/2016 | 250 | 3.28 | 33.94 |
| 10/11/2016 | 180 | 2.36 | 36.29 |
| 10/12/2016 | 264 | 3.46 | 39.75 |
| 10/13/2016 | 232 | 3.04 | 42.79 |
| 10/14/2016 | 270 | 3.54 | 46.33 |
| 10/15/2016 | 250 | 3.28 | 49.61 |
| 10/16/2016 | 237 | 3.11 | 52.71 |
| 10/17/2016 | 258 | 3.38 | 56.09 |
| 10/18/2016 | 268 | 3.51 | 59.60 |
| 10/19/2016 | 220 | 2.88 | 62.49 |

| Day | Number of Calls | Percentage (%) | Cumulative (%) |
|------------|-----------------|----------------|----------------|
| 10/20/2016 | 267 | 3.50 | 65.99 |
| 10/21/2016 | 268 | 3.51 | 69.50 |
| 10/22/2016 | 206 | 2.70 | 72.20 |
| 10/23/2016 | 190 | 2.49 | 74.69 |
| 10/24/2016 | 198 | 2.59 | 77.28 |
| 10/25/2016 | 280 | 3.67 | 80.95 |
| 10/26/2016 | 299 | 3.92 | 84.87 |
| 10/27/2016 | 289 | 3.79 | 88.65 |
| 10/28/2016 | 232 | 3.04 | 91.69 |
| 10/29/2016 | 220 | 2.88 | 94.58 |
| 10/30/2016 | 211 | 2.76 | 97.34 |
| 10/31/2016 | 203 | 2.66 | 100.00 |
| | 7,632 | 100.00 | |

Call Volume per Day

From: 10/01/2016 00:00:00

To: 10/31/2016 23:59:59



| Day | Number of Calls | Percentage (%) | Cumulative (%) |
|------------|-----------------|----------------|----------------|
| 10/01/2016 | 247 | 3.24 | 3.24 |
| 10/02/2016 | 251 | 3.29 | 6.53 |
| 10/03/2016 | 294 | 3.85 | 10.38 |
| 10/04/2016 | 250 | 3.28 | 13.65 |
| 10/05/2016 | 243 | 3.18 | 16.84 |
| 10/06/2016 | 416 | 5.45 | 22.29 |
| 10/07/2016 | 217 | 2.84 | 25.13 |
| 10/08/2016 | 225 | 2.95 | 28.08 |
| 10/09/2016 | 197 | 2.58 | 30.66 |
| 10/10/2016 | 250 | 3.28 | 33.94 |
| 10/11/2016 | 180 | 2.36 | 36.29 |
| 10/12/2016 | 264 | 3.46 | 39.75 |
| 10/13/2016 | 232 | 3.04 | 42.79 |
| 10/14/2016 | 270 | 3.54 | 46.33 |
| 10/15/2016 | 250 | 3.28 | 49.61 |
| 10/16/2016 | 237 | 3.11 | 52.71 |
| 10/17/2016 | 258 | 3.38 | 56.09 |
| 10/18/2016 | 268 | 3.51 | 59.60 |
| 10/19/2016 | 220 | 2.88 | 62.49 |

| Day | Number of Calls | Percentage (%) | Cumulative (%) |
|------------|-----------------|----------------|----------------|
| 10/20/2016 | 267 | 3.50 | 65.99 |
| 10/21/2016 | 268 | 3.51 | 69.50 |
| 10/22/2016 | 206 | 2.70 | 72.20 |
| 10/23/2016 | 190 | 2.49 | 74.69 |
| 10/24/2016 | 198 | 2.59 | 77.28 |
| 10/25/2016 | 280 | 3.67 | 80.95 |
| 10/26/2016 | 299 | 3.92 | 84.87 |
| 10/27/2016 | 289 | 3.79 | 88.65 |
| 10/28/2016 | 232 | 3.04 | 91.69 |
| 10/29/2016 | 220 | 2.88 | 94.58 |
| 10/30/2016 | 211 | 2.76 | 97.34 |
| 10/31/2016 | 203 | 2.66 | 100.00 |
| | 7,632 | 100.00 | |

Call Volume per Day

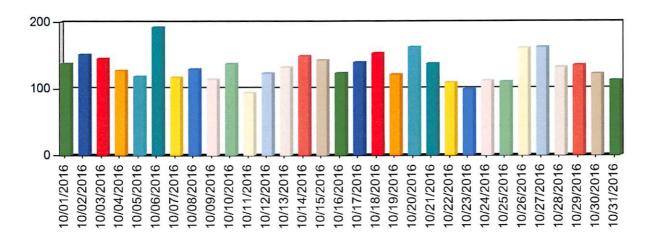


From:

10/01/2016 00:00:00

Line Group/Pool: LG - 9-1-1

To: 10/31/2016 23:59:59



| Day | Number of Calls | Percentage (%) | Cumulative (%) |
|------------|-----------------|----------------|----------------|
| 10/01/2016 | 137 | 3.34 | 3.34 |
| 10/02/2016 | 151 | 3.69 | 7.03 |
| 10/03/2016 | 145 | 3.54 | 10.57 |
| 10/04/2016 | 127 | 3.10 | 13.67 |
| 10/05/2016 | 118 | 2.88 | 16.55 |
| 10/06/2016 | 192 | 4.69 | 21.24 |
| 10/07/2016 | 117 | 2.86 | 24.09 |
| 10/08/2016 | 129 | 3.15 | 27.24 |
| 10/09/2016 | 114 | 2.78 | 30.02 |
| 10/10/2016 | 137 | 3.34 | 33.37 |
| 10/11/2016 | 94 | 2.29 | 35.66 |
| 10/12/2016 | 123 | 3.00 | 38.66 |
| 10/13/2016 | 132 | 3.22 | 41.88 |
| 10/14/2016 | 149 | 3.64 | 45.52 |
| 10/15/2016 | 143 | 3.49 | 49.01 |
| 10/16/2016 | 123 | 3.00 | 52.01 |
| 10/17/2016 | 139 | 3.39 | 55.41 |
| 10/18/2016 | 153 | 3.73 | 59.14 |
| 10/19/2016 | 121 | 2.95 | 62.09 |

| Day | Number of Calls | Percentage (%) | Cumulative (%) |
|------------|-----------------|----------------|----------------|
| 10/20/2016 | 162 | 3.95 | 66.05 |
| 10/21/2016 | 137 | 3.34 | 69.39 |
| 10/22/2016 | 109 | 2.66 | 72.05 |
| 10/23/2016 | 99 | 2.42 | 74.47 |
| 10/24/2016 | 112 | 2.73 | 77.20 |
| 10/25/2016 | 110 | 2.68 | 79.89 |
| 10/26/2016 | 161 | 3.93 | 83.82 |
| 10/27/2016 | 162 | 3.95 | 87.77 |
| 10/28/2016 | 132 | 3.22 | 90.99 |
| 10/29/2016 | 135 | 3.30 | 94.29 |
| 10/30/2016 | 122 | 2.98 | 97.27 |
| 10/31/2016 | 112 | 2.73 | 100.00 |
| | 4,097 | 100.00 | |