NOTICE OF PUBLIC MEETING



LAFOURCHE PARISH COMMUNICATIONS DISTRICT

Date: April 5, 2018 **Time:** 1:00 p.m.

L.P.C.D. PSAP / Conference Room

111 Dunkleman Dr. Raceland, LA 70394

BOARD MEETING AGENDA

- 1.) Meeting called to order by Chairman Pitre
- 2.) Pledge of Allegiance to the Flag
- 3.) Roll call by Valerie Adams
- 4.) Comments from the Public
- 5.) January 9, 2018 Board Meeting
- 6.) Secretary/Treasurer Report
 - a.) 2017 Audit Report Bourgeois Bennet/Aimee Zeringue
 - b.) January-March 2018 Financial Reports
- 7.) Building Report
- 8.) New Business
 - a.) 2018 Travel Training Authorizations
 - i. NENA 2018-Nasvhille, TN-June 17-21, 2018
 - ii. APCO 2018 Las Vegas, NV-August 5-8, 2018
 - iii. Z1 User Group- Sioux Falls, SD September 12-13, 2018
 - iv. Gulf Coast Conference Orange Beach, AL October 14-17th 2018
 - v. CPR Certification-All employees
- 9.) Old Business
- 10.) Chairman's Report
- 11.) Administrator's Report
 - a.) Street Resolution 2018-4-01
 - b.) West Quote 23750 NG 911 GIS Data Readiness Services \$5,000
 - c.) January-March 2018 PSAP Reports
 - d.) Administrative Computers-Computer Sales

- 12.) Comments from Board Members
- 13.) Adjourn

LAFOURCHE PARISH COMMUNICATIONS DISTRICT

4 year term

7 - Member Board RS 33:9103 created

Act 1029 / 1999 Legislative Session

Ordinances: 1484,1519,1523,1541,1880,1896, and 1904

BOARD MEMBERS	DATE APPOINTED	TERM EXPIRES
Sec./ Treas. Deborah G. Gautreaux P.O. Box 489 129 West 33 rd St.	10/26/04	10/26/08 South Lafourche
Cut Off, LA 70345 798-7259 hm, 632-7192 wk 637-1664 or 291-1664 cell e-mail: lad1@viscom.net Administrator Lafourche Ambulance District	re-appt 10/14/08 re-appt 11/13/2012 re-appt 1/10/2017	10/13/2012 11/12/2016 1/9/2021
Vice Chairman Christopher "Chris" Boudre 743 Highway 20 Thibodaux, LA 70301 633-2147 hm 537-7603, 532-8174 wk, 63	re-appt 9/23/08	1/13/09 Lafourche Parish Council 9/23/2012
e-mail: chrisb@lafourchegov.org Lafourche Parish Council EOC Manager	re-appt 9/24/2012 re-appt 9/26/2017	9/23/2016 9/27/2021
Mark Fontenot 113 Alma St	11/6/04	11/6/08 North Lafourche
Thibodaux, LA 70301 447-8732 hm, 448-0618 wk, 448-0619 fax e-mail: <u>stjohn410@hotmail.com</u>	re-appt 3/10/09 re-appt 3/26/2013 re-appt 3/14/2017	3/9/2013 3/25/2017 3/13/2021*
Tom Simons 210 Davis Drive Thibodaux, LA 70301 448-5865 wk, 287-1745 cell e-mail: t.simons@ci.thibodaux.la.us City of Thibodaux/Emergency Preparednes	9/22/2015 s/Risk Manager	9/22/2019 City of Thibodaux
Chairman Reggie Pitre 2124 S Alex Plaisance Blvd Golden Meadow, LA 70357 475-5213 or 379-6433 cell e-mail: chief@townofgoldenmeadow.com Chief - Town of Golden Meadow	9/11/2012 re-appt 12/13/2016	9/10/2016 12/12/2020 Town of Golden Meadow
Eric Benoit 338 Myrtle Drive Lockport, LA 70374 wk 532-8174 cell 985-709-1900 e-mail: ericb@lafourchegov.org Employed Lafourche Parish Council	April 24, 2012 re-appt April 12, 2016	April 23, 2016 April 11, 2020 Central Lafourche
Zina Sampey 720 Seventh St Lockport, LA 70374 e-mail: z.sampey@yahoo.com	9/12/17	9/11/2021 Town of Lockport

Lafourche Parish Communications District Board 2018 Meeting Attendance

Board Member	Jan.	April	July	Oct	Dec
Date of Meeting	1/9/2017	4/5/201 8	7/5/2018	10/4/2018	12/6/2018
D.11: 0 :					
Debbie Gautreaux	Р				
South Lafourche					
Chris Boudreaux	Р				
Lafourche Parish Council					
Mark Fontenot	Р				
North Lafourche					
Eric Benoit	Р				
Central Lafourche					
Reggie Pitre	Р				
Town of Golden Meadow					
Tom Simons	Р				
City of Thibodaux					
Zina Sampey	Α				
Town of Lockport					

P / Present

A / Absent



Lafourche Parish Communications District

P.O. Box 1157, Raceland, LA 70394 Phone (985) 435-2105 Fax (985) 537-6906

Tom Simons

January 9,2018 Board Meeting Minutes

Chairman Reggie Pitre called the meeting of the Lafourche Parish Communications District to order at 1:00 PM.

Mr. Eric Benoit led the Pledge of Allegiance.

Chairman Pitre called for Roll Call by Ms. Valerie Adams.

Board Members recorded as present:

Chris Boudreaux Eric Benoit
Deborah Gautreaux Reggie Pitre

Mark Fontenot

Also Present: Valerie Adams, LPCD

Katie Zeringue, LPCD

Absent: Zina Sampey

Chairman Pitre called for Comments from the Public.

No public comments presented.

Chairman Pitre called for Approval of the December 7, 2017 Board Meeting Minutes.

Mr. Chris Boudreaux moved for a motion to accept the December 7, 2017 minutes as written. The motion was seconded by Mr. Eric Benoit. No discussion. Motion carried with no dissenting votes.

Chairman Pitre called for the Secretary/Treasurer's Report.

Ms. Deborah Gautreaux presented the December 2017 financial reports.

Mr. Chris Boudreaux moved for a motion <u>approving the December 2017 financial reports as presented</u>. The motion was seconded by Mr. Benoit. No discussion. Motion carried with no dissenting votes.

Chairman Pitre presented the Louisiana Legislative Auditor Compliance Questionnaire.

Mr. Tom Simons moved for a motion <u>approving the Louisiana Legislative Auditor Compliance as presented</u>. The motion was seconded by Mr. Benoit. No discussion. Motion carried with no dissenting votes.

Chairman Pitre presented the Bourgeois Bennett Auditor Compliance Questionnaire.

Ms. Gautreaux moved for a motion <u>approving the Bourgeois Bennett Auditor Compliance as presented</u>. The motion was seconded by Mr. Mark Fontenot. No discussion. Motion carried with no dissenting votes.

Chairman Pitre called for Building Report. None.

Chairman Pitre called for New Business.

Mr. Boudreaux stated that a lot of fire departments were	re getting rated in 2018.
Chairman Pitre called for Old Business. None.	
Chairman Pitre called for Chairman's Report.	
Chairman Pitre wished everyone a successful year.	
Chairman Pitre called for Administrator's Report.	
Ms. Katie Zeringue presented the December 2017 PSAI	P Reports.
Chairman Pitre called for Comments from Board Mer	embers.
Mr. Tom Simons wishes law enforcement good luck and	d a safe year.
Mr. Boudreaux moved for a motion to adjourn. The modiscussion. Motion carried with no dissenting votes. (M	· · · · · · · · · · · · · · · · · · ·
Reggie Pitre, Chairman De	eborah Gautreaux, Secretary/Treasurer
Ka	atie Zeringue, Administrator

Lafourche Parish Communications District Profit & Loss Budget vs. Actual January through December 2018

	Jan - Dec 18	Budget	\$ Over Budget	% of Budget
Income				
Interest Earnings	536.65	1,000.00	-463.35	53.7%
Miscellaneous Income	6,698.07	0.00	6,698.07	100.0%
Revenue Bond Proceeds	0.00	0.00	0.00	0.0%
Service Charge - Wireless	193,862.47	940,000.00	-746,137.53	20.6%
Service Charge - Wireline	148,105.74	535,000.00	-386,894.26	27.7%
Service Charge Prepaid Wireless	112,536.60	260,000.00	-147,463.40	43.3%
Total Income	461,739.53	1,736,000.00	-1,274,260.47	26.6%
Expense				
Accounting/Auditing Fees	13,000.00	12,000.00	1,000.00	108.3%
Advertising	33.00	1,000.00	-967.00	3.3%
Bond Debt Interest	22,375.00	45,075.00	-22,700.00	49.6%
Bond Debt Principal	0.00	195,000.00	-195,000.00	0.0%
Building expense/Rental	22,884.69	125,000.00	-102,115.31	18.3%
Capital expenditures	83,976.47	582,345.50	-498,369.03	14.4%
Employee Uniforms	0.00	1,000.00	-1,000.00	0.0%
Equipment maintenance	24,773.48	10,000.00	14,773.48	247.7%
Gas/Mile/Auto Maintenance	111.69	2,500.00	-2,388.31	4.5%
Health insurance	30,775.11	110,000.00	-79,224.89	28.0%
Legal	0.00	500.00	-500.00	0.0%
Liability Insurance	0.00	50,000.00	-50,000.00	0.0%
Maintenance Contracts	0.00	35,000.00	-35,000.00	0.0%
Mapping	0.00	20,000.00	-20,000.00	0.0%
Medical Expense	0.00	1,000.00	-1,000.00	0.0%
Memberships/dues/subscriptions	669.90	1,200.00	-530.10	55.8%
Miscellaneous	5.00	500.00	-495.00	1.0%
Oper/Clean supply	8,343.53	11,500.00	-3,156.47	72.6%
Payroll Expenses	153,456.39	650,000.00	-496,543.61	23.6%
Postage and Freight	100.00	500.00	-400.00	20.0%
Professional Fees	684.40	20,000.00	-19,315.60	3.4%
Public Education	774.84	1,000.00	-225.16	77.5%
Rental Equipment	485.75	2,000.00	-1,514.25	24.3%
Telephone Service Charge	70,857.92	218,604.00	-147,746.08	32.4%
Travel and training	5,509.59	15,000.00	-9,490.41	36.7%
Wireless Phase I	0.00	10,000.00	-10,000.00	0.0%
Total Expense	438,816.76	2,120,724.50	-1,681,907.74	20.7%
et Income	22,922.77	-384,724.50	407,647.27	-6.0%

Туре	Num	Date	Name	Account	Amount
Deposit		01/11/2018		Capital One Invest	65,945.96
			Louisiana Dept. of R	Service Charge Pre	-65,945.96
TOTAL					-65,945.96
Deposit		01/18/2018		Capital One Invest	16,449.22
			Bell South	Service Charge - Wi	-12,914.17
			Eatel Advanced Tel,	Service Charge - Wi	-3,505.35
			Working Assets Fun	Service Charge - Wi	-29.70
TOTAL					-16,449.22
Deposit		01/22/2018		Capital One Invest	2,787.00
			Access Point	Service Charge - Wi	-22.50
			Altaworx LLC	Service Charge - Wi	-143.50
			Bullseye Telecom	Service Charge - Wi	-69.30
			DeltaComm	Service Charge - Wi	-73.50
			GreenSky.io LLC	Service Charge - Wi	-35.00
			Hunt Telecommunic	Service Charge - Wi	-661.50
			jive Communications	Service Charge - Wi	-3.75
			MetTel of Louisiana	Service Charge - Wi	-228.69
			Nextiva, Inc	Service Charge - Wi	-108.50
			nexVortex	Service Charge - Wi	-3.75
			Reserve Telecomm	Service Charge - Wi	-747.70
			Spectotel Inc	Service Charge - Wi	-31.50
			TEC of Jackson	Service Charge - Wi	-13.86
			Telecom Concepts	Service Charge - Wi	-3.50
			universal Telcom	Service Charge - Wi	-24.50
			Cause Based Com	Service Charge - Wi	-2.50
			Globalstar USA LLC	Service Charge - Wi	-13.46
			Google North America	Service Charge - Wi	-599.99
OTAL					-2,787.00
Deposit		01/24/2018		Capital One Invest	6,689.38
			Tusa Consulting Ser	Miscellaneous Income	-6,689.38
OTAL					-6,689.38
Deposit		01/24/2018		Capital One Invest	128,738.09
			Bell South	Service Charge - Wi	-13,225.87
			AT&T	Service Charge - Wi	-1,451.83
			Charter Advanced S	Service Charge - Wi	-10,663.54
			Houma Thibodaux C	Service Charge Pre	-46,563.42
			New Cingular Wirele	Service Charge - Wi	-2,862.34
			Verizon Wireless (V	Service Charge - Wi	-53,971.09
OTAL					-128,738.09
Deposit		01/24/2018		Capital One Invest	4,151.53
			Comcast Phone of L	Service Charge - Wi	-678.89
			Level 3 Communicat	Service Charge - Wi	-336.00
			megapath Corporation	Service Charge - Wi	-13.86
			Vonage America	Service Charge - Wi	-441.00
			8x8, Inc	Service Charge - Wi	-190.57
			ACN Communicatio	Service Charge - Wi	
					-1.24 -55.44 -1,771.60

Cox Communications Grante Telecommu. Gra	Туре	Num	Date	Name	Account	Amount
MCImetro Accesss Service Charge - Wi 2-425				Cox Communications		-25.99
Momentum Busines. Service Charge - Wi 3-31.18						
No.						
Deposit						
Acadiana Cellular G GreatCall Inc Service Charge - Wi 177.50	TOTAL			·		-4,151.53
GreatCall Inc. Service Charge - Wi -177.50	Deposit		01/24/2018		Capital One Invest	11,097.46
GreatCall Inc. Service Charge - Wi -177.50				Acadiana Cellular G	Service Charge - Wi	-462.82
Lafayette MSA LP (Service Charge - Wi 174.49						
Louislana RSA No 8 Republic wireless Service Charge - Wi 7.57 5.976				Lafayette MSA LP (Service Charge - Wi	
Property Property Property Progressive Busin Property						-174.49
Sprint Communicatian						
Sprint Spectrum dba 1-4,405.80 1-288.24 1-28						
T-Mobile Central LLC T Mobile West Corp Service Charge - Wi 1-138.60 1-11.25 1-12.60 1-11.25 1-12.60 1-11.25 1-12.60 1-11.25 1-12.60 1-11.25 1-12.60 1-11.25 1-12.60 1-12						•
T Mobile West Corp TING Inc Service Charge - Wi -1138.60 -11.25						•
TING Inc Service Charge - Wi -11.25						•
Capital One Invest Capital One Invest Service Charge - Wi -39.95				•		
TOTAL Deposit O1/31/2018 Deposit Deposit O1/31/2018 Deposit Deposit Deposit O1/31/2018 Deposit Deposit	TOTAL				•	-11,097.46
TOTAL	General Journal	AJE 7	01/25/2018	Progressive Busin	Operating Capital	39.95
TOTAL					Memberships/dues/	-39.95
ymax Communicatio Consumer Cellular Hughes Network Sy Ready Wireless, LLC Interface Security S Vonage America Vonage Am	TOTAL				•	
Consumer Cellular Hughes Network Sy Ready Wireless, LLC Interface Security S Vonage America	Deposit		01/31/2018		Capital One Invest	8,106.87
Consumer Cellular Hughes Network Sy Ready Wireless, LLC Interface Security S Vonage America				vmax Communicatio	Service Charge - Wi	-59 40
Hughes Network Sy Ready Wireless, LLC Interface Security S Vonage America				•		
Ready Wireless, LLC Interface Security S Service Charge - Wi -3.75						•
TOTAL Vonage America Service Charge - Wi -868.72 Deposit 01/31/2018 Capital One Bond 7.98 TOTAL 10.05 -7.98 Deposit 01/31/2018 Capital One Invest 10.05 TOTAL Interest Earnings -10.05 TOTAL Operating Capital 2.86 Interest Earnings -2.86 TOTAL Cash-Payroll xxxx1 1.01						-3.75
TOTAL -8,106.87 Deposit 01/31/2018 Capital One Bond 7.98 Interest Earnings -7.98 TOTAL Capital One Invest 10.05 Interest Earnings -10.05 TOTAL Capital One Invest 10.05 Interest Earnings -10.05 TOTAL Operating Capital 2.86 Interest Earnings -2.86 TOTAL Capital One Invest 10.10				Interface Security S	Service Charge - Wi	
Deposit 01/31/2018 Capital One Bond Interest Earnings 7.98 TOTAL -7.98 Deposit 01/31/2018 Capital One Invest Interest Earnings -10.05 TOTAL -10.05 Deposit 01/31/2018 Operating Capital Interest Earnings -2.86 TOTAL -2.86 Deposit 01/31/2018 Cash-Payroll xxxx1 1.01				Vonage America	Service Charge - Wi	-868.72
TOTAL Interest Earnings -7.98 TOTAL Capital One Invest 10.05 Interest Earnings -10.05 TOTAL Operating Capital 2.86 Interest Earnings -2.86 TOTAL Capital One Invest 10.05 TOTAL Capital One Invest 10.05 Interest Earnings -10.05 TOTAL Capital 2.86 Interest Earnings -2.86 Interest Earnings -2.86 TOTAL Cash-Payroll xxxx1 1.01	TOTAL					-8,106.87
TOTAL	Deposit		01/31/2018		Capital One Bond	7.98
Deposit 01/31/2018 Capital One Invest 10.05 Interest Earnings -10.05 TOTAL -10.05 Deposit 01/31/2018 Operating Capital 2.86 Interest Earnings -2.86 TOTAL -2.86 Deposit 01/31/2018 Cash-Payroll xxxx1 1.01					Interest Earnings	-7.98
TOTAL Interest Earnings -10.05 TOTAL Operating Capital 2.86 Interest Earnings -2.86 Interest Earnings -2.86 TOTAL -2.86 Deposit 01/31/2018 Cash-Payroll xxxx1 1.01	TOTAL					-7.98
TOTAL -10.05 Deposit 01/31/2018 Operating Capital 2.86 Interest Earnings -2.86 TOTAL -2.86 Deposit 01/31/2018 Cash-Payroll xxxx1 1.01	Deposit		01/31/2018		Capital One Invest	10.05
Deposit 01/31/2018 Operating Capital 2.86 Interest Earnings -2.86 TOTAL -2.86 Deposit 01/31/2018 Cash-Payroll xxxx1 1.01					Interest Earnings	-10.05
Interest Earnings	TOTAL					-10.05
TOTAL -2.86 Deposit 01/31/2018 Cash-Payroll xxxx1 1.01	Deposit		01/31/2018		Operating Capital	2.86
Deposit 01/31/2018 Cash-Payroll xxxx1 1.01					Interest Earnings	-2.86
	TOTAL					-2.86
Interest Earnings -1.01	Deposit		01/31/2018		Cash-Payroll xxxx1	1.01
					Interest Earnings	-1.01

Type	Num	Date	Name	Account	Amount
TOTAL		" =			-1.01
Deposit		01/31/2018		JPMorgan Chase B	13.16
				Interest Earnings	-13.16
TOTAL					-13.16
Deposit		01/31/2018		Iberia Bank Debt S	237.21
				Interest Earnings	-237.21
TOTAL					-237.21
Deposit		02/22/2018		Capital One Invest	37,152.76
			Latelco IRS	Service Charge - Wi Miscellaneous Income	-37,144.07 -8.69
TOTAL					-37,152.76
Deposit		02/22/2018		Capital One Invest	11,226.39
			Boomerang Wireles	Service Charge Pre	-27.22
			Cause Based Com	Service Charge - Wi	-3.75
			Sprint Spectrum dba GreatCall Inc	Service Charge - Wi Service Charge - Wi	-6,418.91 -178.75
			TING Inc	Service Charge - Wi	-176.75 -8.75
			Comcast Phone of L	Service Charge - Wi	-668.00
			Interface Security S	Service Charge - Wi	-83.16
			Level 3 Communicat	Service Charge - Wi	-332.50
			East Ascension Tele	Service Charge - Wi	-3,505.35
TOTAL					-11,226.39
Deposit		02/22/2018		Capital One Invest	3,591.84
			Access Point	Service Charge - Wi	-22.50
			AT&T	Service Charge - Wi	-1,798.33
			DeltaComm	Service Charge - Wi	-73.50
			GreenSky.io LLC Hunt Telecommunic	Service Charge - Wi	-105.00 -661.50
			ive Communications	Service Charge - Wi Service Charge - Wi	-001.50 -3.75
			Mitel Cloud Service	Service Charge - Wi	-31.18
			nexVortex	Service Charge - Wi	-3.75
			Nextiva, Inc	Service Charge - Wi	-108.50
			Reserve Telecomm	Service Charge - Wi	-745.47
			TEC of Jackson universal Telcom	Service Charge - Wi Service Charge - Wi	-13.86 -24.50
TOTAL				_	-3,591.84
Deposit		02/27/2018		Capital One Invest	70,857.66
			Bell South	Service Charge - Wi	-12,611.10
			Acadiana Cellular G	Service Charge - Wi	-485.10
			Houma Thibodaux C	Service Charge - Wi	-54,015.81
			Hughes Network Sy	Service Charge - Wi	-5.94
			Globalstar USA LLC	Service Charge - Wi	-13.46
			Louisiana RSA No 7	Service Charge - Wi	-191.81
			I Ulliciana RZA NV 8	Sentice Charge - Mi	-767 76
			Louisiana RSA No 8 New Cingular Wirele	Service Charge - Wi Service Charge - Wi	-262.35 -3 257 10
			New Cingular Wirele Ready Wireless, LLC	Service Charge - Wi Service Charge - Wi Service Charge - Wi	-262.35 -3,257.10 -3.71

Туре	Num	Date	Name	Account	Amount
			republic wireless	Service Charge - Wi	-7.57
TOTAL					-70,857.66
Deposit		02/27/2018		Capital One Invest	11,587.75
			megapath Corporation	Service Charge - Wi	-13.86
			Altaworx LLC	Service Charge - Wi	-142.06
			ACN Communicatio bandwidth.com Inc	Service Charge - Wi Service Charge - Wi	-1.24 -55.44
			Charter Advanced S	Service Charge - Wi	-10,690.76
			Granite Telecommu	Service Charge - Wi	-315.31
			Lafayette MSA LP (Momentum Busines	Service Charge - Wi Service Charge - Wi	-282.15 -17.32
			Momentum Busines	Service Charge - Wi	-6.93
			Spectotel Inc	Service Charge - Wi	-31.50
			Sprint Communicati	Service Charge - Wi	-31.18
TOTAL					-11,587.75
Deposit		02/28/2018		JPMorgan Chase B	18.50
				Interest Earnings	-18.50
TOTAL					-18.50
Deposit		02/28/2018		Capital One Bond	7.77
				Interest Earnings	-7.77
TOTAL					-7.77
Deposit		02/28/2018		Iberia Bank Debt S	224.95
				Interest Earnings	-224.95
TOTAL					-224.95
Deposit		02/28/2018		Capital One Invest	9.99
				Interest Earnings	-9.99
TOTAL					-9.99
Deposit		02/28/2018		Cash-Payroll xxxx1	0.81
				Interest Earnings	-0.81
TOTAL					-0.81
Deposit		02/28/2018		Operating Capital	2.36
				Interest Earnings	-2.36
TOTAL					-2.36
Deposit		03/05/2018		Capital One Invest	3,520.72
			TracFone Wireless, Windstream Corpor	Service Charge - Wi Service Charge - Wi	-1,563.00 -1,957.72
TOTAL			·	-	-3,520.72

Deposit 03/28/2018	Туре	Num	Date	Name	Account	Amount
ACN Communication. Comeast Phone of L Detacomm East Ascension Tele jive Communications Hunt Telecommunic. Lavel 3 Communications Hunt Telecommunic. Lavel 3 Communications Hunt Telecommunic. Lavel 3 Communications Reserve Telecomm universal Telcom wholesale Carrier S 8 Exvice Charge - Wi 1018 Service Charge - Wi 1018 Se	Deposit		03/26/2018		Capital One Invest	6,300.89
Comeast Phone of L. Delata Comm East Ascension Telle East Ascension Telle East Ascension Telle Service Charge = Wi 3,503.				Access Point	Service Charge - Wi	-3.75
DetaComm Service Charge W -7.3,505.55						
East Ascension Telle Service Charge - W -3,505.375 Service Charge - W -3,75 Service Charge - W -3,25 Service Charge - W -3,25 Service Charge - W -3,25 Service Charge - W -3,27 Service Charge - W -7,24 Service Charge - W -7,24 Service Charge - W -1,22 Service Charge - W -2,24 Service Charge - W -2,23 Service Charge - W -2,25 Service Charge - W -2,25 Service Charge - W -2,25 Service Charge - W -2,26						
jive Communications						
Hunt Telecommunic Service Charge - Wi -585.00						•
Level 3 Communicat Service Charge - Wi 322 00				•		
Next/ortex Next/va, Inc Reserve Telecomm Service Charge - Wi -745.47						
Nextiva, Inc Reserve Telecomm universal Telecom wholesale Carrier S Service Charge - Wi 2-45.00 wholesale Carrier S Service Charge - Wi 1-13.75 Service Charge - Wi 1-15.246					•	
Reserve Telecomm						
Wholesale Carrier S Service Charge - Wi -152.46				•		
Service Charge - Wi				universal Telcom	Service Charge - Wi	-24.50
Deposit 03/26/2018 Capital One Invest 290.42				wholesale Carrier S	Service Charge - Wi	-13.75
Deposit 03/26/2018 Capital One Invest 290.42				8x8, Inc	Service Charge - Wi	-152.46
Interface Security S Service Charge - Wi -23.51	TOTAL					-6,300.89
Boomerang Wireles Service Charge - Wi -23.51	Deposit		03/26/2018		Capital One Invest	290.42
Boomerang Wireles Service Charge - Wi -23.51				Interface Security S	Service Charge - Wi	-83 16
Cause Based Com Service Charge - Wi -172.50						
TOTAL GreatCall Inc Service Charge - Wi -172.50 -7.50						
Deposit 03/26/2018 Capital One Invest 47,073.92				GreatCall Inc	•	
Acadiana Cellular G Service Charge - Wi -429.41 Service Charge - Wi -3.46 Service Charge - Wi -420.41 Service Charge - Wi -5.489 Service Charge - Wi -5.489 Service Charge - Wi -5.480 Service Charge - Wi -47,073.92 Service Charge - Wi -47,073.92 Service Charge - Wi -47,073.92 Service Charge - Wi -42,06 Service Charge - Wi -62,37 Service Charge - Wi -42,06 Service Ch				TING Inc	Service Charge - Wi	-7.50
Acadiana Cellular G Dialpad, Inc Globalstar USA LLC Houma Thibodaux C Lafayette MSA LP (Louisiana RSA No 7 Megapath Corporation New Cingular Wireles. Ready Wireless, LLC republic wireless Spectotel Inc Sprint Communicati Sprint Charge - Wi Sprice Charge - Wi Service Charge -	TOTAL					-290.42
Dialpad, Inc Service Charge - Wi -3.46 Globalstar USA LLC Hourna Thibodaux C Service Charge - Wi -38.347.29 Hughes Network Sy Service Charge - Wi -238.347.29 Hughes Network Sy Service Charge - Wi -12.13 Lafayette MSA LP (Service Charge - Wi -12.13 Lafayette MSA No 7 Service Charge - Wi -12.13 Service Charge - Wi -12.13 Service Charge - Wi -12.13 Service Charge - Wi -13.86 Service Charge - Wi -13.86 Service Charge - Wi -2.460.15 Service Charge - Wi -3.71 Service Charge - Wi -3.71 Service Charge - Wi -5.89 Spectotel Inc Service Charge - Wi -5.89 Spectotel Inc Service Charge - Wi -5.13.86 Service Charge - Wi -5.195.02 TEC of Jackson Service Charge - Wi -5.195.02 TEC of Jackson Service Charge - Wi -5.195.02 Service Charge - Wi -5.195.02 Service Charge - Wi -5.195.02 Service Charge - Wi -6.23 Service Charge - Wi -12.324.99 Service Charge - Wi -12.324.99 Service Charge - Wi -6.23 Service Charge - Wi -6.93 Service Charge - Wi -14.85 Service Charge - Wi -14.85 Service Charge - Wi -3.118 Service Charge - Wi -3.	Deposit		03/26/2018		Capital One Invest	47,073.92
Globalstar USA LLC Service Charge - Wi -13.46 Houma Thibodaux C Service Charge - Wi -38,347.29 Hughes Network Sy Service Charge - Wi -12.13 Lafayette MSA LP (Service Charge - Wi -209.14 Louisiana RSA No 7 Service Charge - Wi -215.32 megapath Corporation New Cingular Wirele Service Charge - Wi -215.32 megapath Corporation Service Charge - Wi -2,460.15 Service Charge - Wi -3.71 Ready Wireless Service Charge - Wi -5.89 Spectotel Inc Service Charge - Wi -5.89 Spectotel Inc Service Charge - Wi -5.195.02 TEC of Jackson Service Charge - Wi -13.86 Sprint Communicati Service Charge - Wi -13.86 Service Charge - Wi -12.324.99 Service Charge - Wi -12.324.99 Service Charge - Wi -10.39 Service Charge - Wi				Acadiana Cellular G		-429.41
Houma Thibodaux C Service Charge - Wi -38,347.29 Hughes Network Sy Lafayette MSA LP (Service Charge - Wi -12.13 Lafayette MSA LP (Service Charge - Wi -137.36 Louisiana RSA No 7 Service Charge - Wi -137.36 Louisiana RSA No 8 Service Charge - Wi -137.36 Louisiana RSA No 8 Service Charge - Wi -13.86 New Cingular Wirele Service Charge - Wi -2,460.15 Ready Wireless, LLC Service Charge - Wi -3.71 republic wireless Service Charge - Wi -5.89 Spectotel Inc Service Charge - Wi -5.89 Sprint Communicati Service Charge - Wi -5.195.02 TEC of Jackson Service Charge - Wi -13.86 TOTAL Bell South Service Charge - Wi -13.86 TOTAL Bell South Service Charge - Wi -13.86 TOTAL Capital One Invest 25,635.02 Bell South Service Charge - Wi -12,324.99 Altaworx LLC Service Charge - Wi -12,324.99 Altaworx LLC Service Charge - Wi -12,06.23 Charter Advanced S Service Charge - Wi -62.37 Charter Advanced S Service Charge - Wi -62.37 Mitel Cloud Service Service Charge - Wi -329.17 Mitel Cloud Service Service Charge - Wi -329.17 Mitel Cloud Service Service Charge - Wi -10.39 Momentum Busines Service Charge - Wi -6.93 Service Charge - Wi -10.39 Service Charge - Wi				Dialpad, Inc		-3.46
Hughes Network Sy Service Charge - Wi -12.13 Lafayette MSA LP (Service Charge - Wi -209.14 Louisiana RSA No 7 Service Charge - Wi -215.32 Louisiana RSA No 8 Service Charge - Wi -215.32 megapath Corporation New Cingular Wireles. Ready Wireless, LLC Ready Wireless, LLC republic wireless Service Charge - Wi -3.71 Ready Wireless Service Charge - Wi -5.89 Spectotel Inc Service Charge - Wi -5.195.02 TEC of Jackson Service Charge - Wi -5.195.02 TEC of Jackson Service Charge - Wi -13.86 TOTAL Bell South Service Charge - Wi -13.86 AT&T Service Charge - Wi -12.324.99 Altaworx LLC Service Charge - Wi -12.324.99 Altaworx LLC Service Charge - Wi -2.006.23 Dandwidth.com Inc Charter Advanced S Service Charge - Wi -62.37 Charter Advanced S Service Charge - Wi -62.37 Mittel Cloud Service Momentum Busines Service Charge - Wi -3.29.17 Mitel Cloud Service Momentum Busines Service Charge - Wi -6.93 Momentum Busines Service Charge - Wi -6.93 Momentum Busines Service Charge - Wi -6.93 Service Charge - Wi -14.85 Service Charge - Wi -14.85 Service Charge - Wi -14.85 Service Charge - Wi -3.118						-13.46
Lafayette MSA LP (Service Charge - Wi -209.14						
Louisiana RSA No 7 Louisiana RSA No 7 Louisiana RSA No 8 Service Charge - Wi -137.36 -215.32 megapath Corporation New Cingular Wirele Service Charge - Wi -2.460.15 Ready Wireless, LLC republic wireless Service Charge - Wi -3.71 -3.71 Service Charge - Wi -5.89 Spectotel Inc Service Charge - Wi -5.89 Spectotel Inc Service Charge - Wi -5.195.02 TEC of Jackson Service Charge - Wi -5.195.02 TEC of Jackson Service Charge - Wi -13.86 Service Charge - Wi -12.324.99 Service Charge - Wi						
Louisiana RSA No 8 megapath Corporation New Cingular Wirele Service Charge - Wi -13.86 Service Charge - Wi -2,460.15 Ready Wireless, LLC Service Charge - Wi -3.71 republic wireless Service Charge - Wi -3.71 republic wireless Service Charge - Wi -3.71 Service Charge - Wi -13.86 Service Charge - Wi -10.70 Service Charge - Wi -10.70 Servic				•		
Mew Cingular Wirele Service Charge - Wi -13.86 Service Charge - Wi -2,460.15 Service Charge - Wi -2,460.15 Service Charge - Wi -3.71 Service Charge - Wi -5.89 Spectotel Inc Service Charge - Wi -5.89 Spectotel Inc Service Charge - Wi -5.195.02 TEC of Jackson Service Charge - Wi -5,195.02 TEC of Jackson Service Charge - Wi -13.86 Service Charge - Wi -10.39 Service Charge - Wi -14.85 Service Charge - Wi -31.18 Servic						
New Cingular Wirele Ready Wireless, LLC Ready Wireless, LLC Ready Wireless, LLC Ready Wireless, LLC Republic wireless Service Charge - Wi -3.71 -5.89 Spectotel Inc Service Charge - Wi -5.89 Spectotel Inc Service Charge - Wi -5.195.02 TEC of Jackson Service Charge - Wi -5.195.02 TEC of Jackson Service Charge - Wi -13.86 -13.86 TOTAL Technique Te						
Ready Wireless, LLC republic wireless Service Charge - Wi -3.71						
Total				•		-,
Spectotel Inc Service Charge - Wi -13.86						
Sprint Communicati Service Charge - Wi -5,195.02						
TEC of Jackson Service Charge - Wi13.86 TOTAL -47,073.92 Deposit 03/26/2018 Capital One Invest 25,635.02 Bell South Service Charge - Wi12,324.99 Altaworx LLC Service Charge - Wi142.06 AT&T Service Charge - Wi2,006.23 bandwidth.com Inc Service Charge - Wi62.37 Charter Advanced S Service Charge - Wi62.37 Charter Advanced S Service Charge - Wi329.17 Mitel Cloud Service Service Charge - Wi329.17 Mitel Cloud Service Service Charge - Wi6.93 Momentum Busines Service Charge - Wi6.93 Momentum Busines Service Charge - Wi31.18						
Deposit 03/26/2018 Capital One Invest 25,635.02						•
Bell South Service Charge - Wi12,324.99 Altaworx LLC Service Charge - Wi142.06 AT&T Service Charge - Wi2,006.23 bandwidth.com Inc Service Charge - Wi62.37 Charter Advanced S Service Charge - Wi10,706.85 Granite Telecommu Service Charge - Wi329.17 Mitel Cloud Service Service Charge - Wi10.39 Momentum Busines Service Charge - Wi6.93 Momentum Busines Service Charge - Wi14.85 Sprint Communicati Service Charge - Wi31.18	TOTAL					-47,073.92
Altaworx LLC AT&T Service Charge - Wi Service Charge - Wi2,006.23 bandwidth.com Inc Charter Advanced S Service Charge - Wi Service Charge - Wi Service Charge - Wi62.37 Charter Advanced S Service Charge - Wi Service Charge - Wi Service Charge - Wi10,706.85 Granite Telecommu Service Charge - Wi Service Charge - Wi10.39 Momentum Busines Service Charge - Wi6.93 Momentum Busines Service Charge - Wi14.85 Sprint Communicati Service Charge - Wi31.18	Deposit		03/26/2018		Capital One Invest	25,635.02
AT&T Service Charge - Wi2,006.23 bandwidth.com Inc Service Charge - Wi62.37 Charter Advanced S Service Charge - Wi10,706.85 Granite Telecommu Service Charge - Wi329.17 Mitel Cloud Service Service Charge - Wi10.39 Momentum Busines Service Charge - Wi6.93 Momentum Busines Service Charge - Wi14.85 Sprint Communicati Service Charge - Wi31.18					-	
bandwidth.com Inc Charter Advanced S Granite Telecommu Mitel Cloud Service Momentum Busines Momentum Busines Sprvice Charge - Wi Service Charge - Wi Service Charge - Wi Service Charge - Wi10.39 Service Charge - Wi10.39 Service Charge - Wi Service Charge - Wi14.85 Sprint Communicati Service Charge - Wi14.85						
Charter Advanced S Granite Telecommu Service Charge - Wi Service Charge - Wi Service Charge - Wi329.17 Mitel Cloud Service Service Charge - Wi Service Charge - Wi10.39 Momentum Busines Service Charge - Wi Service Charge - Wi14.85 Sprint Communicati Service Charge - Wi14.85						
Granite Telecommu Service Charge - Wi329.17 Mitel Cloud Service Service Charge - Wi10.39 Momentum Busines Service Charge - Wi6.93 Momentum Busines Service Charge - Wi14.85 Sprint Communicati Service Charge - Wi31.18						
Mitel Cloud Service Service Charge - Wi10.39 Momentum Busines Service Charge - Wi6.93 Momentum Busines Service Charge - Wi14.85 Sprint Communicati Service Charge - Wi31.18					•	
Momentum Busines Service Charge - Wi6.93 Momentum Busines Service Charge - Wi14.85 Sprint Communicati Service Charge - Wi31.18						
Momentum Busines Service Charge - Wi14.85 Sprint Communicati Service Charge - Wi31.18						
Sprint Communicati Service Charge - Wi31.18						
TOTAL -25,635.02						
	TOTAL					-25,635.02

Date	Number	Payee	Account	Memo	Payment	С	Deposit	Balance
01/04/2018	8003	Valerie Adams	Travel and training		305.00	x		107,577.14
01/04/2018	8004	Pitre, Kissy	Travel and training		305.00			107,272.14
01/04/2018	8005	Verizon Wireless Ph	Telephone Service Cha		268.52			107,003.62
01/09/2018			Cash-Payroll xxxx1372	Funds Transfer	25,415.55			81,588.07
01/11/2018	8006	TriParish.net	Building expense/Rental	114284	1,240.04			80,348.03
01/11/2018	8007	Callais Office Furnit	Oper/Clean supply	0168328;0168	1,927.19	X		78,420.84
01/11/2018	8008	Bayou Office Machin	Building expense/Rental		46.61	X		78,374.23
01/11/2018	8009	Vision Communicati	Telephone Service Cha		2,570.87	X		75,803.36
01/11/2018	8010	Voiance	Professional Fees		25.20	X		75,778.16
01/11/2018	8011	Just Do It	Building expense/Rental		460.00	X		75,318.16
01/11/2018	8012	Kentwood Spring W	Rental Equipment		149.69	X		75,168.47
01/11/2018	8013	West Safety Solution	Building expense/Rental	205436	3,163.05	X		72,005.42
01/11/2018	8014	zuercher Technologie	Capital expenditures	PA0000650	64,407.30	X		7,598.12
01/11/2018	8015	Fanguy Bros. Wholes	Oper/Clean supply		48.17	X		7,549.95
01/11/2018	8016	AT&T	Telephone Service Cha		220.86	X		7,329.09
01/16/2018			Oper/Clean supply	Service Charge	642.03	X		6,687.06
01/17/2018	8022	Personnel Concepts	Memberships/dues/sub	25P7381249	709.85	X		5,977.21
01/18/2018	8017	West Safety Solution	Telephone Service Cha	5036322	2,400.00	X		3,577.21
01/18/2018	8018	Lafourche Parish Wa	Building expense/Rental		19.50	X		3,557.71
01/18/2018	8019	South Coast Gas Co I	Building expense/Rental		23.63	X		3,534.08
01/18/2018	8020	Callais Office Furnit	Oper/Clean supply		129.00	X		3,405.08
01/22/2018	8023	AT&T	Telephone Service Cha		693.57	X		2,711.51
01/22/2018	8024	Wal-Mart	Oper/Clean supply		1,678.35	X		1,033.16
01/22/2018	8025	Valerie Adams	Travel and training		27.66	X		1,005.50
01/22/2018	8026	Kissy Pitre e(expenses)	Travel and training		30.35	X		975.15
01/22/2018			Capital One Invest xxx	Funds Transfer		X	55,000.00	55,975.15
01/22/2018			Cash-Payroll xxxx1372	Funds Transfer	26,648.64	X		29,326.51
01/22/2018			Capital One Invest xxx	Funds Transfer		X	10,000.00	39,326.51
01/22/2018			Capital One Bond Sink	Funds Transfer	21,825.00	X		17,501.51
01/25/2018	8027	AT&T	Telephone Service Cha		10,099.86	X		7,401.65
01/25/2018	8028	Katie Zeringue	Oper/Clean supply	Target Bins	162.78	X		7,238.87
01/25/2018	8029	BlueCross BlueShiel	Health insurance		9,648.69	X		-2,409.82
01/25/2018	8030	Fanguy Bros. Wholes	Oper/Clean supply		96.34	X		-2,506.16
01/25/2018	8031	SimplexGrinnell	Building expense/Rental	84374320 / cus	1,987.10	X		-4,493.26
01/25/2018	8032	Fred Pryor Seminars	Travel and training	20-26730095	398.00	X		-4,891.26
01/25/2018	8033	Katie Zeringue	Travel and training	nena 200013014	400.00	X		-5,291.26
01/25/2018	8034	Dearborn National	Health insurance		609.68	X		-5,900.94
01/25/2018	AJE 71AR	Progressive Business	Memberships/dues/sub	Reverse of GJE		X	39.95	-5,860.99
01/25/2018			Capital One Invest xxx	Funds Transfer		X	50,000.00	44,139.01
01/31/2018			Interest Earnings	Interest		X	2.86	44,141.87

Date	Number	Payee	Account	Memo	Payment	C	Deposit	Balance
01/31/2018	8036	SimplexGrinnell	Maintenance Contracts	VOID: 84374320		x		44,141.87
01/31/2018	8037	Callais Office Furnit	Oper/Clean supply	VOID. 84374320	17.50			44,124.37
01/31/2018		Entergy Louisiana LLC	Building expense/Rental		5,060.34			39,064.03
01/31/2018	8039	•	Gas/Mile/Auto Mainte	•	28.56			39,035.47
	8040	Gary Foret Todd Terrebonne	Professional Fees	180047	540.00			38,495.47
01/31/2018				100047		^		
01/31/2018	8052	AT&T	Telephone Service Cha	202507	673.15 50.88	v		37,822.32
01/31/2018		Bayou Office Machin	Building expense/Rental	383596		Χ		37,771.44
01/31/2018		Computer Sales & Se	Equipment maintenance	85797	95.00	37		37,676.44
01/31/2018		Callais Office Furnit	Capital expenditures	0168846	569.51			37,106.93
01/31/2018		Callais Office Furnit	Oper/Clean supply	0169166-02	9.46			37,097.47
01/31/2018		Cummins Mid-South	Equipment maintenance		1,498.83			35,598.64
01/31/2018		Daily Comet	Advertising	532980	33.00			35,565.64
01/31/2018		Lajaunie's Pest Control	Building expense/Rental	62205	120.00			35,445.64
01/31/2018	8060	Language Line	Professional Fees	4253951	30.45			35,415.19
01/31/2018	8061	TriParish.net	Miscellaneous	114644	5.00	X		35,410.19
01/31/2018	8062	South Coast Gas Co I	Building expense/Rental		32.08	X		35,378.11
01/31/2018	8063	Lafourche Parish Wa	Building expense/Rental		18.76	X		35,359.35
01/31/2018	8064	Promos 911 Inc	Public Education	7386	774.84	X		34,584.51
01/31/2018	8065	Bourgeois Bennett, L	Accounting/Auditing F	149226	10,000.00			24,584.51
01/31/2018	8066	BlueCross BlueShiel	Health insurance		9,648.69	X		14,935.82
01/31/2018	8067	West Safety Solution	Telephone Service Cha	2062026	3,163.05	X		11,772.77
01/31/2018	8068	Wal-Mart	Oper/Clean supply		171.40	X		11,601.37
02/05/2018	8041	West Safety Solution	Telephone Service Cha	164857	20,184.22	X		-8,582.85
02/05/2018	8042	Verizon Wireless Ph	Telephone Service Cha		260.05	X		-8,842.90
02/05/2018	8043	West Safety Solution	Telephone Service Cha	205561	3,163.05	X		-12,005.95
02/05/2018	8044	Raceland Postmaster	Postage and Freight		100.00	X		-12,105.95
02/05/2018	8045	Vision Communicati	Telephone Service Cha		2,570.87	X		-14,676.82
02/05/2018	8046	Callais Office Furnit	Oper/Clean supply	016885	13.58	X		-14,690.40
02/05/2018	8047	Kentwood Spring W	Rental Equipment		10.99	X		-14,701.39
02/05/2018	8048	All Star Electric Inc	Equipment maintenance	2431018	285.00	X		-14,986.39
02/07/2018	8049	AT&T	Telephone Service Cha	0592412474001	627.96	X		-15,614.35
02/07/2018	8050	AT&T Uverse	Building expense/Rental		220.76			-15,835.11
02/07/2018	8051	Callais Office Furnit	Oper/Clean supply	169166	44.23	Х		-15,879.34
02/08/2018			Capital One Invest xxx	Funds Transfer		x	50,000.00	34,120.66
02/08/2018			Cash-Payroll xxxx1372	Funds Transfer	25,496.31		,	8,624.35
02/26/2018			Capital One Invest xxx	Funds Transfer	, -	X	50,000.00	58,624.35
02/26/2018			Cash-Payroll xxxx1372	Funds Transfer	25,974.57		· · · · · · ·	32,649.78
02/26/2018			Capital One Bond Sink	Funds Transfer	21,825.00			10,824.78
02/27/2018	8069	AT&T	Telephone Service Cha		10,094.86	-		729.92
02/27/2018	8070	Dearborn National Li	Health insurance	F014041	609.68			120.24
					307.00			120,24

Date	Number	Payee	Account	Memo	Payment	С	Deposit	Balance
02/27/2018	8071	Katie Zeringue	Oper/Clean supply	OR 003402252	1,114.92	x		-994.68
02/27/2018	8072	Entergy Louisiana LLC	Building expense/Rental	011 000 10 <u>2</u> 20	4,635.50			-5,630.18
02/27/2018	8073	Callais Office Furnit	Oper/Clean supply	0169503	342.27			-5,972.45
02/27/2018	7-1-		Capital One Invest xxx	Funds Transfer		х	50,000.00	44,027.55
02/28/2018			Interest Earnings	Interest		Х	2.36	44,029.91
03/01/2018	8074	Valerie Adams	Travel and training	Reimb NENA	1,604.79			42,425.12
03/01/2018	8075	Katie Zeringue	Travel and training	Reimb NENA	1,604.79			40,820.33
03/01/2018	8076	Callais Office Furnit	Oper/Clean supply	0169503	22.62			40,797.71
03/01/2018	8077	Computer Sales & Se	Equipment maintenance	85893	95.00			40,702.71
03/01/2018	8078	Fanguy Bros. Wholes	Oper/Clean supply		360.05			40,342.66
03/05/2018	8079	Katie Zeringue	Oper/Clean supply	reimburse rene	1,220.00			39,122.66
03/05/2018	8080	Kentwood Spring W	Rental Equipment		142.59			38,980.07
03/05/2018	8081	Raceland Postmaster	Rental Equipment	Box 1157	72.00			38,908.07
03/05/2018	8082	Amko Fence & Steel	Building expense/Rental		35.00			38,873.07
03/05/2018		CareerTrack	-split-	Registration 6	834.00			38,039.07
03/07/2018			Cash-Payroll xxxx1372	Funds Transfer	25,165.22			12,873.85
03/07/2018			Capital One Invest xxx	Funds Transfer	·		50,000.00	62,873.85
03/13/2018	8084	Vertiv Services Inc	Equipment maintenance	57535574	8,087.55		·	54,786.30
03/13/2018	8085	AT&T Uverse	Building expense/Rental		220.86			54,565.44
03/13/2018	8086	Computer Sales & Se	Equipment maintenance	85969	60.00			54,505.44
03/13/2018	8087	Callais Office Furnit	Oper/Clean supply	0169814	91.42			54,414.02
03/13/2018	8088	Just Do It	Building expense/Rental	Inv 3183; 3198	870.00			53,544.02
03/13/2018	8089	Language Line	Professional Fees	,	66.70			53,477.32
03/13/2018	8090	SimplexGrinnell	Equipment maintenance	20083398	1,626.05			51,851.27
03/13/2018	8091	South Coast Gas Co I	Building expense/Rental		26.86			51,824.41
03/13/2018	8092	Verizon Wireless Ph	Telephone Service Cha		260.20			51,564.21
03/13/2018	8093	Vision Communicati	Telephone Service Cha		2,570.87			48,993.34
03/13/2018	8094	Voiance	Professional Fees		22.05			48,971.29
03/13/2018	8095	West Safety Solution	Equipment maintenance	inv 5968014	2,400.00			46,571.29
03/21/2018		·	Cash-Payroll xxxx1372	Funds Transfer	24,920.26			21,651.03
03/21/2018			Capital One Invest xxx	Funds Transfer			50,000.00	71,651.03
03/21/2018			Capital One Bond Sink	Funds Transfer	21,825.00			49,826.03
03/26/2018	8096	BlueCross BlueShiel	Health insurance		9,648.69			40,177.34
03/26/2018	8097	AT&T	Telephone Service Cha		648.25			39,529.09
03/26/2018	8098	Lafourche Parish Wa	Building expense/Rental		16.57			39,512.52
03/26/2018	8099	Callais Office Furnit	Oper/Clean supply		121.56			39,390.96
03/26/2018	8100	Computer Sales & Se	Equipment maintenance	86018	237.50			39,153.46
03/26/2018	8101	Wal-Mart	Oper/Clean supply		82.00			39,071.46
03/26/2018	8102	Fanguy Bros. Wholes	• • •	423101	48.66			39,022.80
03/26/2018	8103	Lajaunie's Pest Control		63741	120.00			38,902.80
								,

Lafourche Parish Communications District

Date	Number	Payee	Account	Memo	Payment C	Deposit	Balance
03/26/2018	8104	Bayou Office Machin	Building expense/Rental		37.52		38,865.28
03/26/2018	8105	AT&T	Telephone Service Cha		10,094.70		28,770.58
03/26/2018	8106	Bourgeois Bennett, L	Accounting/Auditing F	149457	3,000.00		25,770.58
03/26/2018	8107	Dearborn National Li	Health insurance	F014041	609.68		25,160.90
03/26/2018	8109	West Safety Solution	Equipment maintenance		3,163.05		21,997.85
03/26/2018	8110	Computer Sales & Se	Capital expenditures	86039	2,979.00		19,018.85
03/26/2018	8111	West Safety Solution	Equipment maintenance	5968014	2,400.00		16,618.85
03/29/2018			Capital One Invest xxx	Funds Transfer		50,000.00	66,618.85

IT WAS MOVED BYSECONDED BYBE ADOPTED:	_ THAT THE FOLLOWING RESOLUTION					
RESOLUTION NO. 2018-4-01						
A RESOLUTION TO NAME AND ACCEPT NEW CHANGES FOR THE PURPOSE OF 911 EMERGENCY S						
SECTION I.						
BE IT RESOLVED, that in accordance with Ordinance No. 2179 of the Lafourche Parish Council, the following street names be added and/or changed, effective <u>April 5, 2018</u> in order to more clearly identify certain streets within Lafourche Parish to accommodate the implementation of the Enhanced 911 Telephone System:						
FROM	TO					
Proposed Public Street Origin: 2562 Talbot Avenue Thibodaux Ward 1 ESN 036 Requesting party: Henry Scott Address range 100-399	Colony Station					
Proposed Public Street Origin: 2568 Talbot Avenue Thibodaux Ward 1 ESN 036 Requesting party: Henry Scott Address range 100-399	Shadow Pointe					

BE IT RESOLVED that a copy of the Resolution be sent to the Lafourche Parish Planning Department for review and issuance of a Letter of No Objection. Upon issuance, the Letter of No Objection will be forwarded to the Lafourche Parish Communications District at P. O. Box 1157, Raceland, LA 70394, Attn: Katie Zeringue, 911 Administrator.

SECTION III

BE IT FURTHER RESOLVED, That the Parish Administration be directed to purchase and install the proper street signs on the appropriate streets.

SECTION IV

If any word, clause, phrase, section or other portions of this Resolution shall be declared null, void, invalid, illegal, or unconstitutional, the remaining words, clauses, phrases, sections and other portions of this Resolution shall remain in full force and effect, the provisions of this Resolution hereby being declared to be severable.

SECTION V

This Resolution shall be published in the Official Journal of the Lafourche Parish Council in the manner provided by law.

SECTION VI

This Resolution, having been submitted in writing, was then submitted to an official vote as follows:

YEAS: 0

NAYS: 0

ABSENT: 0

VACANT: 0

and the Resolution was declared adopted on this 5th day of April 2018.

I, Deborah Gautreaux, Secretary do hereby certify that the above and foregoing is a true and correct copy of a Resolution adopted by the Lafourche Parish Communications District at a meeting held on the 5th day of April 2018 at which meeting a quorum was present and voted and that said Resolution is now in full force and effect.

WITNESS MY HAND AND SIGNATURE, this 5th day of July 2018.

Deborah Gautreaux, Secretary / Treasurer



NG9-1-1 GIS Data Readiness Services

Prepared for

Lafourche Parish Communication District

West Safety Services
Quote Number 23750 Ver. 1

January 9, 2018

we connect. we deliver.



Copyright and Trademark Notice

© 2018 West Safety Services, Inc.

All rights reserved.

West® and the logo forms of the West are trademarks and/or service marks of West Corporation in the United States, other countries, or both and may be registered therein. All trademarks used herein are the property of their respective owners.

Corporate Ownership

Requests for proposals may be fulfilled by West Safety Services, Inc., West Safety Solutions Corp., or West Safety Services Canada, Inc.

Non-Disclosure

The information contained in this document and provided to the Customer by West Safety Services is West Safety Services Corporate Confidential in its entirety. This designation restricts the disclosure to a third party of any information herein and other terms and conditions under the terms of a Non-Disclosure Agreement between West Safety Services and the Customer, if applicable.

Open Records Act Request

Customer will immediately advise West Safety Services in writing of any Open Records Act requests as it may relate to this proposal or any information contained herein.

Evaluation Purposes Only

West Safety Services' evaluation herein is based on its 9-1-1 knowledge and expertise, but is dependent upon information provided to West Safety Services on behalf of the Customer. As such, the information contained herein is intended for Customer evaluation purposes only.

we connect. we deliver.



January 9, 2018

Katie Zeringue Administrator Lafourche Parish Communication District

Dear Ms. Zeringue,

Over the past 25 years, West Safety Services ("West") has provided a broad range of Geographic Information Systems (GIS) data management products and services to over one thousand GIS departments and public safety agencies across the U.S. and we are pleased to present the enclosed quote for NG9-1-1 GIS Data Readiness Services.

West is committed to the success of each and every one of our clients, and we strive to not only meet but exceed your expectations. We offer a comprehensive suite of GIS data management tools and services specifically developed to facilitate the preparation and management of GIS data used in Next Generation 9-1-1 systems. We can help you answer the challenges of i3 location validation, routing, service identification and emergency map display. West stands ready to deliver state of the art GIS solutions through customer-focused experience and advanced systems that integrate all aspects of NG9-1-1 including GIS data management, call routing and automated transitional services that ensure MSAG, ALI and GIS data are synchronized and current.

We would be pleased to provide a list of outstanding references and encourage you to contact past and current customers about their experience with our products and services. Please do not hesitate to contact me if you have any questions about this quote or would like to learn more about how West's state-of-the-art GIS Solutions can benefit your agency.

Sincerely,

Bob Eckenrod

Account Executive Southeastern Sales Safety Services

931-607-1953

beckenrod@west.com

SERVICE DESCRIPTION

NG9-1-1 GIS Data Readiness Assessment, Analysis, and Recommendations Report

This service provides a comprehensive analysis of the GIS Authorities' existing GIS and 9-1-1 data (MSAG and ALI) in preparation for migration to NG9-1-1 systems. An in-depth analysis is performed on those GIS data layers necessary for NG9-1-1, followed by detailed reports of findings as well as recommended next steps to help achieve i3 GIS data readiness. After West Safety Services (West) presents the report findings and recommendations, the jurisdiction has the choice to manage the data themselves or commission the support of West.

Lafourche Parish Communication District Responsibilities

Lafourche Parish Communication District will be required to provide West with GIS and 9-1-1 data in order for West to perform the quoted GIS Data analysis.

Required GIS and 9-1-1 Data:

- Road centerline & MSAG community boundaries OR road centerline with left/right MSAG community attribution
- ALI and MSAG databases for the geographic area covered by each GIS Database
 - ALI database records must contain addressing elements and ESN (note: personal information such as phone number or name is needed)
 - MSAG database in NENA 2.1 format (preferred)

Preferred GIS Data:

- Site structure address points
- Emergency response boundaries (law, fire, EMS, ESZ/ESN, Authoritative, PSAP)

West Safety Services Responsibilities

West will perform the data analysis and assessment, develop detailed reports of findings and communicate these findings and recommendations to Lafourche Parish Communication District.

PRICING

NG9-1-1 GIS Data Readiness - Assessment, Analysis, and Recommendations Report

West Safety Services, Inc. ("West") is pleased to present Lafourche Parish Communication District with pricing and solution configuration for NG9-1-1 GIS Data Readiness Services.

Model	Description	Qty	List Price	Selling Price	Subtotal
GIS-MA-NG	NG9-1-1 GIS Data Readiness Assessment, Analysis, and Recommendations Report	1	\$5,000	\$5,000	\$5,000
				Total	\$5,000

ACCEPTANCE

Acceptance of this Service will occur on the earliest of the following events (1) Lafourche Parish Communication District provides written notice of acceptance; (2) the Service is used, or capable of being used, by Lafourche Parish Communication District, or (3) three calendar days pass after West's delivery of Service completion without receipt of a Lafourche Parish Communication District notice of material defect.

TERMS AND CONDITIONS

The terms and conditions available at https://www.west.com/legal-privacy/terms/#call-handling will apply to this Quote, unless the parties have entered into a separate mutually executed agreement, or Customer is purchasing under a cooperative purchasing agreement. The terms of this Quote will govern any conflict with the above-mentioned terms, and Customer's issuance of a purchase order for any or all of the items described in this Quote will constitute acknowledgement and acceptance of such terms. No additional terms in Customer's purchase order will apply. This document contains confidential and proprietary information owned by Intrado Inc. or its affiliates, and such information may not be used or disclosed by any person without prior written consent.

Pricing All prices are in U.S. Funds.

Taxes, if applicable, are extra unless specified in the quote

Payment Net 45 Days

Delivery To Be Determined

Validity Quote is valid for 120 days

ORDER INSTRUCTIONS

Purchase Order Submission to West

Please include quote number and customer EIN / Tax Identification Number on Purchase Order Please submit Purchase Orders including the products and services to be purchased to:

Vendor West Safety Services, Inc.

1601 Dry Creek Drive Longmont, CO 80503

Email <u>ordermanagement.safetyservices@west.com</u>

ACCEPTED AND AGRE	ED
Total Purchase Amount:	
Customer Entity Name:	
Customer must initial one	of the following:
quote. Custo	purchase order is required to pay any invoice relating to this omer acknowledges that West will not ship any equipment or commence any services, until it has received customer's ng purchase order.
	purchase order is NOT required to pay any invoice relating to this signature above authorizes West to ship, provide services, and omer.

To learn more about West's end-to-end Next Generation 9-1-1 GIS solutions, please visit https://www.west.com/safety-services/public-safety/gis/

Best regards,

West Safety Services GIS Services Division

Call Volume per Month



From:

01/01/2018 00:00:00


To: 01/31/2018 23:59:59

PSAP:

PowerLocate, Undefined

Line Group/Pool: LG - 9-1-1, LG - Admin, LG - Intercom, LG - POTS, LP - AdminM

Number of Calls: 5,869



<u>Month</u>	Number of Calls	Percentage (%)	Cumulative (%)
2018 - January	5,869	100.00	100.00
	5,869	100.00	

Call Volume per Month

From: PSAP:


Line Group/Pool:

01/01/2018 00:00:00 PowerLocate, Undefined

LG - 9-1-1

o: 01/31/2018 23:59:59

Number of Calls: 3,213



Month	Number of Calls	Percentage (%)	Cumulative (%)
2018 - January	3,213	100.00	100.00
	3,213	100.00	

Lafourche Parish Communications District

Call Volume per Month

From: PSAP: 01/01/2018 00:00:00

PowerLocate, Undefined


Line Group/Pool: LG - 9-1-1

Class of Service:

VOIP, WPH1, WPH2, WRLS

01/31/2018 23:59:59

Number of Calls: 2,752



Month	Number of Calls	Percentage (%)	Cumulative (%)
2018 - January	2,752	100.00	100.00
	2,752	100.00	

Call Volume per Month

From: PSAP:

01/01/2018 00:00:00

Line Group/Pool:


PowerLocate, Undefined LG - 9-1-1

Class of Service:

VOIP

To: 01/31/2018 23:59:59

Number of Calls: 37



<u>Month</u>	Number of Calls	Percentage (%)	Cumulative (%)
2018 - January	37	100.00	100.00
	37	100.00	


Call Volume per Month

From: PSAP:

01/01/2018 00:00:00 PowerLocate, Undefined

Line Group/Pool: Class of Service: LG - 9-1-1 WPH1 To: 01/31/2018 23:59:59

Number of Calls: 643



Month	Number of Calls	Percentage (%)	Cumulative (%)
2018 - January	643	100.00	100.00
	643	100.00	

Call Volume per Month

From: PSAP:

01/01/2018 00:00:00

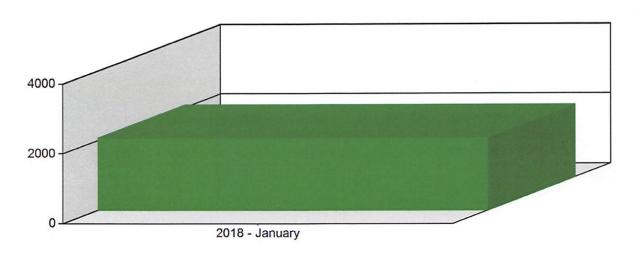
Line Group/Pool: Class of Service:

PowerLocate, Undefined LG - 9-1-1

WPH2

To: 01/31/2018 23:59:59

Number of Calls: 2,072



Month	Number of Calls	Percentage (%)	Cumulative (%)
2018 - January	2,072	100.00	100.00
	2,072	100.00	



Call Transfer Volume per Agency

From:

01/01/2018 00:00:00

01/31/2018 23:59:59

PSAP:

PowerLocate, Undefined

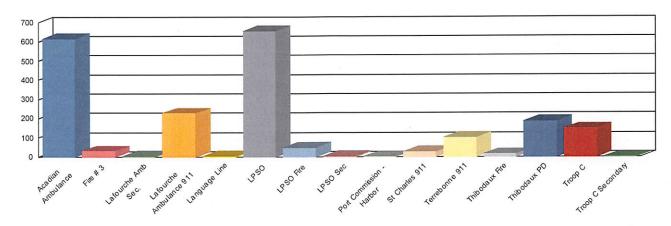
Agency:

Acadian Ambulance, Fire # 3, Fire # 3 - Sec., Lafourche Amb Sec., Lafourche Ambulance 911, Language Line, LPSO, LPSO Fire, LPSO Sec, Port Commission - Harbor, SO Fire, St Charles 911, Terrebonne 911, Thibodaux Fire, Thibodaux Fire SEC, Thibodaux PD, Thibodaux PD SEC,

Troop C, Troop C Secondary, Voiance

To:

Number of Transfers: 2,068



Agency	Number of Calls	Transferred	Percentage (%)
Acadian Ambulance	604	614	29.69
Fire # 3	30	31	1.50
Lafourche Amb Sec.	3	3	0.15
Lafourche Ambulance 911	219	228	11.03
Language Line	3	3	0.15
LPSO	650	655	31.67
LPSO Fire	48	48	2.32
LPSO Sec	2	2	0.10
Port Commission - Harbor	1	1	0.05
St Charles 911	26	28	1.35
Terrebonne 911	100	104	5.03
Thibodaux Fire	16	16	0.77
Thibodaux PD	184	185	8.95
Troop C	147	149	7.21
Troop C Secondary	1	1	0.05
		2,068	

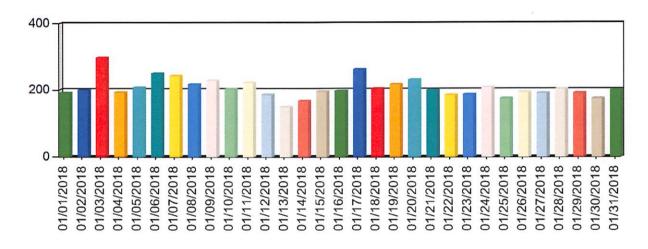
Lafourche Parish Communications District E-911

Call Volume per Day

From: PSAP:

01/01/2018 00:00:00 PowerLocate, Undefined To: 01/31/2018 23:59:59

Number of Calls: 6,343



Day	Number of Calls	Percentage (%)	Cumulative (%)
01/01/2018	190	3.00	3.00
01/02/2018	199	3.14	6.13
01/03/2018	296	4.67	10.80
01/04/2018	192	3.03	13.83
01/05/2018	207	3.26	17.09
01/06/2018	249	3.93	21.02
01/07/2018	242	3.82	24.83
01/08/2018	216	3.41	28.24
01/09/2018	228	3.59	31.83
01/10/2018	202	3.18	35.01
01/11/2018	222	3.50	38.51
01/12/2018	185	2.92	41.43
01/13/2018	149	2.35	43.78
01/14/2018	166	2.62	46.40
01/15/2018	195	3.07	49.47
01/16/2018	196	3.09	52.56
01/17/2018	261	4.11	56.68
01/18/2018	203	3.20	59.88
01/19/2018	216	3.41	63.28

Page 1 of 2

Generated on: 02/01/2018 13:33:47

Day	Number of Calls	Percentage (%)	Cumulative (%)
01/20/2018	230	3.63	66.91
01/21/2018	199	3.14	70.05
01/22/2018	184	2.90	72.95
01/23/2018	186	2.93	75.88
01/24/2018	208	3.28	79.16
01/25/2018	174	2.74	81.90
01/26/2018	193	3.04	84.94
01/27/2018	190	3.00	87.94
01/28/2018	202	3.18	91.12
01/29/2018	190	3.00	94.12
01/30/2018	174	2.74	96.86
01/31/2018	199	3.14	100.00
	6,343	100.00	

Call Volume per Month


From: PSAP:

02/01/2018 00:00:00 PowerLocate, Undefined To: 02/28/2018 23:59:59

Line Group/Pool:

LG - 9-1-1, LG - Admin, LG - Intercom, LG - POTS, LP - AdminM

Number of Calls: 5,453



Month	Number of Calls	Percentage (%)	Cumulative (%)
2018 - February	5,453	100.00	100.00
	5,453	100.00	

Call Volume per Month

From: PSAP:


02/01/2018 00:00:00 PowerLocate, Undefined

Line Group/Pool:

LG - 9-1-1

To: 02/28/2018 23:59:59

Number of Calls: 3,028



Month	Number of Calls	Percentage (%)	Cumulative (%)
2018 - February	3,028	100.00	100.00
	3,028	100.00	

Call Volume per Month


From: PSAP: 02/01/2018 00:00:00

PowerLocate, Undefined LG - 9-1-1

Line Group/Pool:

Class of Service: VOIP, WPH1, WPH2, WRLS

To: 02/28/2018 23:59:59




Month	Number of Calls	Percentage (%)	Cumulative (%)
2018 - February	2,620	100.00	100.00
	2.620	100.00	

Call Volume per Month

From: PSAP:

02/01/2018 00:00:00 PowerLocate, Undefined

Line Group/Pool: Class of Service: LG - 9-1-1 WPH2 Γο: 02/28/2018 23:59:59



Month	Number of Calls	Percentage (%)	Cumulative (%)
2018 - February	1,931	100.00	100.00
	1,931	100.00	

Call Volume per Month

From: PSAP:

02/01/2018 00:00:00


Line Group/Pool:

PowerLocate, Undefined LG - 9-1-1

Class of Service:

WPH1

To: 02/28/2018 23:59:59



Month	Number of Calls	Percentage (%)	Cumulative (%)
2018 - February	655	100.00	100.00
	655	100.00	


Call Volume per Month

From: PSAP:

02/01/2018 00:00:00 PowerLocate, Undefined

Line Group/Pool: Class of Service:

LG - 9-1-1 VOIP To: 02/28/2018 23:59:59



Month	Number of Calls	Percentage (%)	Cumulative (%)
2018 - February	34	100.00	100.00
	34	100.00	



Call Transfer Volume per Agency

From:

02/01/2018 00:00:00

02/28/2018 23:59:59

PSAP:

PowerLocate, Undefined

Agency:

Acadian Ambulance, Acadian Ambulance Secondary, Fire # 3, Fire # 3 - Sec., Lafourche Amb Sec., Lafourche Ambulance 911, Language Line, LPSO, LPSO Fire, Port Commission - Harbor, SO Fire, St Charles 911, St James - C, Terrebonne 911, Thibodaux Fire, Thibodaux Fire SEC,

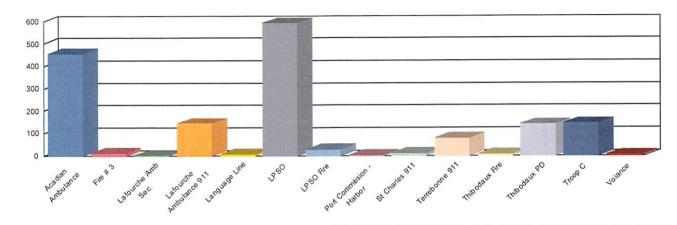
Thibodaux PD, Thibodaux PD SEC, Troop C, Troop C Secondary, Voiance

To:

Line Group/Pool:

LG - 9-1-1

Number of Transfers: 1,623



Agency	Number of Calls	Transferred	Percentage (%)
Acadian Ambulance	453	454	27.97
Fire #3	10	10	0.62
Lafourche Amb Sec.	1	1	0.06
Lafourche Ambulance 911	145	145	8.93
Language Line	6	6	0.37
LPSO	583	592	36.48
LPSO Fire	28	28	1.73
Port Commission - Harbor	2	2	0.12
St Charles 911	9	10	0.62
Terrebonne 911	79	79	4.87
Thibodaux Fire	6	6	0.37
Thibodaux PD	140	140	8.63
Troop C	143	145	8.93
Voiance	5	5	0.31
		1,623	



Call Transfer Volume per Agency

From: 02/01/2018 00:00:00 To: 02/28/2018 23:59:59

PSAP: PowerLocate, Undefined

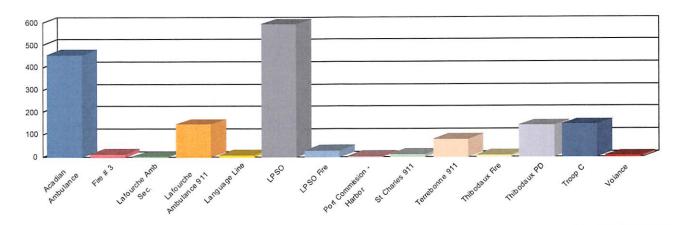
Agency: Acadian Ambulance, Acadian Ambulance Secondary, Fire # 3, Fire # 3 - Sec., Lafourche Amb

Sec., Lafourche Ambulance 911, Language Line, LPSO, LPSO Fire, Port Commission - Harbor, SO Fire, St Charles 911, St James - C, Terrebonne 911, Thibodaux Fire, Thibodaux Fire SEC,

Thibodaux PD, Thibodaux PD SEC, Troop C, Troop C Secondary, Voiance

Line Group/Pool: LG - 9-1-1

Number of Transfers: 1,623



Agency	Number of Calls	Transferred	Percentage (%)
Acadian Ambulance	453	454	27.97
Fire # 3	10	10	0.62
Lafourche Amb Sec.	1	1	0.06
Lafourche Ambulance 911	145	145	8.93
Language Line	6	6	0.37
LPSO	583	592	36.48
LPSO Fire	28	28	1.73
Port Commission - Harbor	2	2	0.12
St Charles 911	9	10	0.62
Terrebonne 911	79	79	4.87
Thibodaux Fire	6	6	0.37
Thibodaux PD	140	140	8.63
Troop C	143	145	8.93
Voiance	5	5	0.31
		1,623	

Call Volume per Day

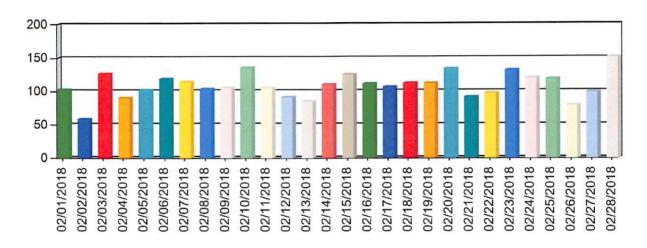


From: PSAP:

02/01/2018 00:00:00 PowerLocate, Undefined

Line Group/Pool: LG - 9-1-1

To: 02/28/2018 23:59:59



Day	Number of Calls	Percentage (%)	Cumulative (%)
02/01/2018	102	3.37	3.37
02/02/2018	58	1.92	5.28
02/03/2018	126	4.16	9.45
02/04/2018	90	2.97	12.42
02/05/2018	101	3.34	15.75
02/06/2018	118	3.90	19.65
02/07/2018	114	3.76	23.41
02/08/2018	103	3.40	26.82
02/09/2018	105	3.47	30.28
02/10/2018	135	4.46	34.74
02/11/2018	105	3.47	38.21
02/12/2018	91	3.01	41.22
02/13/2018	85	2.81	44.02
02/14/2018	110	3.63	47.66
02/15/2018	125	4.13	51.78
02/16/2018	111	3.67	55.45
02/17/2018	106	3.50	58.95
02/18/2018	112	3.70	62.65

Page 1 of 2

Day	Number of Calls	Percentage (%)	Cumulative (%)
02/19/2018	112	3.70	66.35
02/20/2018	133	4.39	70.74
02/21/2018	91	3.01	73.75
02/22/2018	97	3.20	76.95
02/23/2018	131	4.33	81.27
02/24/2018	120	3.96	85.24
02/25/2018	118	3.90	89.13
02/26/2018	79	2.61	91.74
02/27/2018	99	3.27	95.01
02/28/2018	<u>151</u> _	4.99	100.00
	3,028	100.00	

Lafourche Parish Communications District

02/01/2018 00:00:00

PowerLocate, Undefined

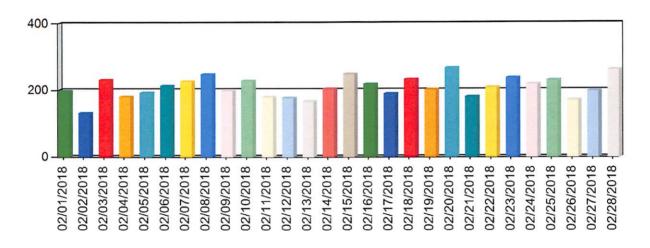
From:

PSAP:

Call Volume per Day

02/28/2018 23:59:59

Number of Calls: 5,809



Day	Number of Calls	Percentage (%)	Cumulative (%)
02/01/2018	196	3.37	3.37
02/02/2018	130	2.24	5.61
02/03/2018	230	3.96	9.57
02/04/2018	180	3.10	12.67
02/05/2018	191	3.29	15.96
02/06/2018	212	3.65	19.61
02/07/2018	226	3.89	23.50
02/08/2018	246	4.23	27.73
02/09/2018	198	3.41	31.14
02/10/2018	227	3.91	35.05
02/11/2018	179	3.08	38.13
02/12/2018	176	3.03	41.16
02/13/2018	166	2.86	44.02
02/14/2018	203	3.49	47.51
02/15/2018	248	4.27	51.78
02/16/2018	217	3.74	55.52
02/17/2018	188	3.24	58.75
02/18/2018	232	3.99	62.75
02/19/2018	201	3.46	66.21

Page 1 of 2

Generated on: 03/01/2018 08:14:06

Day	Number of Calls	Percentage (%)	Cumulative (%)
02/20/2018	265	4.56	70.77
02/21/2018	179	3.08	73.85
02/22/2018	208	3.58	77.43
02/23/2018	236	4.06	81.49
02/24/2018	218	3.75	85.25
02/25/2018	229	3.94	89.19
02/26/2018	170	2.93	92.12
02/27/2018	197	3.39	95.51
02/28/2018	261	4.49	100.00
	5,809	100.00	

Call Volume per Month

From: PSAP:


03/01/2018 00:00:00

PowerLocate, Undefined

To: 03/31/2018 23:59:59

Line Group/Pool:

LG - 9-1-1, LG - Admin, LG - Intercom, LG - POTS, LP - AdminM



Month	Number of Calls	Percentage (%)	Cumulative (%)
2018 - March	5,552	100.00	100.00
	5,552	100.00	

Call Volume per Month


From: PSAP:

03/01/2018 00:00:00 PowerLocate, Undefined

Line Group/Pool:

LG - 9-1-1

To: 03/31/2018 23:59:59



Month	Number of Calls	Percentage (%)	Cumulative (%)
2018 - March	3,088	100.00	100.00
	3,088	100.00	

Call Volume per Month

From: PSAP:

03/01/2018 00:00:00 PowerLocate, Undefined


LG - 9-1-1

Line Group/Pool: Class of Service:

ss of Service: VOIP, WPH1, WPH2, WRLS

To:

03/31/2018 23:59:59




Month	Number of Calls	Percentage (%)	Cumulative (%)
2018 - March	2,647	100.00	100.00
	2,647	100.00	

Call Volume per Month

From: PSAP: 03/01/2018 00:00:00 PowerLocate, Undefined

Line Group/Pool: Class of Service: LG - 9-1-1 VOIP To: 03/31/2018 23:59:59




Month	Number of Calls	Percentage (%)	Cumulative (%)
2018 - March	23	100.00	100.00
	23	100.00	

Call Volume per Month

From: PSAP: 03/01/2018 00:00:00 PowerLocate, Undefined

Line Group/Pool: Class of Service:

LG - 9-1-1 WPH1 To: 03/31/2018 23:59:59



<u>Month</u>	Number of Calls	Percentage (%)	Cumulative (%)
2018 - March	531	100.00	100.00
	531	100.00	

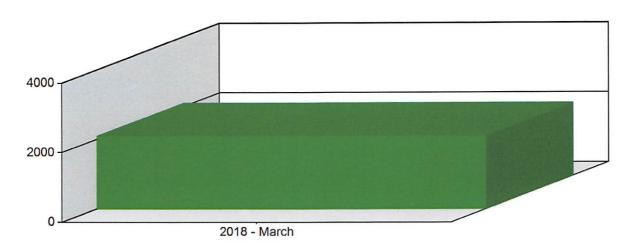
Call Volume per Month

From: PSAP: 03/01/2018 00:00:00

Line Group/Pool: Class of Service: PowerLocate, Undefined LG - 9-1-1

WPH2

To: 03/31/2018 23:59:59



Month	Number of Calls	Percentage (%)	Cumulative (%)
2018 - March	2,093	100.00	100.00
	2,093	100.00	



Call Transfer Volume per Agency

From: 03/01/2018 00:00:00 To: 03/31/2018 23:59:59

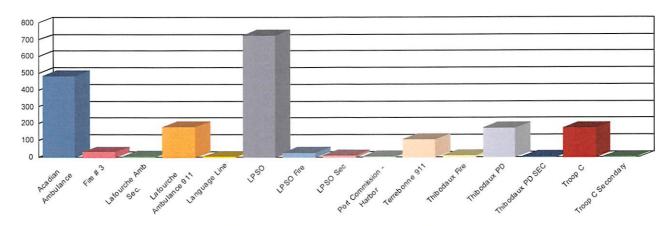
PSAP: PowerLocate, Undefined

Agency: Acadian Ambulance, Fire # 3, Lafourche Amb Sec., Lafourche Ambulance 911, Language Line,

LPSO, LPSO Fire, LPSO Sec, Port Commission - Harbor, SO Fire, St Charles 911, St James - C, Terrebonne 911, Thibodaux Fire, Thibodaux PD, Thibodaux PD SEC, Troop C

Secondary

Number of Transfers: 1,925



Agency	Number of Calls	Transferred	Percentage (%)
Acadian Ambulance	479	482	25.04
Fire # 3	30	30	1.56
Lafourche Amb Sec.	2	2	0.10
Lafourche Ambulance 911	172	178	9.25
Language Line	1	1	0.05
LPSO	722	725	37.66
LPSO Fire	26	26	1.35
LPSO Sec	8	9	0.47
Port Commission - Harbor	3	3	0.16
Terrebonne 911	107	107	5.56
Thibodaux Fire	11	11	0.57
Thibodaux PD	174	174	9.04
Thibodaux PD SEC	2	2	0.10
Troop C	174	174	9.04
Troop C Secondary	1	1	0.05
		1,925	

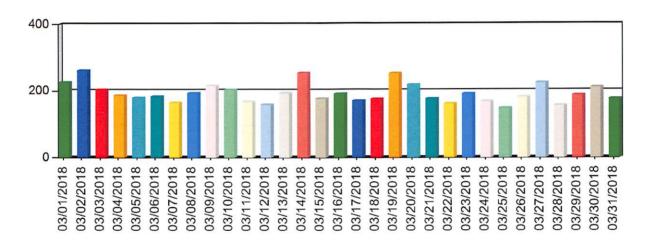
Call Volume per Day



From: 03/01/2018 00:00:00
PSAP: PowerLocate, Undefined

To: 03/31/2018 23:59:59

Number of Calls: 5,933



Day	Number of Calls	Percentage (%)	Cumulative (%)
03/01/2018	225	3.79	3.79
03/02/2018	260	4.38	8.17
03/03/2018	204	3.44	11.61
03/04/2018	186	3.14	14.75
03/05/2018	178	3.00	17.75
03/06/2018	182	3.07	20.82
03/07/2018	164	2.76	23.58
03/08/2018	192	3.24	26.82
03/09/2018	215	3.62	30.44
03/10/2018	202	3.40	33.84
03/11/2018	167	2.81	36.66
03/12/2018	158	2.66	39.32
03/13/2018	193	3.25	42.58
03/14/2018	253	4.26	46.84
03/15/2018	176	2.97	49.81
03/16/2018	190	3.20	53.01
03/17/2018	169	2.85	55.86
03/18/2018	175	2.95	58.81
03/19/2018	252	4.25	63.05

Power MIS® Call Volume per [Period] - [Day]

Page 1 of 2

Generated on: 04/03/2018 10:21:05

Day	Number of Calls	Percentage (%)	Cumulative (%)
03/20/2018	217	3.66	66.71
03/21/2018	175	2.95	69.66
03/22/2018	161	2.71	72.37
03/23/2018	190	3.20	75.58
03/24/2018	168	2.83	78.41
03/25/2018	147	2.48	80.89
03/26/2018	181	3.05	83.94
03/27/2018	224	3.78	87.71
03/28/2018	156	2.63	90.34
03/29/2018	187	3.15	93.49
03/30/2018	211	3.56	97.05
03/31/2018	175	2.95	100.00
	5,933	100.00	